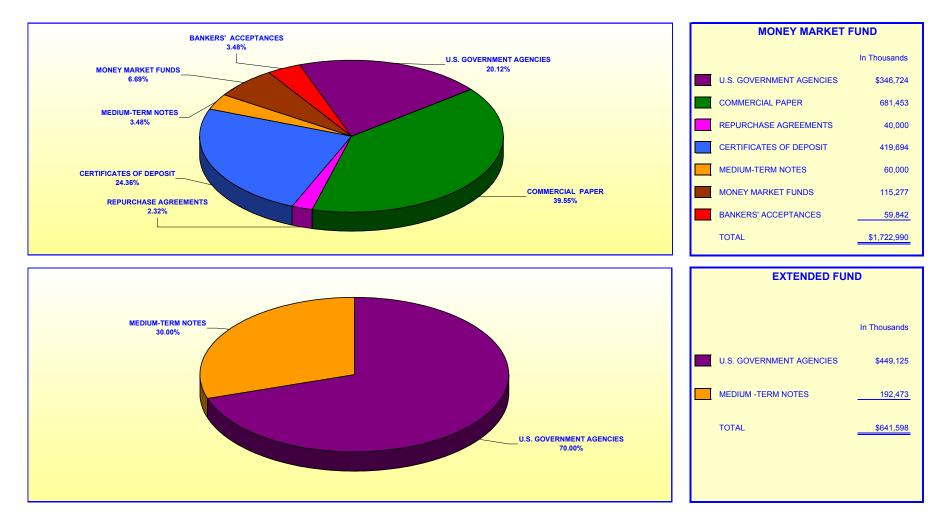
ORANGE COUNTY TREASURER - TAX COLLECTOR ORANGE COUNTY INVESTMENT POOL PORTFOLIO COMPOSITION - BY FUND**

February 28, 2002

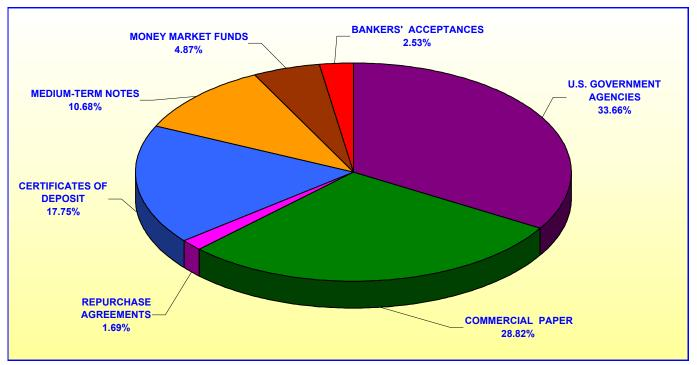


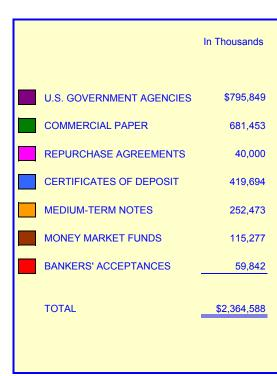
Investment Composition Is In Compliance With The Orange County Treasurer's Investment Policy Statement

** Calculated Based Upon Market Value at 2/28/2002

ORANGE COUNTY TREASURER - TAX COLLECTOR ORANGE COUNTY INVESTMENT POOL PORTFOLIO COMPOSITION - COMBINED **

February 28, 2002





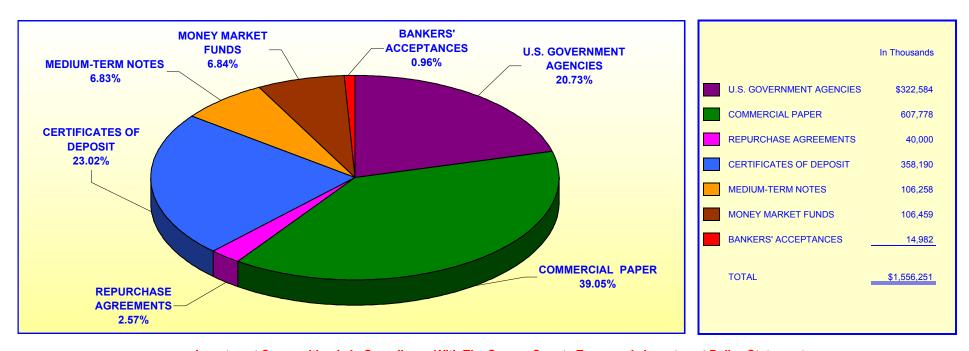
Investment Composition Is In Compliance With The Orange County Treasurer's Investment Policy Statement

** Calculated Based Upon Market Value at 2/28/2002

Agreed to Investment Pool Composition worksheet and footed to 100%

ORANGE COUNTY TREASURER - TAX COLLECTOR ORANGE COUNTY EDUCATIONAL INVESTMENT POOL PORTFOLIO COMPOSITION **

February 28, 2002



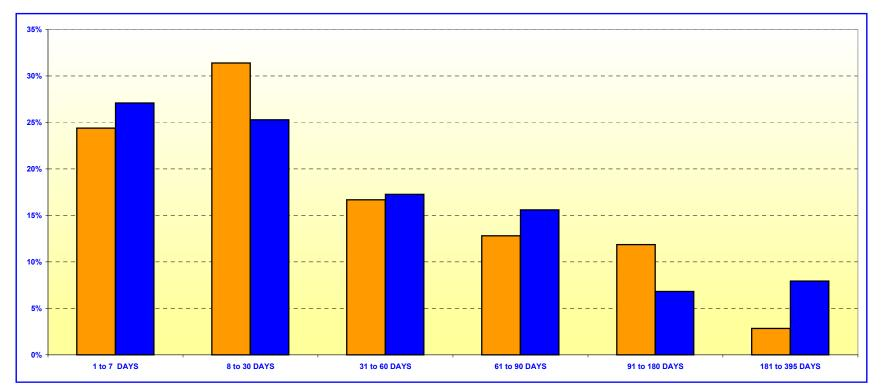
Investment Composition Is In Compliance With The Orange County Treasurer's Investment Policy Statement

** Calculated Based Upon Market Value at 2/28/2002

Agreed to Educational Investment Pool Composition worksheet and footed to 100%

ORANGE COUNTY TREASURER - TAX COLLECTOR ORANGE COUNTY MONEY MARKET FUND AND EDUCATIONAL INVESTMENT POOL MATURITIES DISTRIBUTION AT COST

February 28, 2002



O.C. INVESTMENT POOL MONEY MARKET FUND			
	In Thousands	%	
1 TO 7 DAYS	\$419,367	24.40%	
8 TO 30 DAYS	539,821	31.41%	
31 TO 60 DAYS	286,656	16.68%	
61 TO 90 DAYS	220,055	12.80%	
91 TO 180 DAYS	203,758	11.86%	
181 TO 395 DAYS	48,968	2.85%	
TOTAL	\$1,718,625	100.00%	

O.C. EDUCATIONAL INVESTMENT POOL			
	In Thousands	%	
1 TO 7 DAYS	\$421,195	27.09%	
8 TO 30 DAYS	393,143	25.29%	
31 TO 60 DAYS	268,450	17.27%	
61 TO 90 DAYS	242,360	15.59%	
91 TO 180 DAYS	106,066	6.82%	
181 TO 395 DAYS	123,370	7.94%	
TOTAL	\$1,554,584	100.00%	

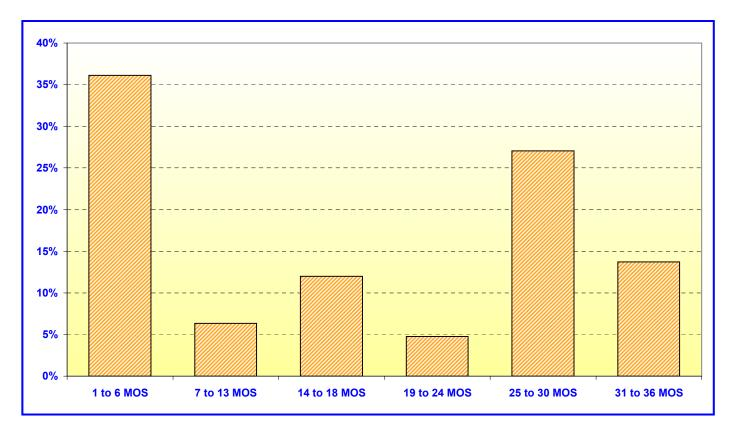
Maturity Limits Are In Compliance With The Orange County Treasurer's Investment Policy Statement

Floating Rate Notes are deemed to have a maturity date equal to their next interest reset date.

At February 28, 2002, Floating Rate Notes comprise 3.49% and 3.86% of the O.C. Money Market Fund and Educational Investment Pool, respectively.

ORANGE COUNTY TREASURER - TAX COLLECTOR ORANGE COUNTY INVESTMENT POOL - EXTENDED FUND MATURITIES DISTRIBUTION AT COST

February 28, 2002



O.C. INVESTMENT POOL EXTENDED FUND			
	In Thousands	%	
1 TO 6 MOS	\$231,666	36.12%	
7 TO 13 MOS	40,742	6.35%	
14 TO 18 MOS	76,915	11.99%	
19 TO 24 MOS	30,559	4.77%	
25 TO 30 MOS	173,444	27.04%	
31 TO 36 MOS	88,062	13.73%	
TOTAL	\$641,388	100.00%	

Maturity Limits Are In Compliance With The Orange County Treasurer's Investment Policy Statement

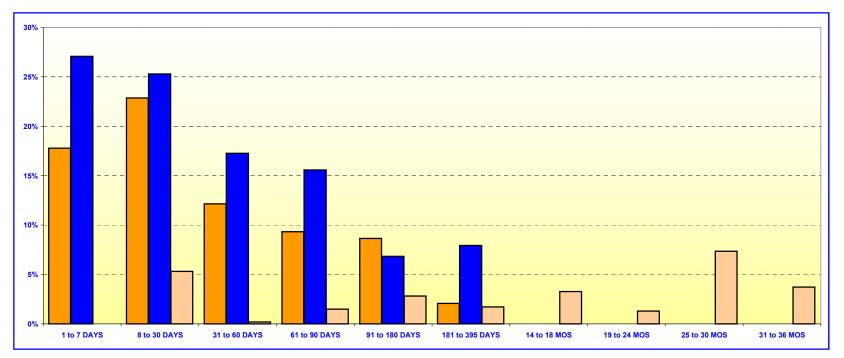
Floating Rate Notes are deemed to have a maturity date equal to their next interest reset date.

At February 28, 2002, Floating Rate Notes comprise 24.95% of the O.C. Extended Fund

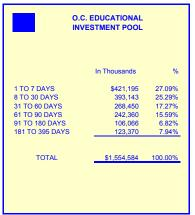
ORANGE COUNTY AND EDUCATIONAL INVESTMENT POOLS

MATURITIES DISTRIBUTION AT COST

February 28, 2002



		In Thousands	9
Money Market Fund	1 TO 7 DAYS	\$419,367	17.77%
Money Market Fund	8 TO 30 DAYS	539,821	22.87%
Money Market Fund	31 TO 60 DAYS	286,656	12.15%
Money Market Fund	61 TO 90 DAYS	220,055	9.32%
Money Market Fund	91 TO 180 DAYS	203,758	8.63%
Money Market Fund	181 TO 395 DAYS	48,968	2.08%
Extended Fund	1 TO 7 DAYS	0	0.00%
Extended Fund	8 TO 30 DAYS	125,000	5.30%
Extended Fund	31 TO 60 DAYS	4,952	0.21%
Extended Fund	61 TO 90 DAYS	35,032	1.48%
Extended Fund	91 TO 180 DAYS	66,681	2.82%
Extended Fund	181 TO 395 DAYS	40,742	1.73%
Extended Fund	14 TO 18 MONTHS	76,915	3.26%
Extended Fund	19 TO 24 MONTHS	30,559	1.30%
Extended Fund	25 TO 30 MONTHS	173,444	7.35%
Extended Fund	31 TO 36 MONTHS	88,062	3.73%

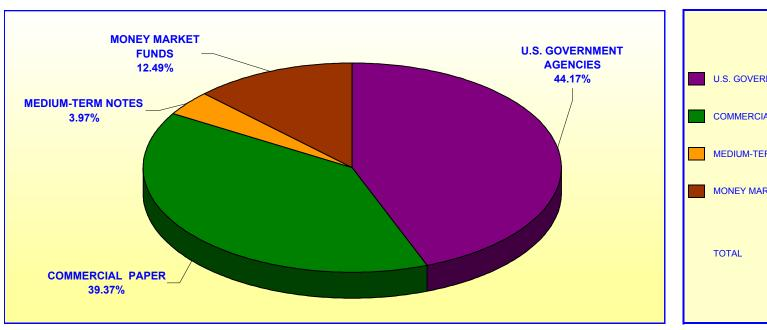



Maturity Limits Are In Compliance With The Orange County Treasurer's Investment Policy Statement

JOHN WAYNE AIRPORT INVESTMENT POOL

PORTFOLIO COMPOSITION **

February 28, 2002





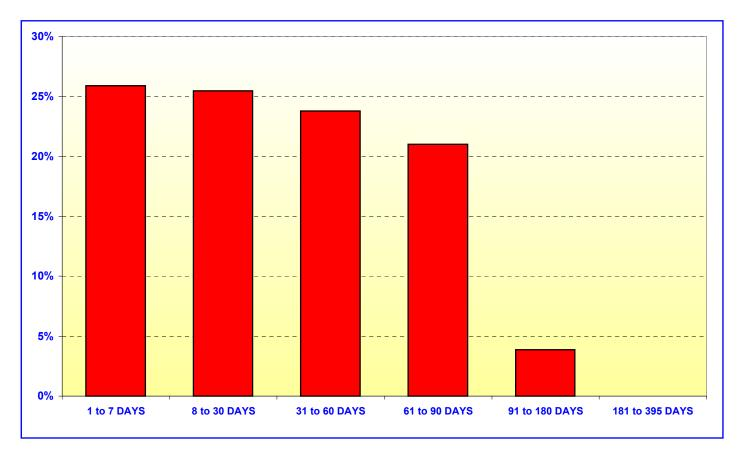
Investment Composition Is In Compliance With The Orange County Treasurer's Investment Policy Statement

** Calculated Based Upon Market Value at 2/28/02

Agreed to John Wayne Airport Investment Pool Composition worksheet and footed to 100%

ORANGE COUNTY TREASURER - TAX COLLECTOR JOHN WAYNE AIRPORT INVESTMENT POOL MATURITIES DISTRIBUTION AT COST

February 28, 2002



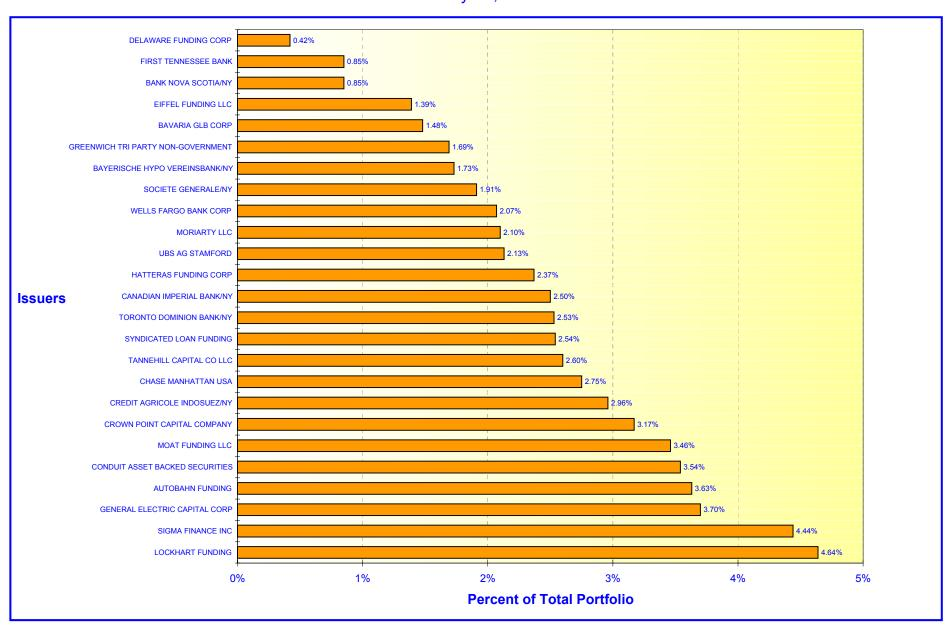
JOHN WAYNE AIRPORT			
	In Thousands	%	
1 TO 7 DAYS	\$9,819	25.89%	
8 TO 30 DAYS	9,663	25.47%	
31 TO 60 DAYS	9,019	23.78%	
61 TO 90 DAYS	7,966	21.00%	
91 TO 180 DAYS	1,465	3.86%	
181 to 395 DAYS	0	0.00%	
TOTAL	\$37,932	100.00%	

Maturity Limits Are In Compliance With The Orange County Treasurer's Investment Policy Statement

Agreed to Maturities Distribution worksheet

ORANGE COUNTY INVESTMENT POOL - ISSUER CONCENTRATION

February 28, 2002



EDUCATIONAL INVESTMENT POOL - ISSUER CONCENTRATION

February 28, 2002

