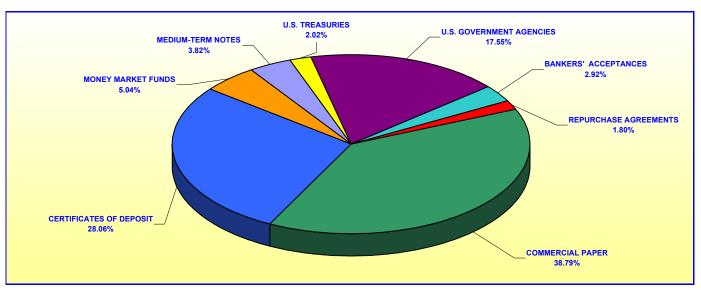
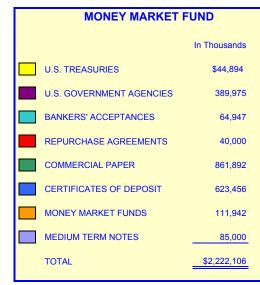
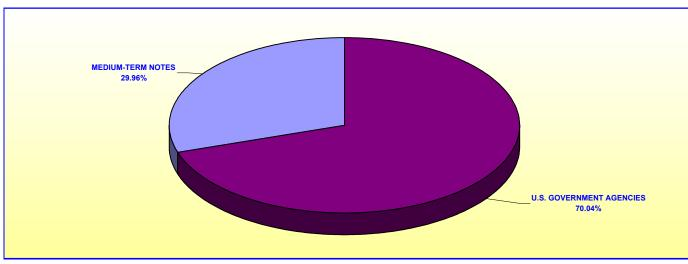
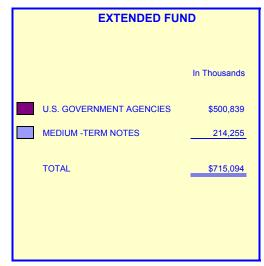
ORANGE COUNTY TREASURER - TAX COLLECTOR ORANGE COUNTY INVESTMENT POOL PORTFOLIO COMPOSITION - BY FUND**

April 30, 2002



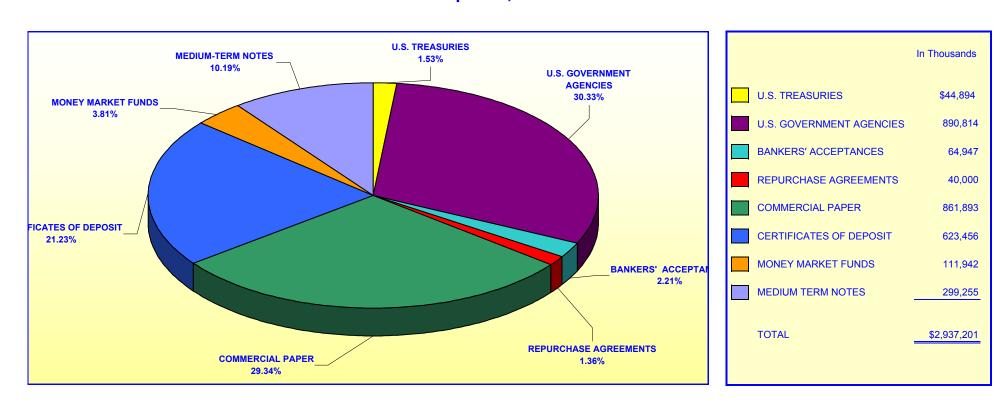






ORANGE COUNTY TREASURER - TAX COLLECTOR ORANGE COUNTY INVESTMENT POOL PORTFOLIO COMPOSITION - COMBINED **

April 30, 2002

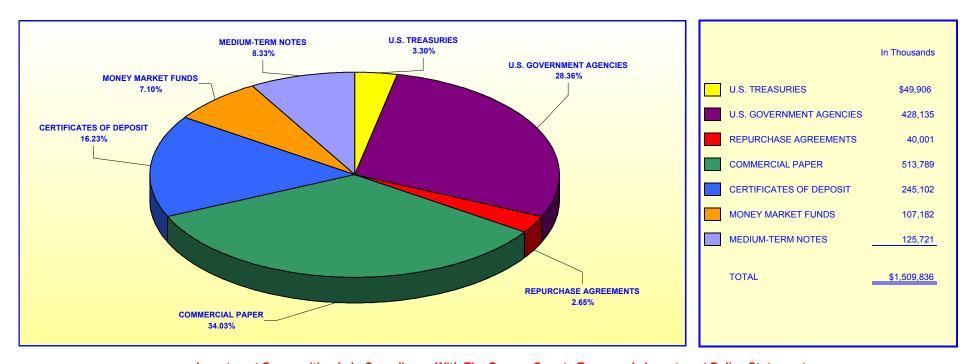


Investment Composition Is In Compliance With The Orange County Treasurer's Investment Policy Statement

** Calculated Based Upon Market Value at 4/30/2002

ORANGE COUNTY TREASURER - TAX COLLECTOR ORANGE COUNTY EDUCATIONAL INVESTMENT POOL PORTFOLIO COMPOSITION **

April 30, 2002

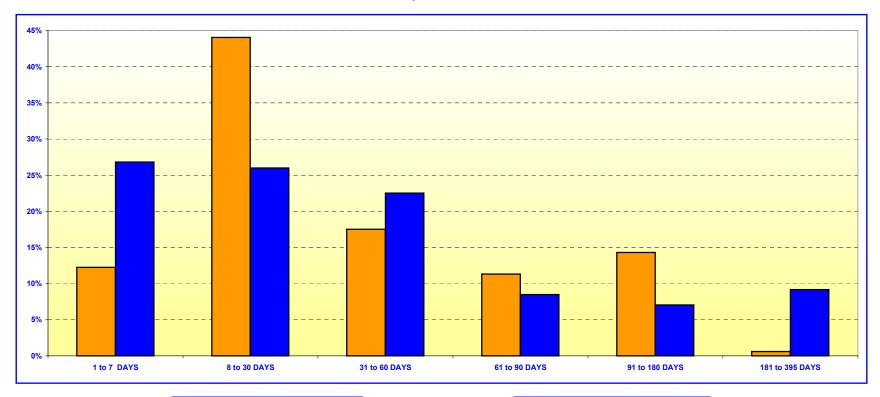


Investment Composition Is In Compliance With The Orange County Treasurer's Investment Policy Statement

^{**} Calculated Based Upon Market Value at 4/30/2002

ORANGE COUNTY TREASURER - TAX COLLECTOR ORANGE COUNTY MONEY MARKET FUND AND EDUCATIONAL INVESTMENT POOL MATURITIES DISTRIBUTION AT COST

April 30, 2002

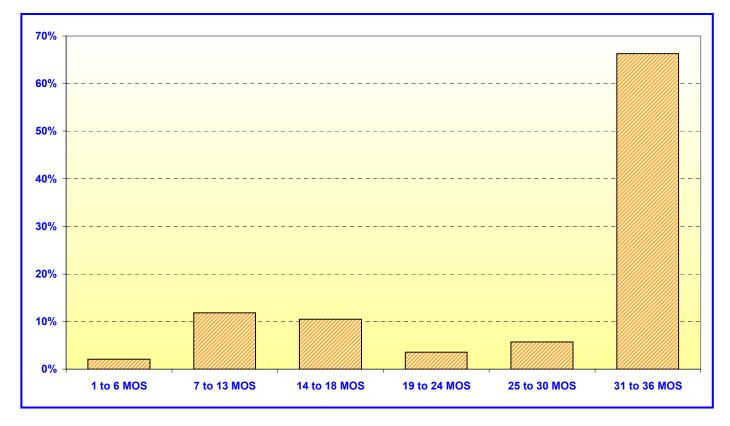


| O.C. INVESTMENT POOL MONEY MARKET FUND | | | |
|---|--------------|---------|--|
| | In Thousands | % | |
| 1 TO 7 DAYS | \$271,518 | 12.24% | |
| 8 TO 30 DAYS | 977,102 | 44.04% | |
| 31 TO 60 DAYS | 388,680 | 17.52% | |
| 61 TO 90 DAYS | 250,910 | 11.31% | |
| 91 TO 180 DAYS | 317,154 | 14.29% | |
| 181 TO 395 DAYS | 13,215 | 0.60% | |
| TOTAL | \$2,218,579 | 100.00% | |

| O.C. EDUCATIONAL INVESTMENT POOL | | | |
|----------------------------------|--------------|---------|--|
| | In Thousands | % | |
| 1 TO 7 DAYS | \$404,471 | 26.81% | |
| 8 TO 30 DAYS | 392,219 | 26.00% | |
| 31 TO 60 DAYS | 339,710 | 22.51% | |
| 61 TO 90 DAYS | 127,753 | 8.47% | |
| 91 TO 180 DAYS | 106,260 | 7.04% | |
| 181 TO 395 DAYS | 138,311 | 9.17% | |
| TOTAL | \$1,508,724 | 100.00% | |

ORANGE COUNTY TREASURER - TAX COLLECTOR ORANGE COUNTY INVESTMENT POOL - EXTENDED FUND MATURITIES DISTRIBUTION AT COST

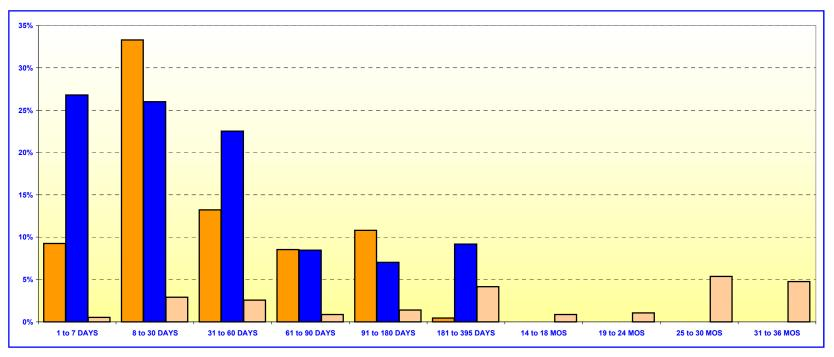
April 30, 2002



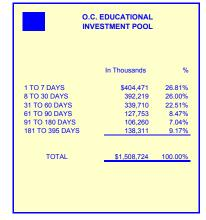
| O.C. INVESTMENT POOL EXTENDED FUND | | | |
|---------------------------------------|--------------|---------|--|
| | In Thousands | % | |
| 1 TO 6 MOS | \$14,996 | 2.09% | |
| 7 TO 13 MOS | 85,032 | 11.86% | |
| 14 TO 18 MOS | 75,000 | 10.46% | |
| 19 TO 24 MOS | 25,750 | 3.59% | |
| 25 TO 30 MOS | 40,931 | 5.71% | |
| 31 TO 36 MOS | 475,425 | 66.29% | |
| TOTAL | \$717,134 | 100.00% | |
| | | | |

ORANGE COUNTY TREASURER - TAX COLLECTOR ORANGE COUNTY AND EDUCATIONAL INVESTMENT POOLS MATURITIES DISTRIBUTION AT COST

April 30, 2002



| | | In Thousands | 9/ |
|-------------------|-----------------|--------------|--------|
| Money Market Fund | 1 TO 7 DAYS | \$271,518 | 9.25% |
| Money Market Fund | 8 TO 30 DAYS | 977,102 | 33.28% |
| Money Market Fund | 31 TO 60 DAYS | 388,680 | 13.24% |
| Money Market Fund | 61 TO 90 DAYS | 250,910 | 8.55% |
| Money Market Fund | 91 TO 180 DAYS | 317,154 | 10.80% |
| Money Market Fund | 181 TO 395 DAYS | 13,215 | 0.45% |
| Extended Fund | 1 TO 7 DAYS | 14,996 | 0.51% |
| Extended Fund | 8 TO 30 DAYS | 85,032 | 2.90% |
| Extended Fund | 31 TO 60 DAYS | 75,000 | 2.56% |
| Extended Fund | 61 TO 90 DAYS | 25,750 | 0.88% |
| Extended Fund | 91 TO 180 DAYS | 40,931 | 1.39% |
| Extended Fund | 181 TO 395 DAYS | 122,151 | 4.16% |
| Extended Fund | 14 TO 18 MONTHS | 25,000 | 0.85% |
| Extended Fund | 19 TO 24 MONTHS | 30,559 | 1.04% |
| Extended Fund | 25 TO 30 MONTHS | 157,385 | 5.36% |
| Extended Fund | 31 TO 36 MONTHS | 140,330 | 4.78% |

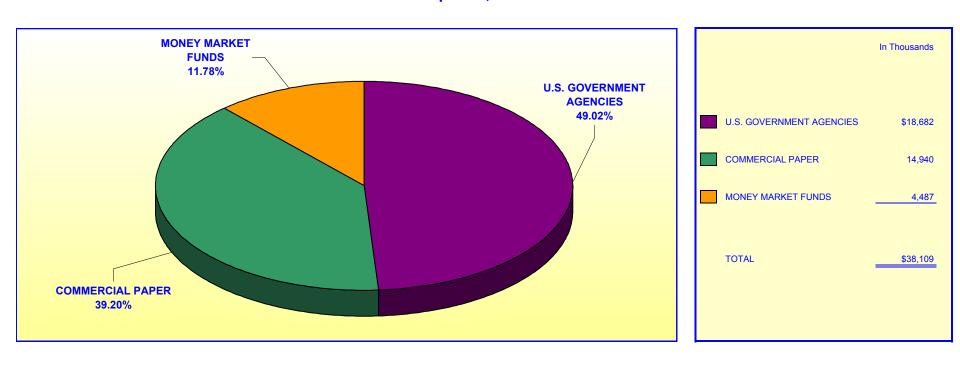


ORANGE COUNTY TREASURER - TAX COLLECTOR

JOHN WAYNE AIRPORT INVESTMENT POOL

PORTFOLIO COMPOSITION **

April 30, 2002

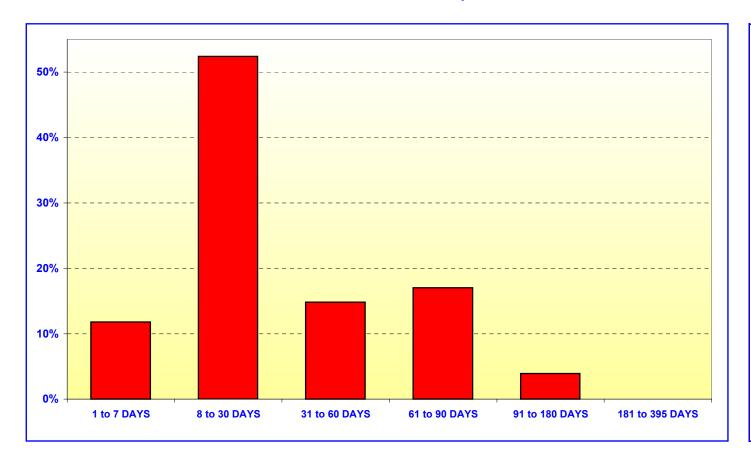


Investment Composition Is In Compliance With The Orange County Treasurer's Investment Policy Statement

** Calculated Based Upon Market Value at 4/30/02

ORANGE COUNTY TREASURER - TAX COLLECTOR JOHN WAYNE AIRPORT INVESTMENT POOL MATURITIES DISTRIBUTION AT COST

April 30, 2002

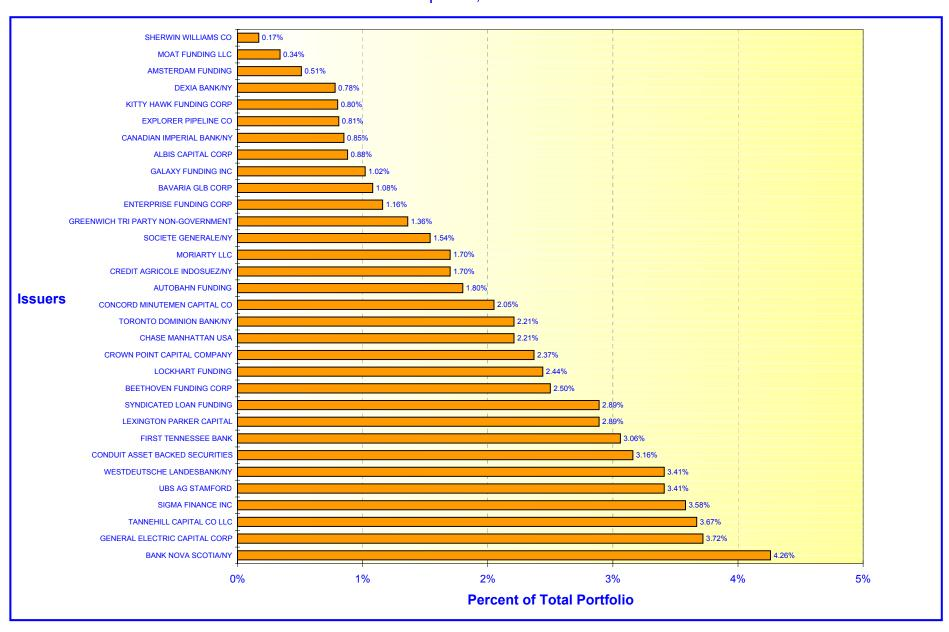


| JOHN WAYNE AIRPORT | | | | |
|--------------------|--------------|---------|--|--|
| | In Thousands | % | | |
| 1 TO 7 DAYS | \$4,487 | 11.79% | | |
| 8 TO 30 DAYS | 19,945 | 52.43% | | |
| 31 TO 60 DAYS | 5,648 | 14.85% | | |
| 61 TO 90 DAYS | 6,472 | 17.01% | | |
| 91 TO 180 DAYS | 1,490 | 3.92% | | |
| 181 to 395 DAYS | 0 | 0.00% | | |
| TOTAL | \$38,042 | 100.00% | | |

ORANGE COUNTY TREASURER - TAX COLLECTOR

ORANGE COUNTY INVESTMENT POOL - ISSUER CONCENTRATION

April 30, 2002



ORANGE COUNTY TREASURER - TAX COLLECTOR

EDUCATIONAL INVESTMENT POOL - ISSUER CONCENTRATION

April 30, 2002

