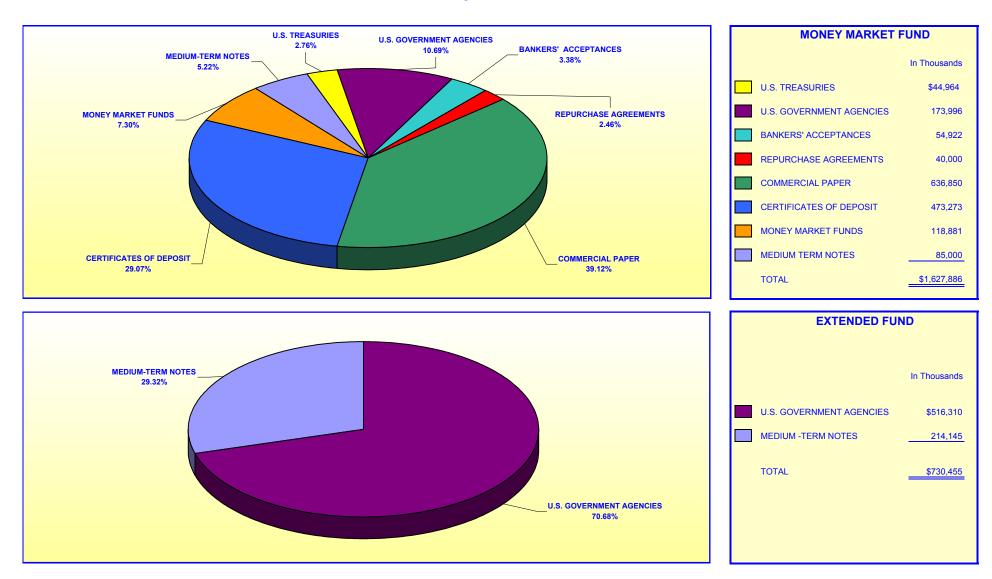
# ORANGE COUNTY TREASURER - TAX COLLECTOR ORANGE COUNTY INVESTMENT POOL PORTFOLIO COMPOSITION - BY FUND\*\*

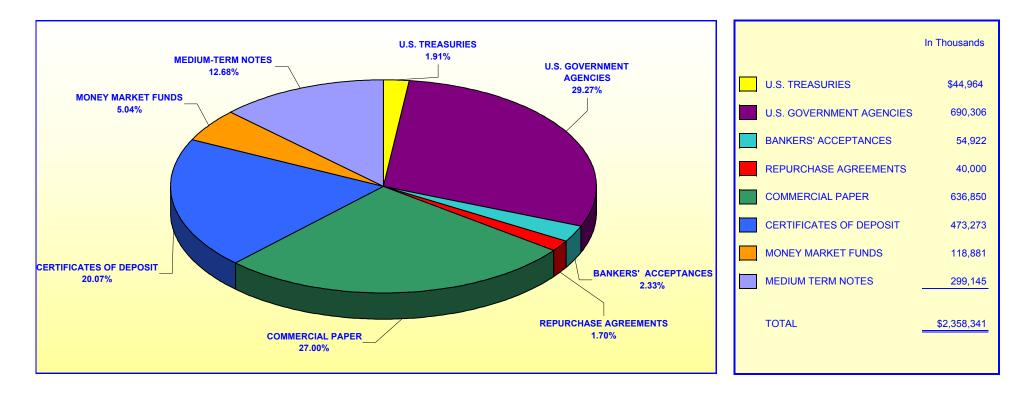
May 31, 2002



Investment Composition Is In Compliance With The Orange County Treasurer's Investment Policy Statement

# ORANGE COUNTY TREASURER - TAX COLLECTOR ORANGE COUNTY INVESTMENT POOL PORTFOLIO COMPOSITION - COMBINED \*\*

#### May 31, 2002

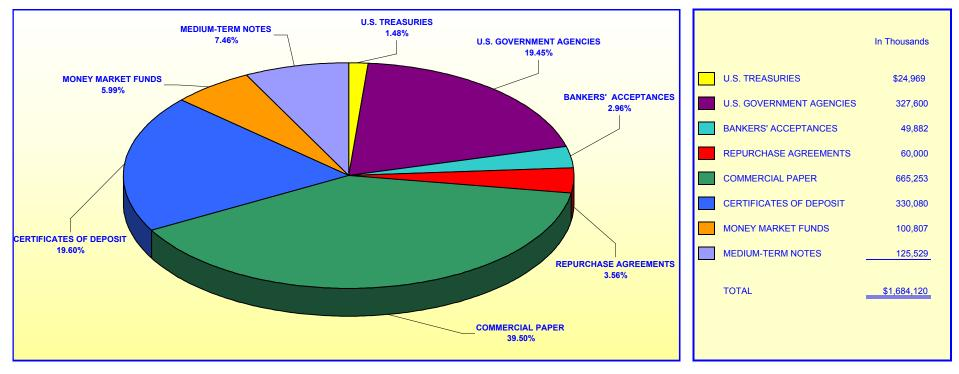


Investment Composition Is In Compliance With The Orange County Treasurer's Investment Policy Statement

\*\* Calculated Based Upon Market Value at 5/31/2002

## ORANGE COUNTY TREASURER - TAX COLLECTOR ORANGE COUNTY EDUCATIONAL INVESTMENT POOL PORTFOLIO COMPOSITION \*\*

May 31, 2002



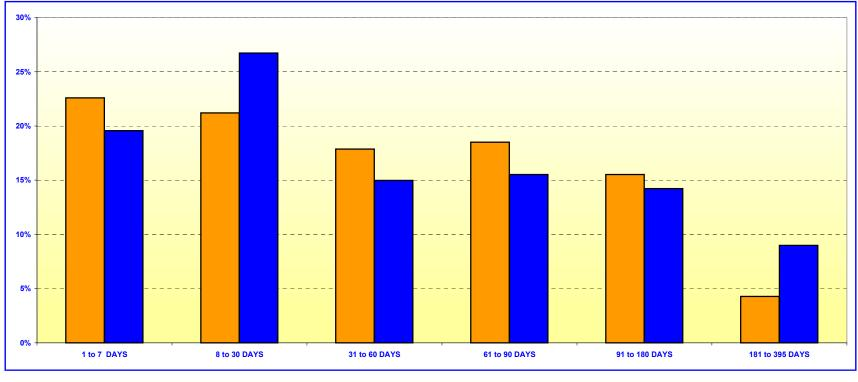
Investment Composition Is In Compliance With The Orange County Treasurer's Investment Policy Statement

\*\* Calculated Based Upon Market Value at 5/31/2002

#### ORANGE COUNTY MONEY MARKET FUND AND EDUCATIONAL INVESTMENT POOL

#### MATURITIES DISTRIBUTION AT COST

May 31, 2002



	NVESTMENT PO			O.C. EDUCATIONA INVESTMENT POO	_
	In Thousands	%		In Thousands	
1 TO 7 DAYS	\$367,085	22.59%	1 TO 7 DAY	YS \$329,561	19.5
8 TO 30 DAYS	344,589	21.21%	8 TO 30 DA	AYS 450,044	26.7
31 TO 60 DAYS	290,390	17.87%	31 TO 60 D	DAYS 252,352	14.9
61 TO 90 DAYS	300,655	18.51%	61 TO 90 D	DAYS 261,462	15.5
91 TO 180 DAYS	252,267	15.53%	91 TO 180	DAYS 239,661	14.2
181 TO 395 DAYS	69,619	4.29%	181 TO 395	5 DAYS 151,418	8.9
TOTAL	\$1,624,605	100.00%	тот	FAL \$1,684,498	100.0

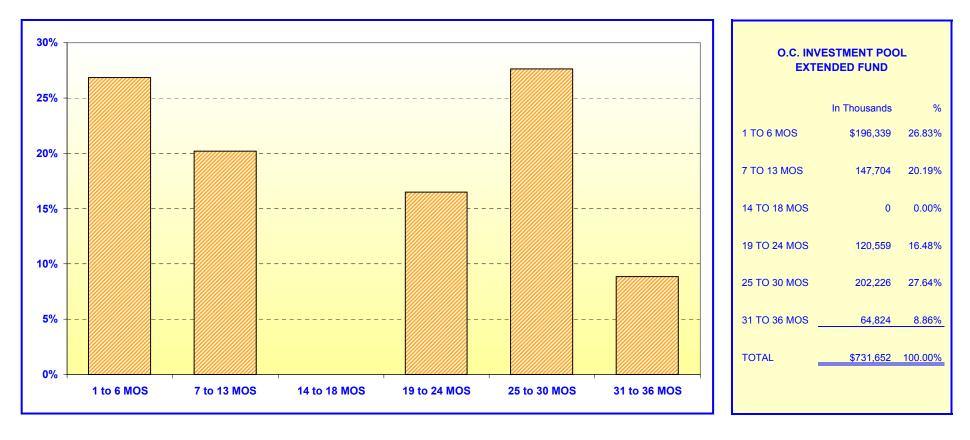
Maturity Limits Are In Compliance With The Orange County Treasurer's Investment Policy Statement

Floating Rate Notes are deemed to have a maturity date equal to their next interest reset date. At May 31, 2002, Floating Rate Notes comprise 5.23% and 3.56% of the O.C. Money Market Fund and Educational Investment Pool, respectively.

## **ORANGE COUNTY INVESTMENT POOL - EXTENDED FUND**

## **MATURITIES DISTRIBUTION AT COST**

#### May 31, 2002

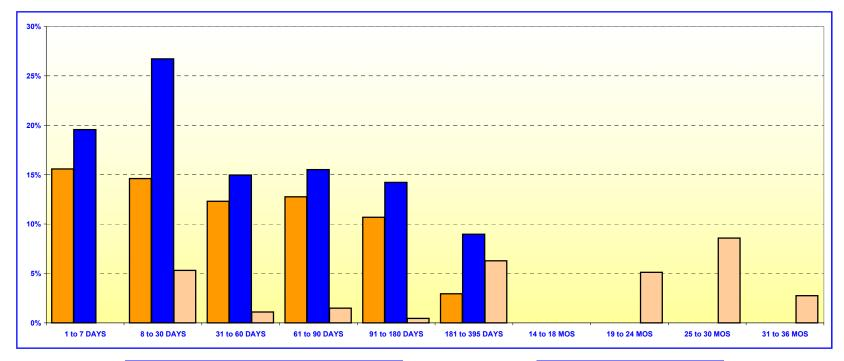


#### Maturity Limits Are In Compliance With The Orange County Treasurer's Investment Policy Statement

Floating Rate Notes are deemed to have a maturity date equal to their next interest reset date. At May 31, 2002, Floating Rate Notes comprise 21.87% of the O.C. Extended Fund

## **ORANGE COUNTY TREASURER - TAX COLLECTOR ORANGE COUNTY AND EDUCATIONAL INVESTMENT POOLS** MATURITIES DISTRIBUTION AT COST

#### May 31, 2002



O.C. INVESTMENT POOL					
			In Thousands	%	
	Money Market Fund	1 TO 7 DAYS	\$367,084	15.58%	
	Money Market Fund	8 TO 30 DAYS	344,589	14.62%	
	Money Market Fund	31 TO 60 DAYS	290,390	12.32%	
	Money Market Fund	61 TO 90 DAYS	300,655	12.76%	
	Money Market Fund	91 TO 180 DAYS	252,267	10.71%	
	Money Market Fund	181 TO 395 DAYS	69,619	2.96%	
	Extended Fund	1 TO 7 DAYS	0	0.00%	
	Extended Fund	8 TO 30 DAYS	125,000	5.30%	
	Extended Fund	31 TO 60 DAYS	25,751	1.09%	
	Extended Fund	61 TO 90 DAYS	35,031	1.49%	
	Extended Fund	91 TO 180 DAYS	10,558	0.45%	
	Extended Fund	181 TO 395 DAYS	147,704	6.27%	
	Extended Fund	14 TO 18 MONTHS	0	0.00%	
	Extended Fund	19 TO 24 MONTHS	120,559	5.12%	
	Extended Fund	25 TO 30 MONTHS	202,226	8.58%	
	Extended Fund	31 TO 36 MONTHS	64,824	2.75%	
		TOTAL	\$2,356,257	100.00%	

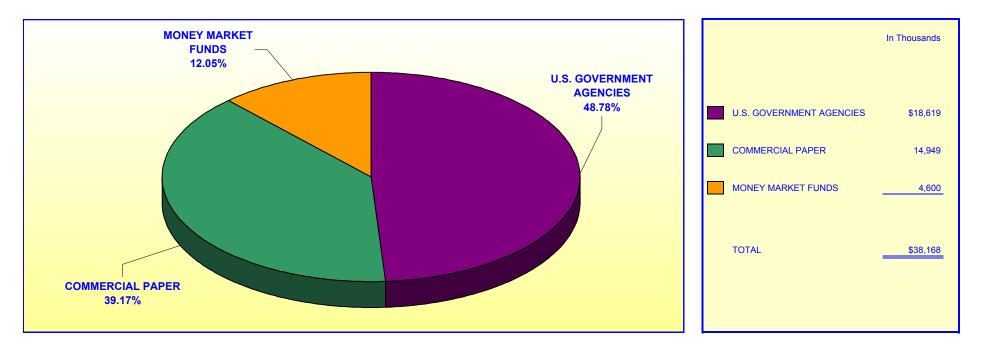
Maturity Limits Are In Compliance With The Orange County Treasurer's Investment Policy Statement

Floating Rate Notes are deemed to have a maturity date equal to their next interest reset date. At May 31, 2002, Floating Rate Notes comprise 10.40% and 3.56% of the O.C. Investment Pool and Educational Investment Pool, respectively.

### JOHN WAYNE AIRPORT INVESTMENT POOL

#### **PORTFOLIO COMPOSITION \*\***

#### May 31, 2002



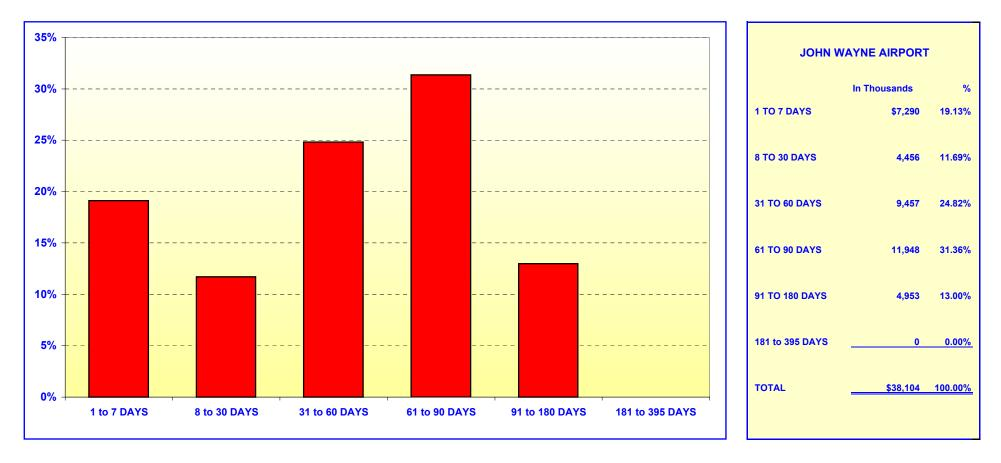
Investment Composition Is In Compliance With The Orange County Treasurer's Investment Policy Statement

\*\* Calculated Based Upon Market Value at 5/31/02

#### JOHN WAYNE AIRPORT INVESTMENT POOL

#### MATURITIES DISTRIBUTION AT COST

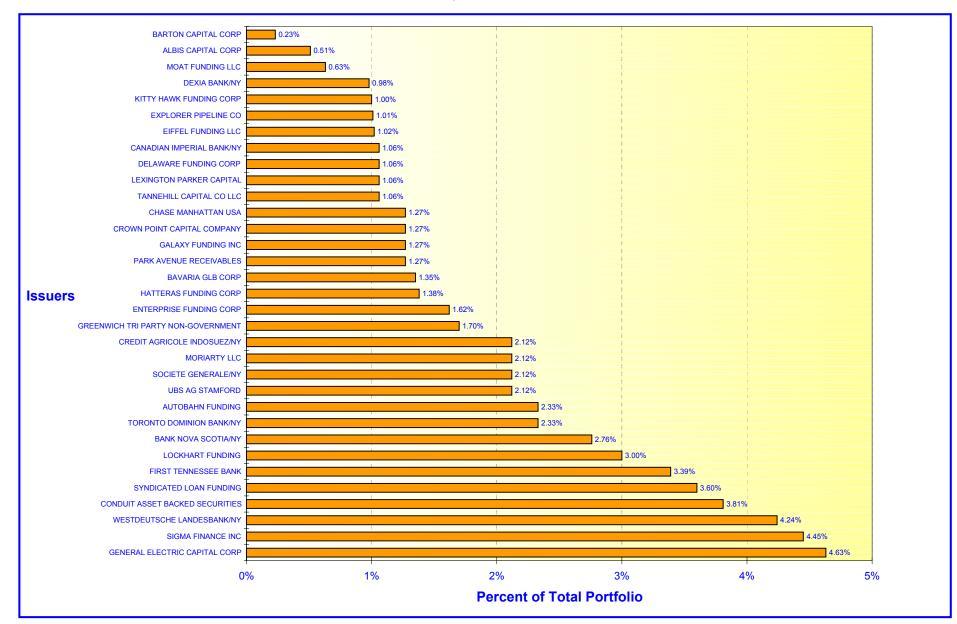
#### May 31, 2002



Maturity Limits Are In Compliance With The Orange County Treasurer's Investment Policy Statement

### **ORANGE COUNTY INVESTMENT POOL - ISSUER CONCENTRATION**

May 31, 2002



### EDUCATIONAL INVESTMENT POOL - ISSUER CONCENTRATION

May 31, 2002

