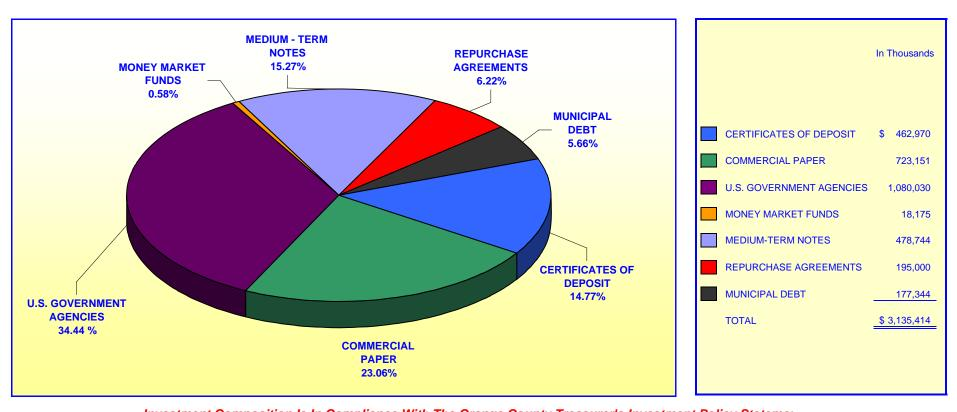
ORANGE COUNTY TREASURER - TAX COLLECTOR ORANGE COUNTY INVESTMENT POOL PORTFOLIO COMPOSITION - COMBINED **

February 28, 2007

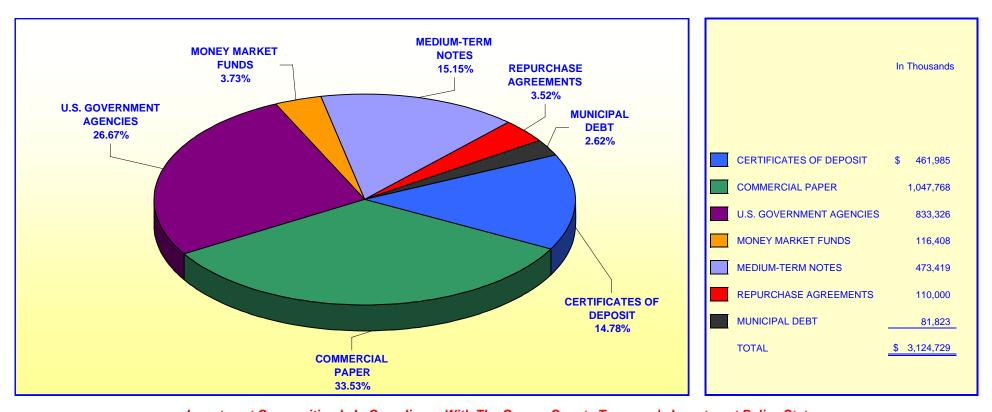


Investment Composition Is In Compliance With The Orange County Treasurer's Investment Policy Statemer

^{**} Calculated Using Market Value at 02/28/2007

ORANGE COUNTY TREASURER - TAX COLLECTOR ORANGE COUNTY EDUCATIONAL INVESTMENT POOL PORTFOLIO COMPOSITION - COMBINED **

February 28, 2007

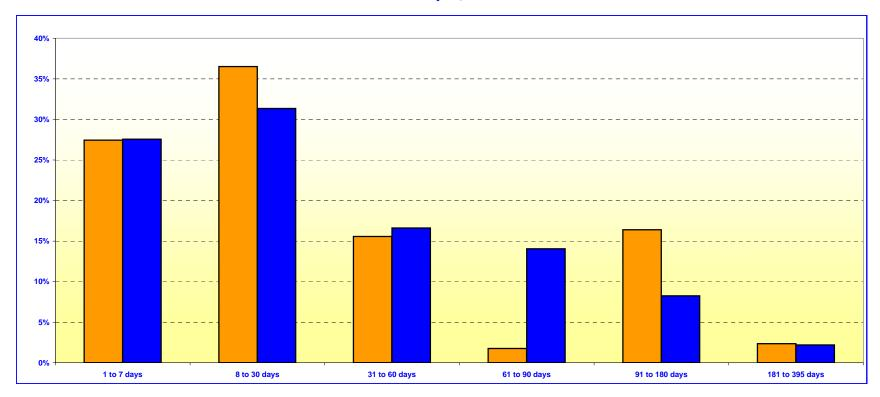


Investment Composition Is In Compliance With The Orange County Treasurer's Investment Policy Statemer

** Calculated Using Market Value at 02/28/2007

ORANGE COUNTY TREASURER - TAX COLLECTOR ORANGE COUNTY MONEY MARKET FUND AND EDUCATIONAL MONEY MARKET FUND MATURITIES DISTRIBUTION

February 28, 2007



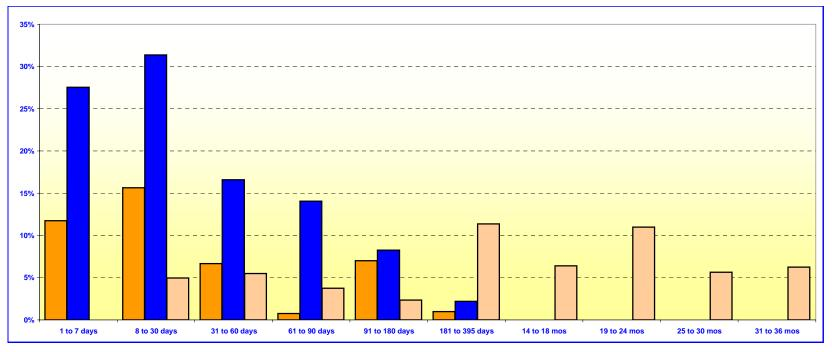
O.C. INVESTMENT POOL MONEY MARKET FUND						
	In T	housands	%			
1 TO 7 DAYS	\$	469,024	27.44%			
8 TO 30 DAYS		624,083	36.51%			
31 TO 60 DAYS		266,129	15.57%			
61 TO 90 DAYS		30,000	1.76%			
91 TO 180 DAYS		280,000	16.38%			
181 TO 395 DAYS		40,000	2.34%			
TOTAL	\$	1,709,236	100.00%			

O.C. EDUCATIONAL MONEY MARKET FUND					
	In T	housands	%		
1 TO 7 DAYS	\$	627,336	27.55%		
8 TO 30 DAYS		713,885	31.35%		
31 TO 60 DAYS		378,062	16.60%		
61 TO 90 DAYS		320,000	14.05%		
91 TO 180 DAYS		187,900	8.25%		
181 TO 395 DAYS		50,000	2.20%		
TOTAL	\$	2,277,183	100.00%		

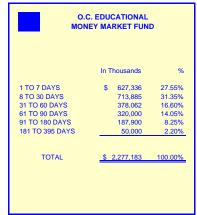
Maturity Limits Are In Compliance With The Orange County Treasurer's Investment Policy Statement

ORANGE COUNTY TREASURER - TAX COLLECTOR ORANGE COUNTY AND EDUCATIONAL INVESTMENT POOLS MATURITIES DISTRIBUTION

February 28, 2007



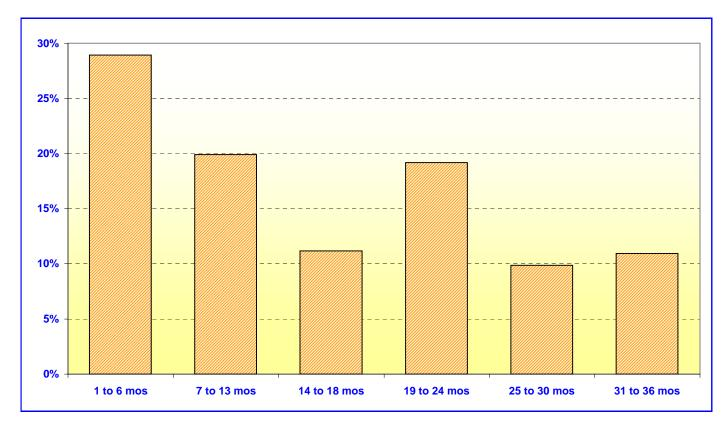
		In The	ousands	9/
Money Market Fund	1 TO 7 DAYS	\$	469,024	11.75%
Money Market Fund	8 TO 30 DAYS		624,083	15.63%
Money Market Fund	31 TO 60 DAYS		266,129	6.67%
Money Market Fund	61 TO 90 DAYS		30,000	0.75%
Money Market Fund	91 TO 180 DAYS		280,000	7.01%
Money Market Fund	181 TO 395 DAYS		40,000	1.00%
Extended Fund	1 TO 7 DAYS		0	0.00%
Extended Fund	8 TO 30 DAYS		197,465	4.95%
Extended Fund	31 TO 60 DAYS		220,000	5.51%
Extended Fund	61 TO 90 DAYS		150,000	3.76%
Extended Fund	91 TO 180 DAYS		93,020	2.33%
Extended Fund	181 TO 395 DAYS		454,250	11.38%
Extended Fund	14 TO 18 MONTHS		255,092	6.39%
Extended Fund	19 TO 24 MONTHS		438,095	10.97%
Extended Fund	25 TO 30 MONTHS		225,000	5.64%
Extended Fund	31 TO 36 MONTHS		250,000	6.26%



Maturity Limits Are In Compliance With The Orange County Treasurer's Investment Policy Statement

ORANGE COUNTY TREASURER - TAX COLLECTOR ORANGE COUNTY INVESTMENT POOL - EXTENDED FUND MATURITIES DISTRIBUTION

February 28, 2007

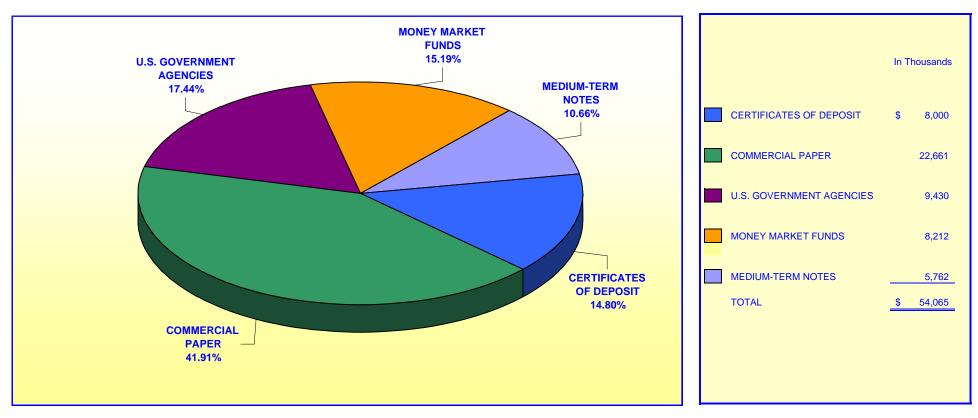


O.C. INVESTMENT POOL EXTENDED FUND					
	h	n Thousands	%		
1 TO 6 MOS	\$	660,485	28.93%		
7 TO 13 MOS		454,250	19.90%		
14 TO 18 MOS		255,092	11.17%		
19 TO 24 MOS		438,095	19.19%		
25 TO 30 MOS		225,000	9.86%		
31 TO 36 MOS		250,000	10.95%		
TOTAL	\$	2,282,922	100.00%		

Maturity Limits Are In Compliance With The Orange County Treasurer's Investment Policy Statement

ORANGE COUNTY TREASURER - TAX COLLECTOR JOHN WAYNE AIRPORT INVESTMENT POOL PORTFOLIO COMPOSITION **

February 28, 2007

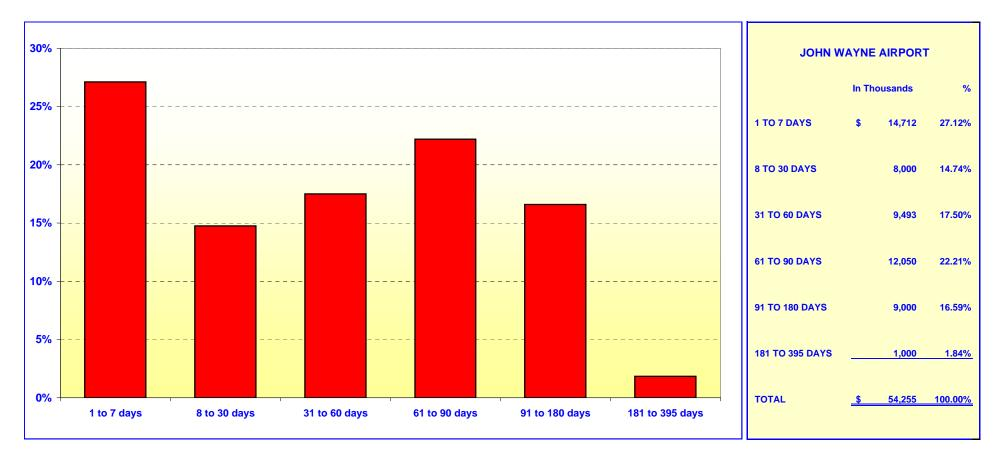


Investment Composition Is In Compliance With The Orange County Treasurer's Investment Policy Statement

** Calculated Using Market Value at 02/28/07

ORANGE COUNTY TREASURER - TAX COLLECTOR JOHN WAYNE AIRPORT INVESTMENT POOL MATURITIES DISTRIBUTION

February 28, 2007



Maturity Limits Are In Compliance With The Orange County Treasurer's Investment Policy Statement

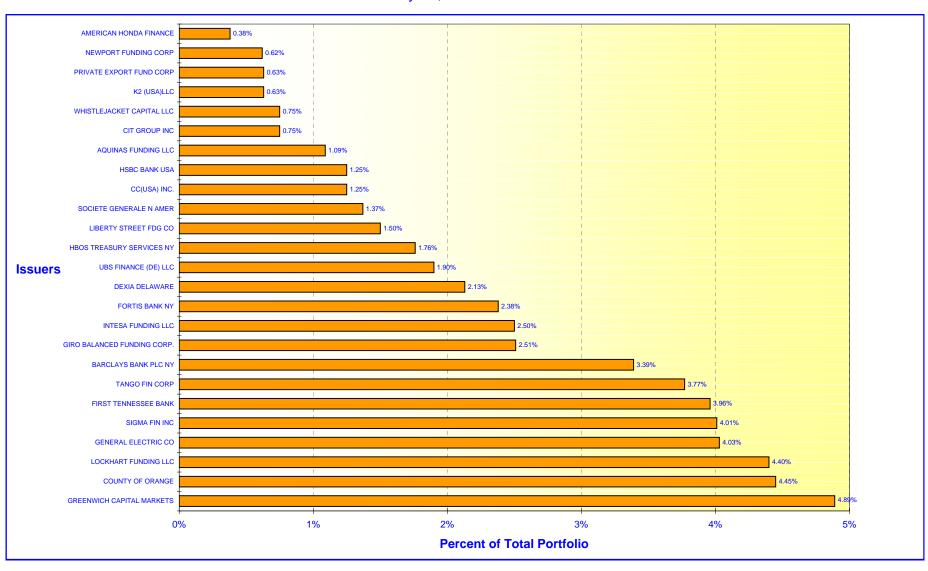
Floating Rate Notes are deemed to have a maturity date equal to their next interest reset date.

At February 28, 2007, Floating Rate Notes comprise 2.76% John Wayne Airport

ORANGE COUNTY TREASURER - TAX COLLECTOR

ORANGE COUNTY INVESTMENT POOL - ISSUER CONCENTRATION

February 28, 2007



ORANGE COUNTY TREASURER - TAX COLLECTOR

EDUCATIONAL INVESTMENT POOL - ISSUER CONCENTRATION

February 28, 2007

