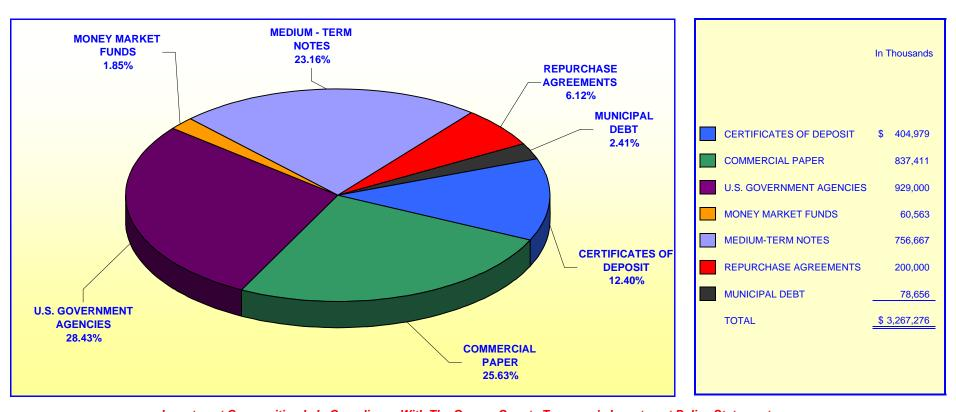
## ORANGE COUNTY TREASURER - TAX COLLECTOR ORANGE COUNTY INVESTMENT POOL PORTFOLIO COMPOSITION - COMBINED \*\*

**November 30, 2007** 

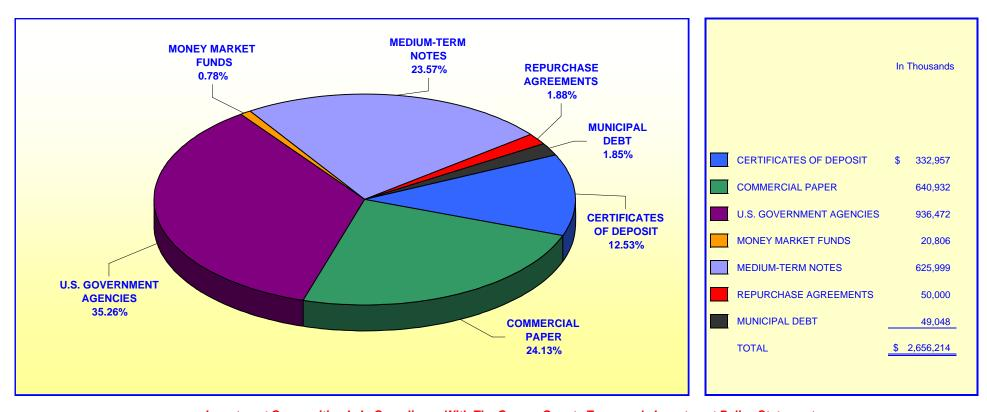


Investment Composition Is In Compliance With The Orange County Treasurer's Investment Policy Statement

\*\* Calculated Using Market Value at 11/30/2007

## ORANGE COUNTY TREASURER - TAX COLLECTOR ORANGE COUNTY EDUCATIONAL INVESTMENT POOL PORTFOLIO COMPOSITION - COMBINED \*\*

**November 30, 2007** 

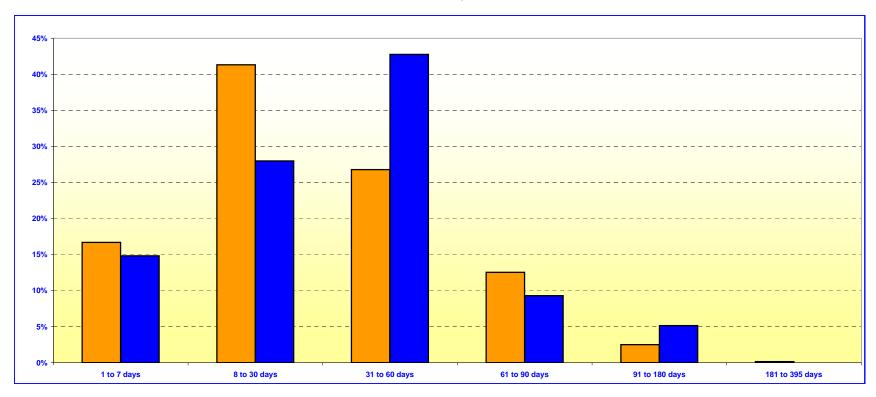


Investment Composition Is In Compliance With The Orange County Treasurer's Investment Policy Statement

\*\* Calculated Using Market Value at 11/30/2007

### ORANGE COUNTY TREASURER - TAX COLLECTOR ORANGE COUNTY MONEY MARKET FUND AND EDUCATIONAL MONEY MARKET FUND MATURITIES DISTRIBUTION

November 30, 2007



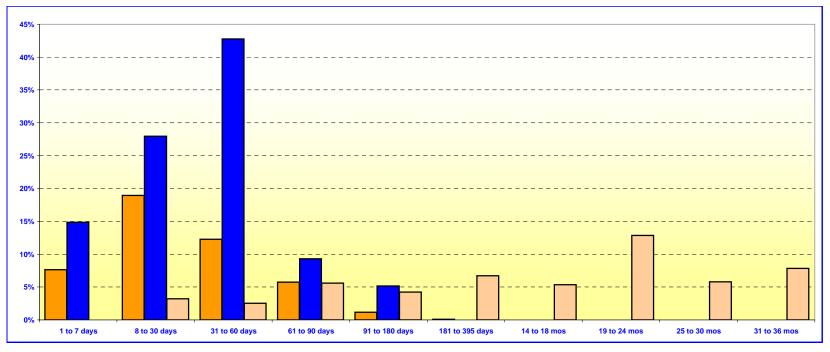
O.C. INVESTMENT POOL MONEY MARKET FUND						
	In T	housands	%			
1 TO 7 DAYS	\$	331,463	16.68%			
8 TO 30 DAYS		821,000	41.32%			
31 TO 60 DAYS		532,347	26.79%			
61 TO 90 DAYS		248,945	12.53%			
91 TO 180 DAYS		50,000	2.52%			
181 TO 395 DAYS		3,250	0.16%			
TOTAL	\$	1,987,005	100.00%			

O.C. EDUCATIONAL MONEY MARKET FUND					
	In T	housands	%		
1 TO 7 DAYS	\$	239,416	14.83%		
8 TO 30 DAYS		451,600	27.98%		
31 TO 60 DAYS		690,224	42.76%		
61 TO 90 DAYS		150,000	9.29%		
91 TO 180 DAYS		83,000	5.14%		
181 TO 395 DAYS		-	0.00%		
TOTAL	\$	1,614,240	100.00%		

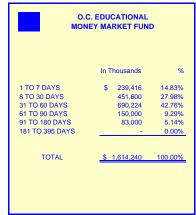
Maturity Limits Are In Compliance With The Orange County Treasurer's Investment Policy Statement

### ORANGE COUNTY TREASURER - TAX COLLECTOR ORANGE COUNTY AND EDUCATIONAL INVESTMENT POOLS MATURITIES DISTRIBUTION

November 30, 2007



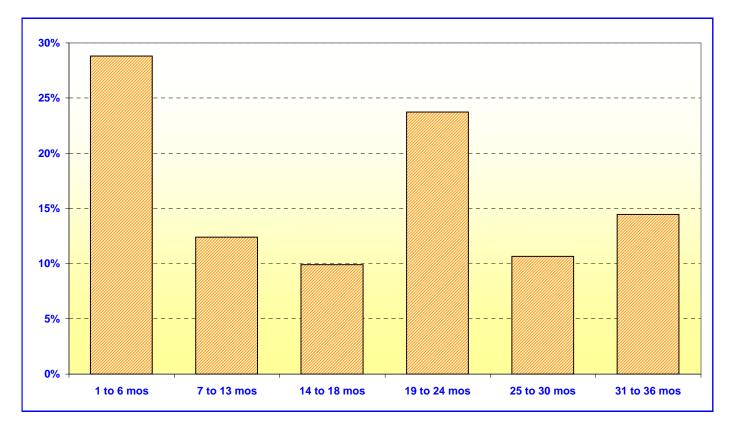
		In Thousands	%
Money Market Fund	1 TO 7 DAYS	\$ 331,463	7.66%
Money Market Fund	8 TO 30 DAYS	821,000	18.96%
Money Market Fund	31 TO 60 DAYS	532,347	12.30%
Money Market Fund	61 TO 90 DAYS	248,945	5.75%
Money Market Fund	91 TO 180 DAYS	50,000	1.15%
Money Market Fund	181 TO 395 DAYS	3,250	0.08%
Extended Fund	1 TO 7 DAYS		0.00%
Extended Fund	8 TO 30 DAYS	139,450	3.22%
Extended Fund	31 TO 60 DAYS	110,000	2.54%
Extended Fund	61 TO 90 DAYS	242,280	5.60%
Extended Fund	91 TO 180 DAYS	183,020	4.23%
Extended Fund	181 TO 395 DAYS	290,412	6.71%
Extended Fund	14 TO 18 MONTHS	232,250	5.36%
Extended Fund	19 TO 24 MONTHS	555,980	12.84%
Extended Fund	25 TO 30 MONTHS	250,000	5.77%
Extended Fund	31 TO 36 MONTHS	338,855	7.83%



Maturity Limits Are In Compliance With The Orange County Treasurer's Investment Policy Statement

## ORANGE COUNTY TREASURER - TAX COLLECTOR ORANGE COUNTY INVESTMENT POOL - EXTENDED FUND MATURITIES DISTRIBUTION

**November 30, 2007** 

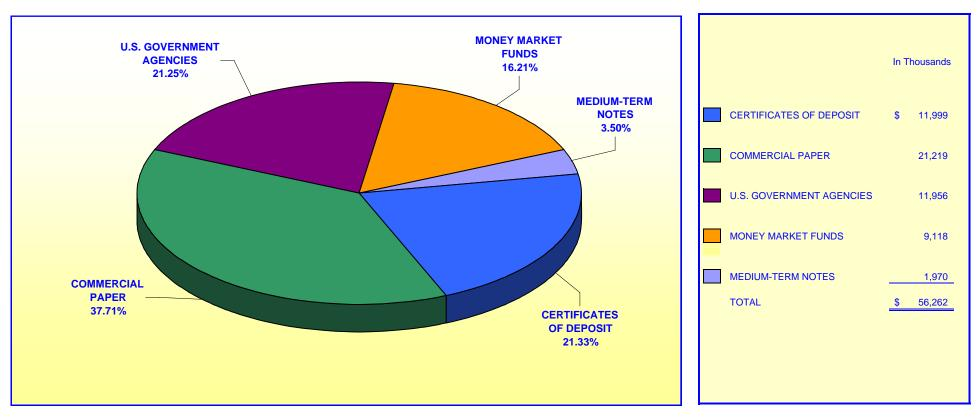


O.C. INVESTMENT POOL EXTENDED FUND						
	Ir	n Thousands	%			
1 TO 6 MOS	\$	674,750	28.81%			
7 TO 13 MOS		290,412	12.40%			
14 TO 18 MOS		232,250	9.91%			
19 TO 24 MOS		555,980	23.74%			
25 TO 30 MOS		250,000	10.67%			
31 TO 36 MOS		338,855	14.47%			
TOTAL	\$	2,342,247	100.00%			

Maturity Limits Are In Compliance With The Orange County Treasurer's Investment Policy Statement

# ORANGE COUNTY TREASURER - TAX COLLECTOR JOHN WAYNE AIRPORT INVESTMENT POOL PORTFOLIO COMPOSITION \*\*

**November 30, 2007** 

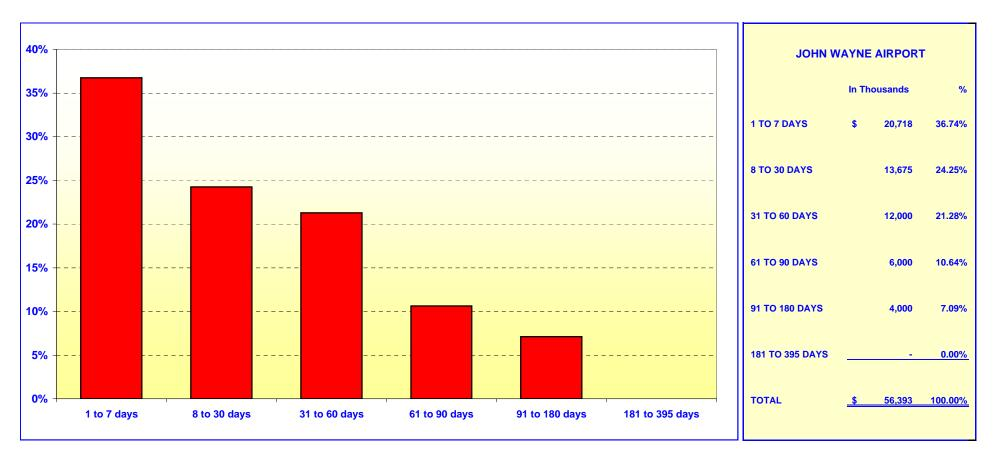


Investment Composition Is In Compliance With The Orange County Treasurer's Investment Policy Statement

\*\* Calculated Using Market Value at 11/30/07

## ORANGE COUNTY TREASURER - TAX COLLECTOR JOHN WAYNE AIRPORT INVESTMENT POOL MATURITIES DISTRIBUTION

**November 30, 2007** 



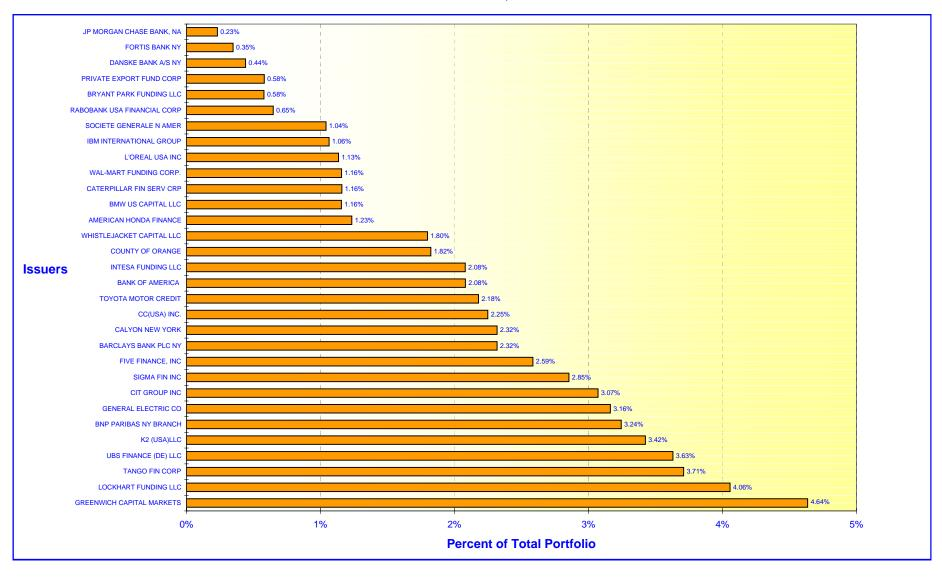
Maturity Limits Are In Compliance With The Orange County Treasurer's Investment Policy Statement

Floating Rate Notes are deemed to have a maturity date equal to their next interest reset date. At November 30, 2007, Floating Rate Notes comprise 3.55% John Wayne Airport

### **ORANGE COUNTY TREASURER - TAX COLLECTOR**

### ORANGE COUNTY INVESTMENT POOL - ISSUER CONCENTRATION

November 30, 2007



### **ORANGE COUNTY TREASURER - TAX COLLECTOR**

### **EDUCATIONAL INVESTMENT POOL - ISSUER CONCENTRATION**

November 30, 2007

