ORANGE COUNTY TREASURER - TAX COLLECTOR ORANGE COUNTY INVESTMENT POOL

PORTFOLIO COMPOSITION - COMBINED **

January 31, 2005

In Thousands

\$53,534

615.594

697,509

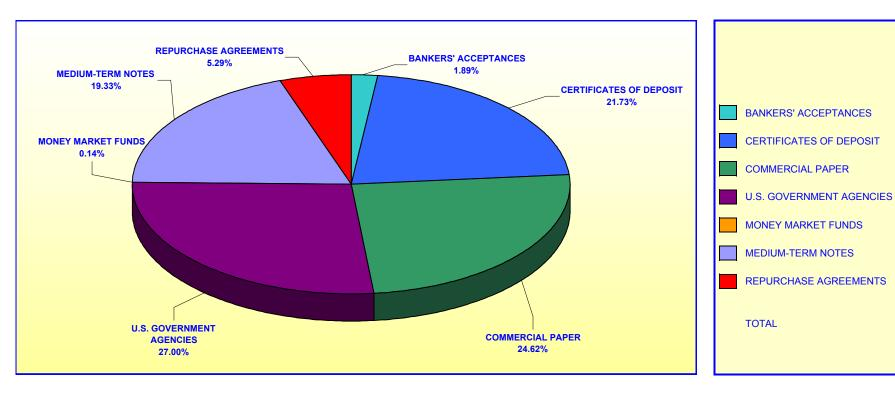
764,959

4.011

547,539

150,000

\$2,833,146

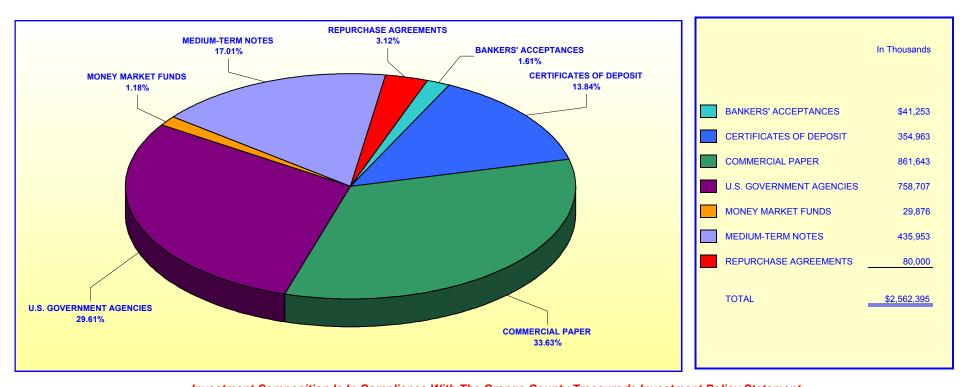


Investment Composition Is In Compliance With The Orange County Treasurer's Investment Policy Statement

** Calculated Based Upon Market Value at 01/31/2005

ORANGE COUNTY TREASURER - TAX COLLECTOR ORANGE COUNTY EDUCATIONAL INVESTMENT POOL PORTFOLIO COMPOSITION - COMBINED **

January 31, 2005

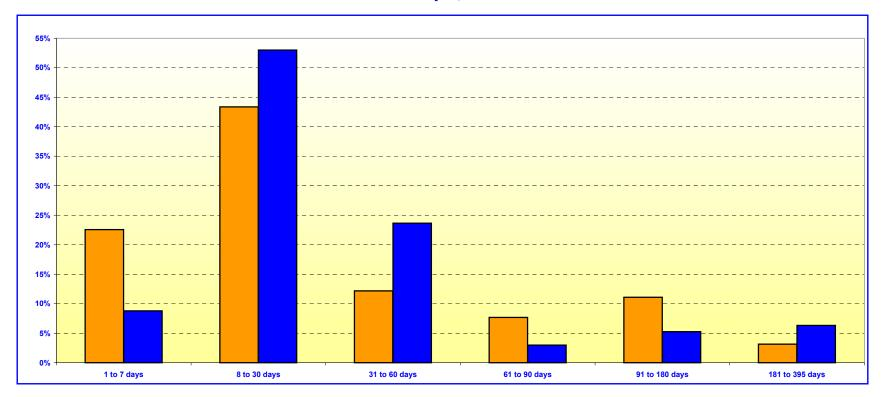


Investment Composition Is In Compliance With The Orange County Treasurer's Investment Policy Statement

** Calculated Based Upon Market Value at 01/31/2005

ORANGE COUNTY TREASURER - TAX COLLECTOR ORANGE COUNTY MONEY MARKET FUND AND EDUCATIONAL MONEY MARKET FUND MATURITIES DISTRIBUTION

January 31, 2005

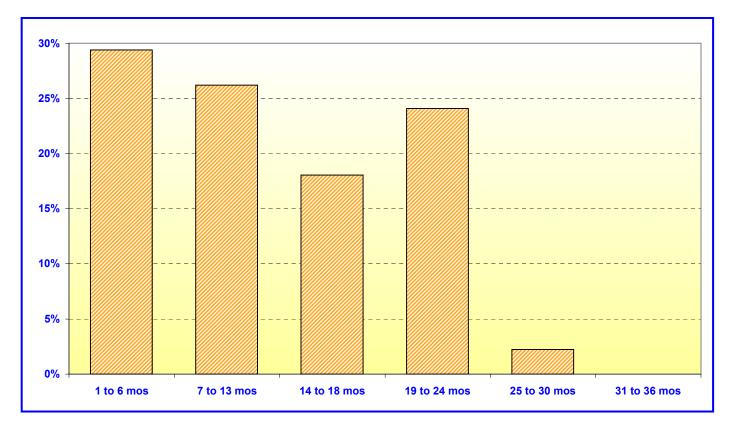


O.C. INVESTMENT POOL MONEY MARKET FUND				
	In Thousands	%		
1 TO 7 DAYS	\$468,696	22.56%		
8 TO 30 DAYS	900,835	43.36%		
31 TO 60 DAYS	253,000	12.18%		
61 TO 90 DAYS	159,250	7.66%		
91 TO 180 DAYS	230,410	11.09%		
181 TO 395 DAYS	65,542	3.15%		
TOTAL	\$2,077,733	100.00%		

O.C. EDUCATIONAL MONEY MARKET FUND		
	In Thousands	%
1 TO 7 DAYS	\$186,369	8.80%
8 TO 30 DAYS	1,122,725	52.99%
31 TO 60 DAYS	501,100	23.65%
61 TO 90 DAYS	63,175	2.98%
91 TO 180 DAYS	111,500	5.27%
181 TO 395 DAYS	133,700	6.31%
TOTAL	\$2,118,569	100.00%

ORANGE COUNTY TREASURER - TAX COLLECTOR ORANGE COUNTY INVESTMENT POOL - EXTENDED FUND MATURITIES DISTRIBUTION

January 31, 2005



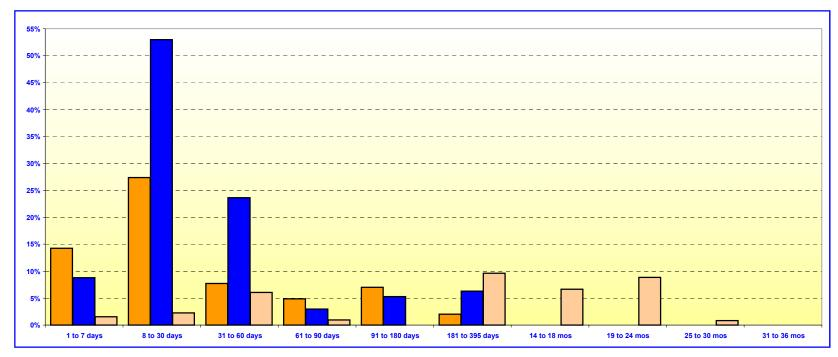
O.C. INVESTMENT POOL EXTENDED FUND				
	In Thousands	%		
1 TO 6 MOS	\$356,000	29.40%		
7 TO 13 MOS	317,293	26.21%		
14 TO 18 MOS	218,550	18.05%		
19 TO 24 MOS	291,650	24.09%		
25 TO 30 MOS	27,180	2.25%		
31 TO 36 MOS	0	0.00%		
TOTAL	\$1,210,673	100.00%		

ORANGE COUNTY TREASURER - TAX COLLECTOR

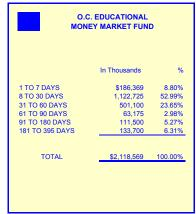
ORANGE COUNTY AND EDUCATIONAL INVESTMENT POOLS

MATURITIES DISTRIBUTION

January 31, 2005



		In Thousands	%
Money Market Fund	1 TO 7 DAYS	\$468,696	14.26%
Money Market Fund	8 TO 30 DAYS	900,835	27.39%
Money Market Fund	31 TO 60 DAYS	253,000	7.69%
Money Market Fund	61 TO 90 DAYS	159,250	4.84%
Money Market Fund	91 TO 180 DAYS	230,410	7.01%
Money Market Fund	181 TO 395 DAYS	65,542	1.99%
Extended Fund	1 TO 7 DAYS	50,000	1.52%
Extended Fund	8 TO 30 DAYS	75,000	2.28%
Extended Fund	31 TO 60 DAYS	200,000	6.08%
Extended Fund	61 TO 90 DAYS	31,000	0.94%
Extended Fund	91 TO 180 DAYS	0	0.00%
Extended Fund	181 TO 395 DAYS	317,293	9.65%
Extended Fund	14 TO 18 MONTHS	218,550	6.65%
Extended Fund	19 TO 24 MONTHS	291,650	8.87%
Extended Fund	25 TO 30 MONTHS	27,180	0.83%
Extended Fund	31 TO 36 MONTHS	0	0.00%
	TOTAL	\$3,288,406	100.00%



ORANGE COUNTY TREASURER - TAX COLLECTOR JOHN WAYNE AIRPORT INVESTMENT POOL

PORTFOLIO COMPOSITION **

January 31, 2005

In Thousands

\$10,999

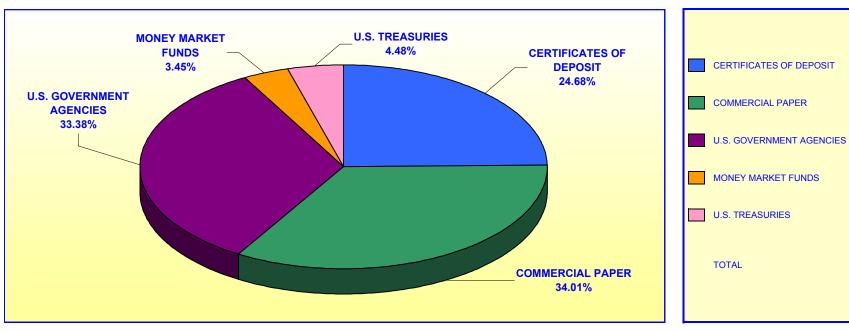
15,153

14,876

1,535

1,998

\$44,561

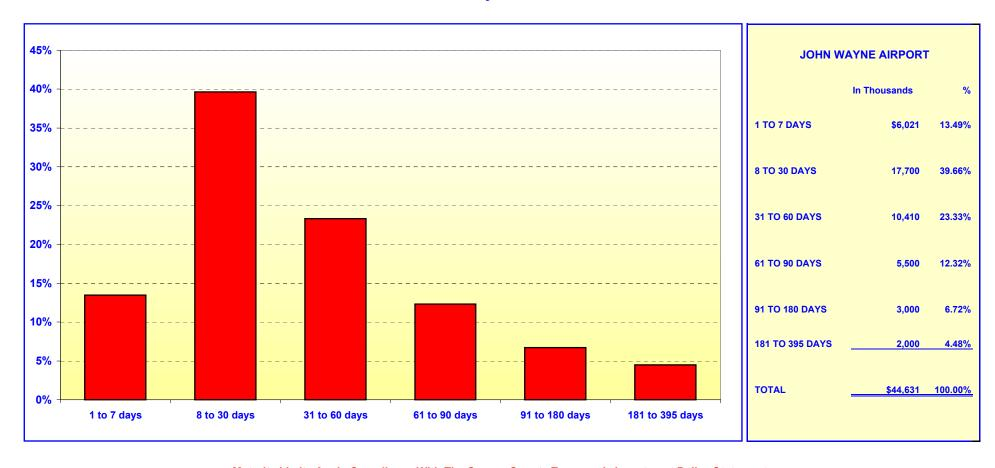


Investment Composition Is In Compliance With The Orange County Treasurer's Investment Policy Statement

** Calculated Based Upon Market Value at 01/31/2005

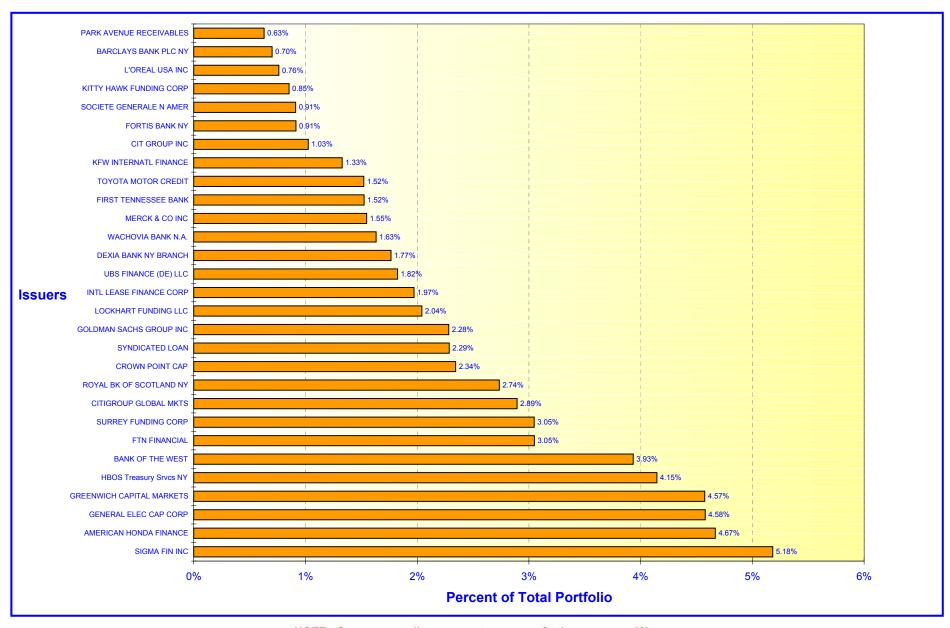
ORANGE COUNTY TREASURER - TAX COLLECTOR JOHN WAYNE AIRPORT INVESTMENT POOL MATURITIES DISTRIBUTION

January 31, 2005



ORANGE COUNTY TREASURER - TAX COLLECTOR

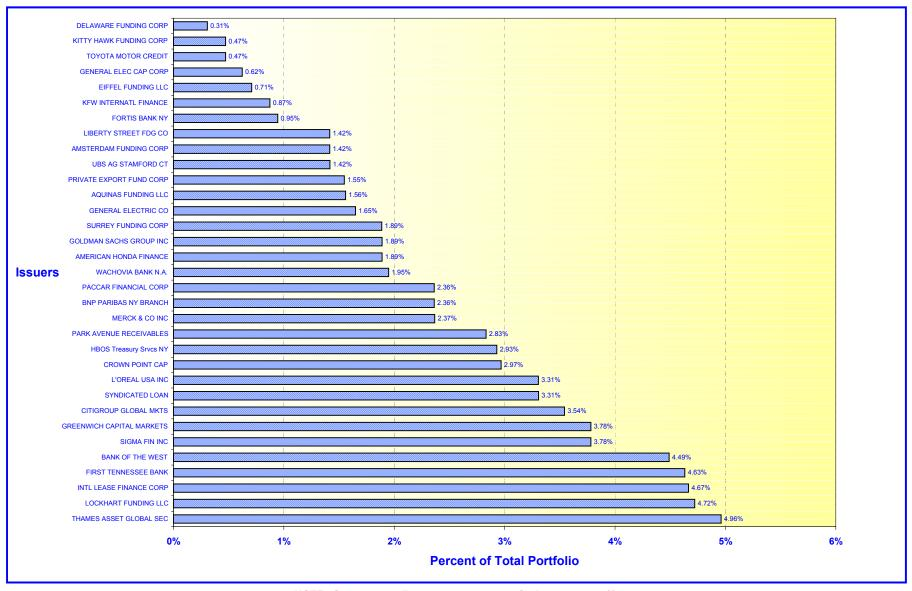
ORANGE COUNTY INVESTMENT POOL - ISSUER CONCENTRATION January 31, 2005



ORANGE COUNTY TREASURER - TAX COLLECTOR

EDUCATIONAL INVESTMENT POOL - ISSUER CONCENTRATION

January 31, 2005



NOTE: See noncompliance report summary for issuers over 5%