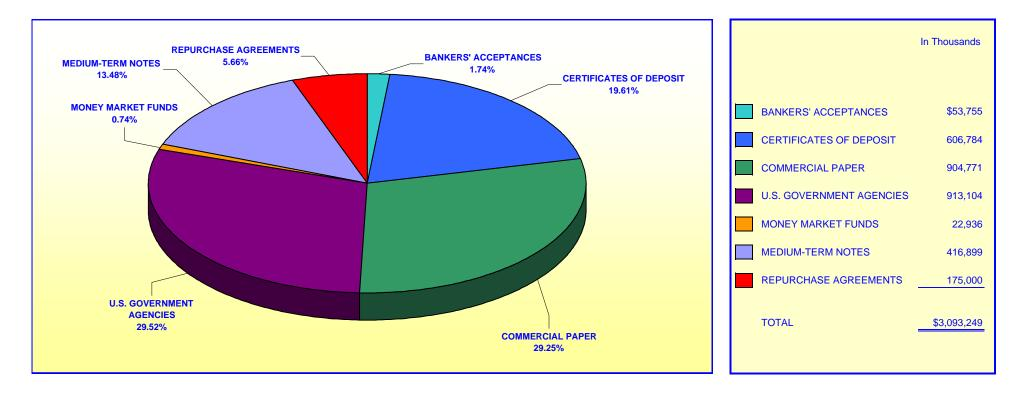
# ORANGE COUNTY TREASURER - TAX COLLECTOR ORANGE COUNTY INVESTMENT POOL PORTFOLIO COMPOSITION - COMBINED \*\*

### March 31, 2005

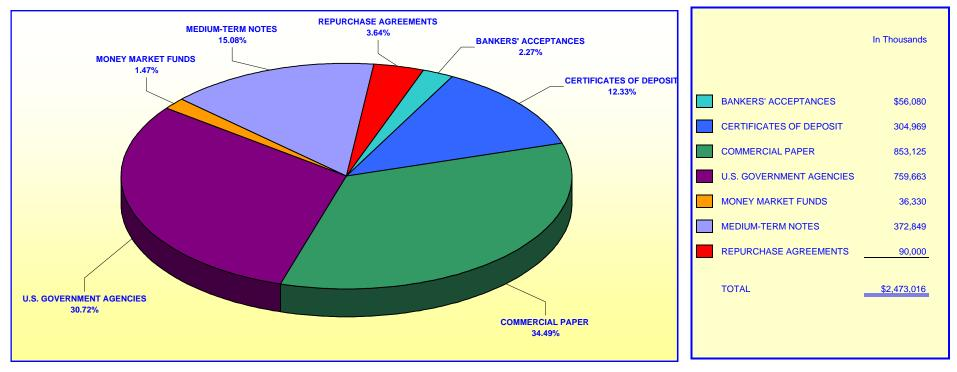


Investment Composition Is In Compliance With The Orange County Treasurer's Investment Policy Statement

\*\* Calculated Based Upon Market Value at 03/31/2005

# ORANGE COUNTY TREASURER - TAX COLLECTOR ORANGE COUNTY EDUCATIONAL INVESTMENT POOL PORTFOLIO COMPOSITION - COMBINED \*\*

March 31, 2005



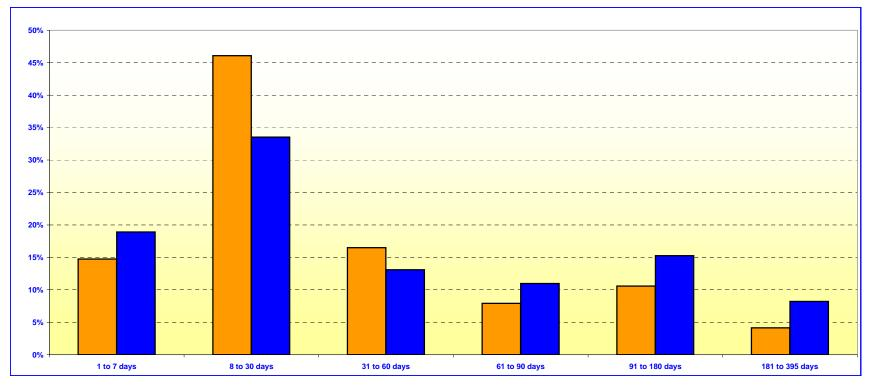
Investment Composition Is In Compliance With The Orange County Treasurer's Investment Policy Statement

\*\* Calculated Based Upon Market Value at 03/31/2005

#### ORANGE COUNTY MONEY MARKET FUND AND EDUCATIONAL MONEY MARKET FUND

#### MATURITIES DISTRIBUTION

March 31, 2005



	INVESTMENT PO IEY MARKET FU				C. EDUCATIONAL	
	In Thousands	%			In Thousands	%
1 TO 7 DAYS	\$322,186	14.76%	1.1	O 7 DAYS	\$365,035	18.91%
8 TO 30 DAYS	1,006,320	46.09%	8 T	O 30 DAYS	647,581	33.54%
31 TO 60 DAYS	360,265	16.50%	31	TO 60 DAYS	253,000	13.10%
61 TO 90 DAYS	173,000	7.92%	61	TO 90 DAYS	211,900	10.98%
91 TO 180 DAYS	231,145	10.58%	91 -	TO 180 DAYS	294,500	15.25%
181 TO 395 DAYS	90,542	4.15%	181	TO 395 DAYS	158,700	8.22%
TOTAL	\$2,183,458	100.00%		TOTAL	\$1,930,716	100.00%

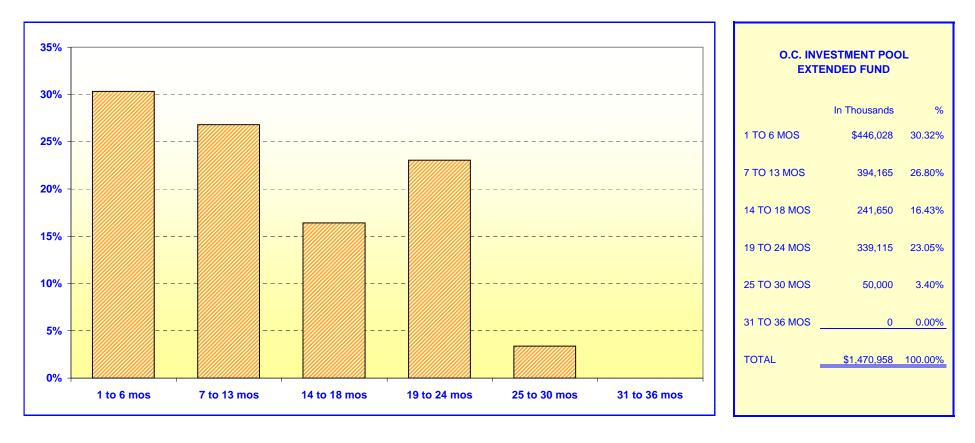
Maturity Limits Are In Compliance With The Orange County Treasurer's Investment Policy Statement

Floating Rate Notes are deemed to have a maturity date equal to their next interest reset date. At March 31, 2005, Floating Rate Notes comprise 9.48% and 12.28% of the O.C. Money Market Fund and Educational Money Market Fund respectively.

### **ORANGE COUNTY INVESTMENT POOL - EXTENDED FUND**

### **MATURITIES DISTRIBUTION**

### March 31, 2005



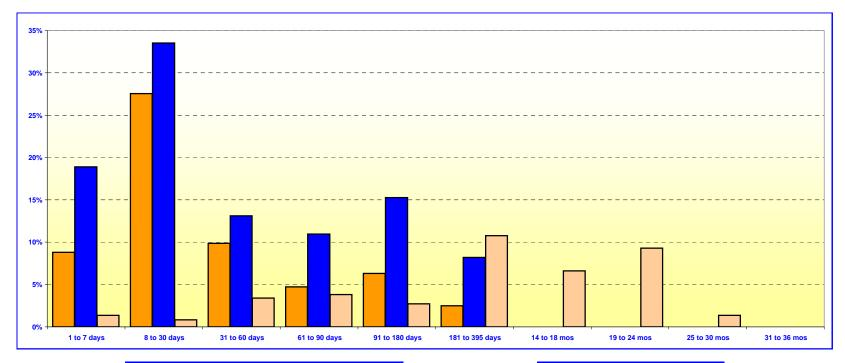
#### Maturity Limits Are In Compliance With The Orange County Treasurer's Investment Policy Statement

Floating Rate Notes are deemed to have a maturity date equal to their next interest reset date. At March 31, 2005, Floating Rate Notes comprise 20.12% of the O.C. Extended Fund

#### **ORANGE COUNTY AND EDUCATIONAL INVESTMENT POOLS**

#### **MATURITIES DISTRIBUTION**

#### March 31, 2005



O.C. INVESTMENT POOL				
			In Thousands	%
	Money Market Fund	1 TO 7 DAYS	\$322,186	8.81%
	Money Market Fund	8 TO 30 DAYS	1,006,320	27.54%
	Money Market Fund	31 TO 60 DAYS	360,265	9.86%
	Money Market Fund	61 TO 90 DAYS	173,000	4.73%
	Money Market Fund	91 TO 180 DAYS	231,145	6.33%
	Money Market Fund	181 TO 395 DAYS	90,542	2.48%
	Extended Fund	1 TO 7 DAYS	50,000	1.37%
	Extended Fund	8 TO 30 DAYS	31,000	0.85%
	Extended Fund	31 TO 60 DAYS	125,000	3.42%
	Extended Fund	61 TO 90 DAYS	140,000	3.83%
	Extended Fund	91 TO 180 DAYS	100,028	2.74%
	Extended Fund	181 TO 395 DAYS	394,165	10.78%
	Extended Fund	14 TO 18 MONTHS	241,650	6.61%
	Extended Fund	19 TO 24 MONTHS	339,115	9.28%
	Extended Fund	25 TO 30 MONTHS	50,000	1.37%
	Extended Fund	31 TO 36 MONTHS	0	0.00%
·				
		TOTAL	\$3,654,416	100.00%

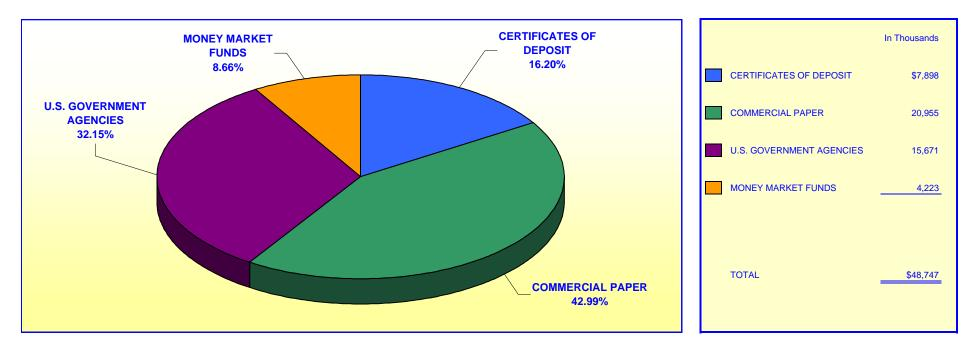
Maturity Limits Are In Compliance With The Orange County Treasurer's Investment Policy Statement

Floating Rate Notes are deemed to have a maturity date equal to their next interest reset date. At March 31, 2005, Floating Rate Notes comprise 13.76% and 12.28% of the O.C. Investment Pool and Educational Money Market Fund respectively.

### JOHN WAYNE AIRPORT INVESTMENT POOL

### **PORTFOLIO COMPOSITION \*\***

### March 31, 2005



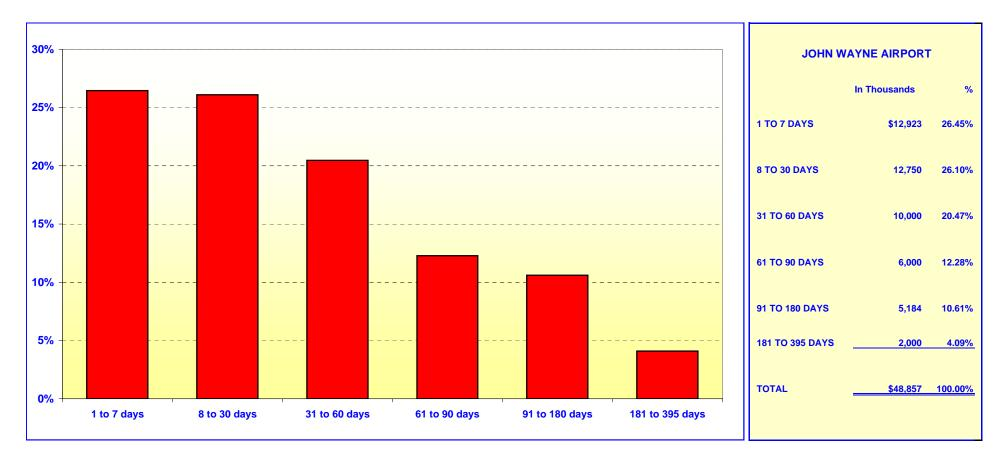
Investment Composition Is In Compliance With The Orange County Treasurer's Investment Policy Statement

\*\* Calculated Based Upon Market Value at 03/31/05

### JOHN WAYNE AIRPORT INVESTMENT POOL

### **MATURITIES DISTRIBUTION**

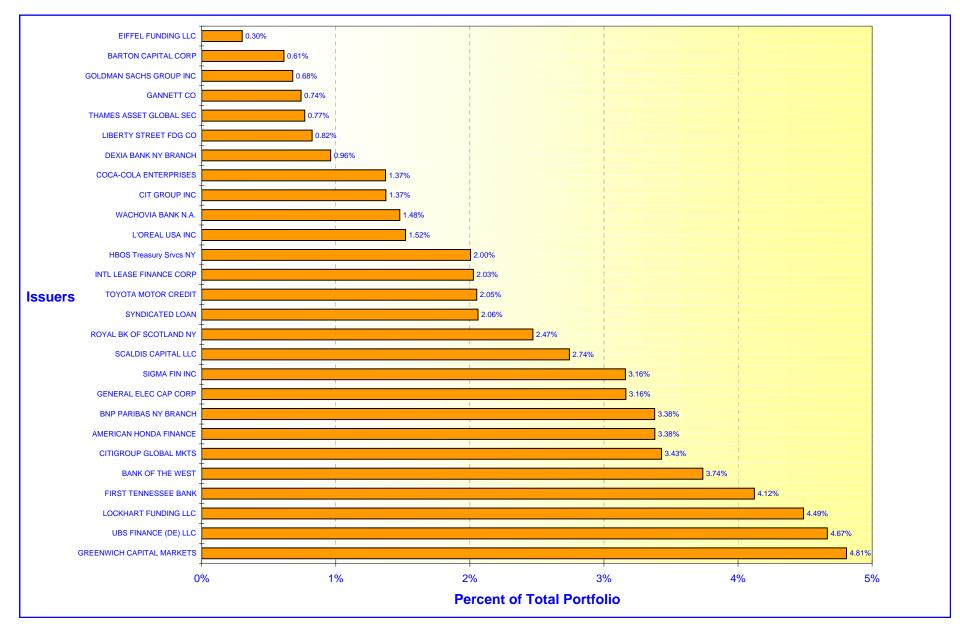
#### March 31, 2005



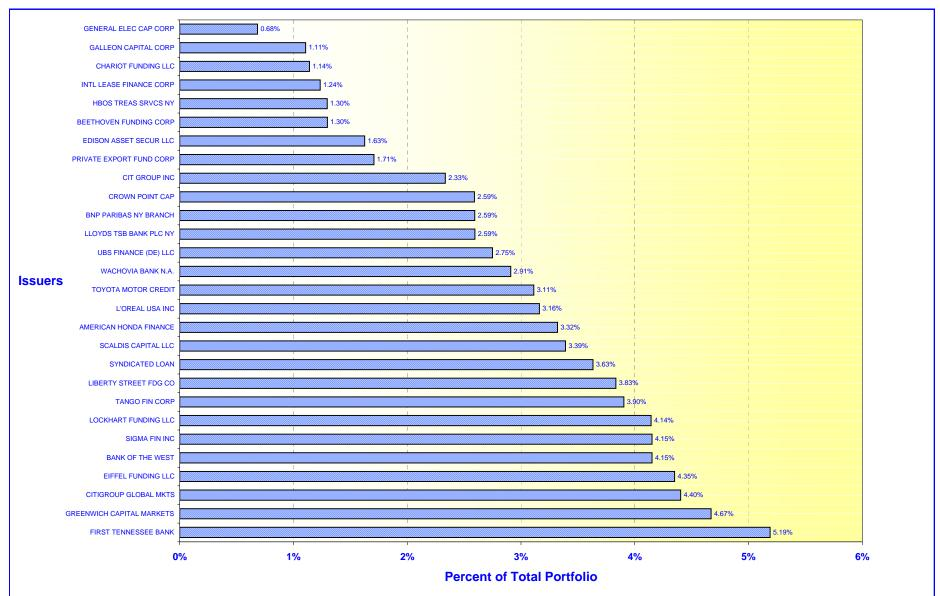
Maturity Limits Are In Compliance With The Orange County Treasurer's Investment Policy Statement

### **ORANGE COUNTY INVESTMENT POOL - ISSUER CONCENTRATION**

March 31, 2005



### EDUCATIONAL INVESTMENT POOL - ISSUER CONCENTRATION



March 31, 2005

NOTE: See noncompliance report summary for issuers over 5%