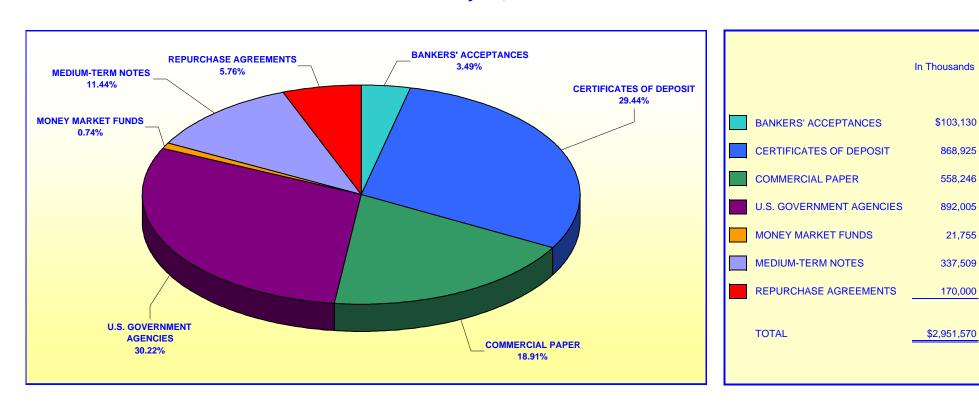
ORANGE COUNTY TREASURER - TAX COLLECTOR ORANGE COUNTY INVESTMENT POOL PORTFOLIO COMPOSITION - COMBINED **

May 31, 2005

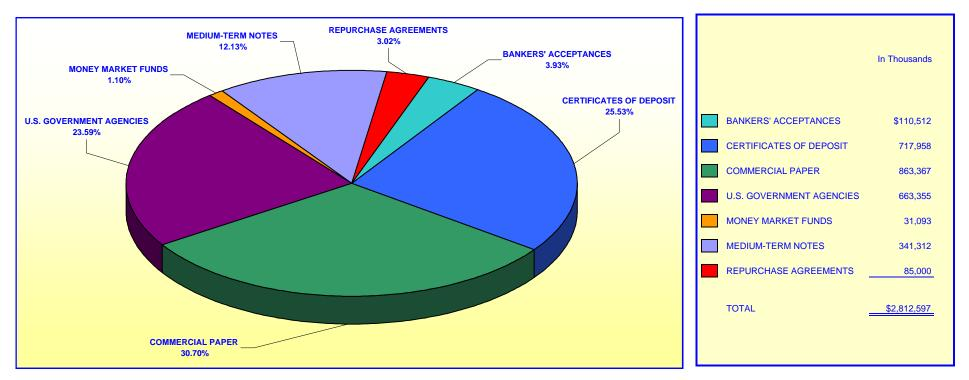


Investment Composition Is In Compliance With The Orange County Treasurer's Investment Policy Statement

** Calculated Based Upon Market Value at 05/31/2005

ORANGE COUNTY TREASURER - TAX COLLECTOR ORANGE COUNTY EDUCATIONAL INVESTMENT POOL PORTFOLIO COMPOSITION - COMBINED **

May 31, 2005

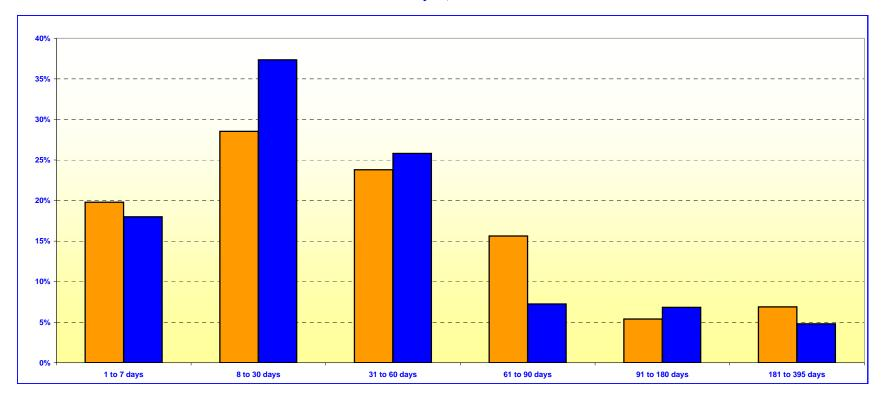


Investment Composition Is In Compliance With The Orange County Treasurer's Investment Policy Statement

** Calculated Based Upon Market Value at 05/31/2005

ORANGE COUNTY TREASURER - TAX COLLECTOR ORANGE COUNTY MONEY MARKET FUND AND EDUCATIONAL MONEY MARKET FUND MATURITIES DISTRIBUTION

May 31, 2005

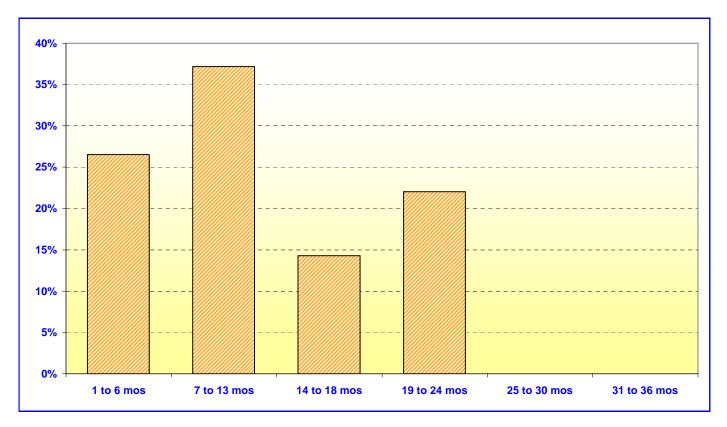


O.C. INVESTMENT POOL MONEY MARKET FUND				
	In Thousands	%		
1 TO 7 DAYS	\$403,941	19.79%		
8 TO 30 DAYS	581,958	28.51%		
31 TO 60 DAYS	485,678	23.79%		
61 TO 90 DAYS	319,000	15.63%		
91 TO 180 DAYS	110,000	5.39%		
181 TO 395 DAYS	140,542	6.89%		
TOTAL	\$2,041,119	100.00%		

O.C. EDUCATIONAL MONEY MARKET FUND				
	In Thousands	%		
1 TO 7 DAYS	\$408,262	18.00%		
8 TO 30 DAYS	847,033	37.34%		
31 TO 60 DAYS	585,446	25.81%		
61 TO 90 DAYS	164,000	7.23%		
91 TO 180 DAYS	155,000	6.83%		
181 TO 395 DAYS	108,700	4.79%		
TOTAL	\$2,268,441	100.00%		

ORANGE COUNTY TREASURER - TAX COLLECTOR ORANGE COUNTY INVESTMENT POOL - EXTENDED FUND MATURITIES DISTRIBUTION

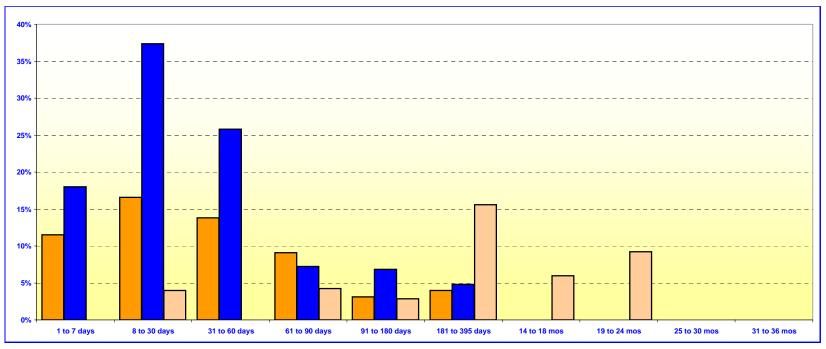
May 31, 2005



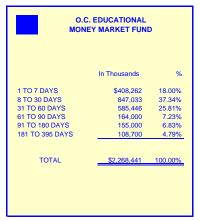
O.C. INVESTMENT POOL EXTENDED FUND				
	In Thousands	%		
1 TO 6 MOS	\$390,028	26.53%		
7 TO 13 MOS	546,595	37.17%		
14 TO 18 MOS	210,000	14.28%		
19 TO 24 MOS	323,752	22.02%		
25 TO 30 MOS	0	0.00%		
31 TO 36 MOS	0	0.00%		
TOTAL	\$1,470,375	100.00%		

ORANGE COUNTY TREASURER - TAX COLLECTOR ORANGE COUNTY AND EDUCATIONAL INVESTMENT POOLS MATURITIES DISTRIBUTION

May 31, 2005



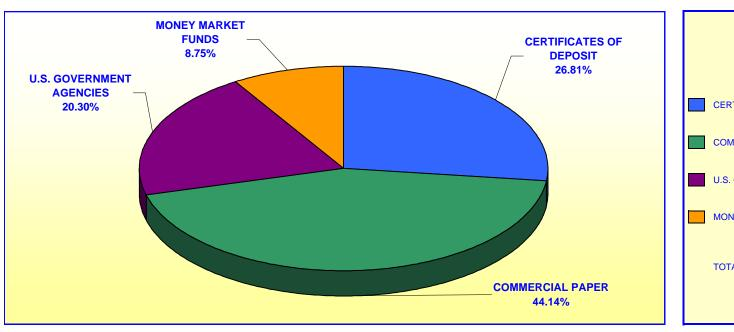
O.C. INVESTMENT POOL				
		In Thousands	%	
Money Market Fund	1 TO 7 DAYS	\$403,941	11.50%	
Money Market Fund	8 TO 30 DAYS	581,958	16.57%	
Money Market Fund	31 TO 60 DAYS	485,678	13.83%	
Money Market Fund	61 TO 90 DAYS	319,000	9.09%	
Money Market Fund	91 TO 180 DAYS	110,000	3.13%	
Money Market Fund	181 TO 395 DAYS	140,542	4.00%	
Extended Fund	1 TO 7 DAYS	0	0.00%	
Extended Fund	8 TO 30 DAYS	140,000	3.99%	
Extended Fund	31 TO 60 DAYS	0	0.00%	
Extended Fund	61 TO 90 DAYS	149,328	4.25%	
Extended Fund	91 TO 180 DAYS	100,700	2.87%	
Extended Fund	181 TO 395 DAYS	546,595	15.57%	
Extended Fund	14 TO 18 MONTHS	210,000	5.98%	
Extended Fund	19 TO 24 MONTHS	323,752	9.22%	
Extended Fund	25 TO 30 MONTHS	0	0.00%	
Extended Fund	31 TO 36 MONTHS	0	0.00%	
	TOTAL	\$3,511,494	100.00%	



ORANGE COUNTY TREASURER - TAX COLLECTOR JOHN WAYNE AIRPORT INVESTMENT POOL

PORTFOLIO COMPOSITION **

May 31, 2005



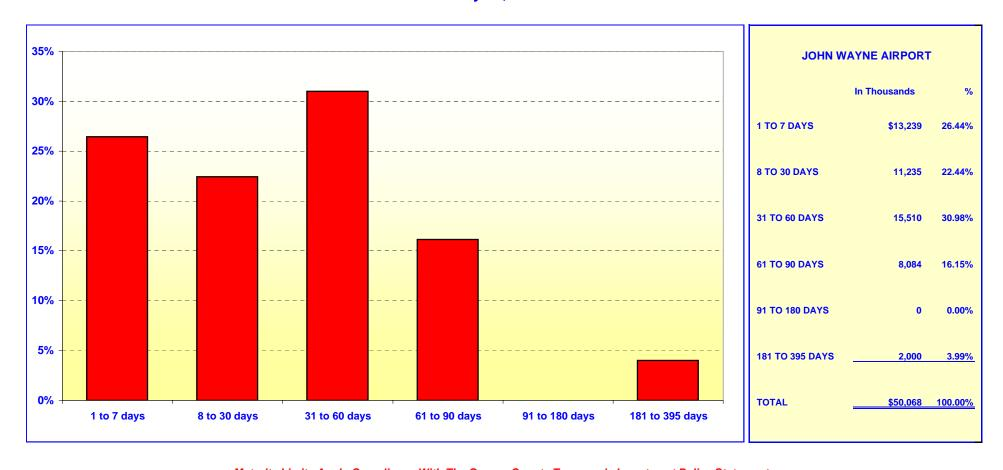


Investment Composition Is In Compliance With The Orange County Treasurer's Investment Policy Statement

** Calculated Based Upon Market Value at 05/31/2005

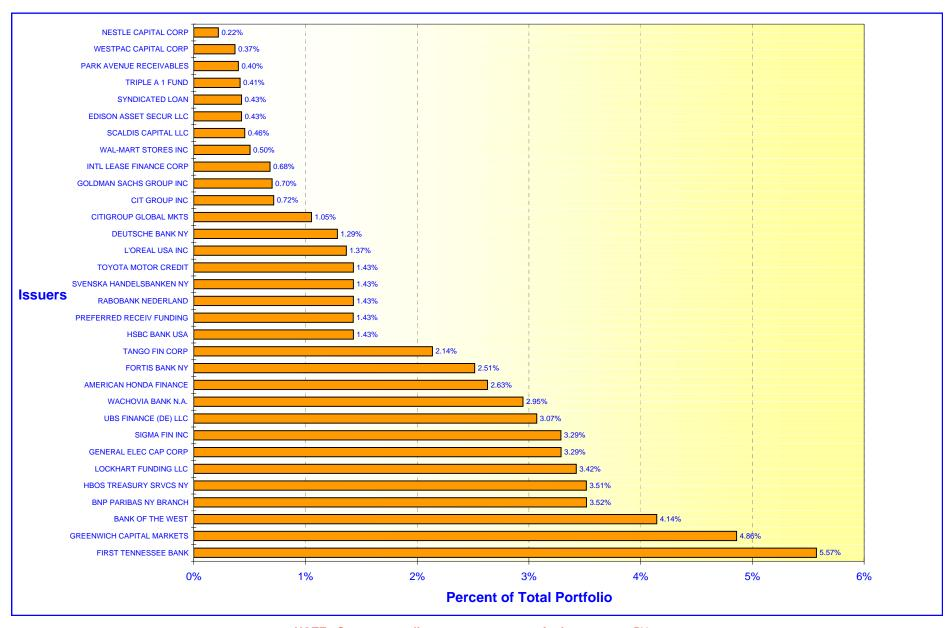
ORANGE COUNTY TREASURER - TAX COLLECTOR JOHN WAYNE AIRPORT INVESTMENT POOL MATURITIES DISTRIBUTION

May 31, 2005



ORANGE COUNTY TREASURER - TAX COLLECTOR

ORANGE COUNTY INVESTMENT POOL - ISSUER CONCENTRATION May 31, 2005



ORANGE COUNTY TREASURER - TAX COLLECTOR

EDUCATIONAL INVESTMENT POOL - ISSUER CONCENTRATION

May 31, 2005

