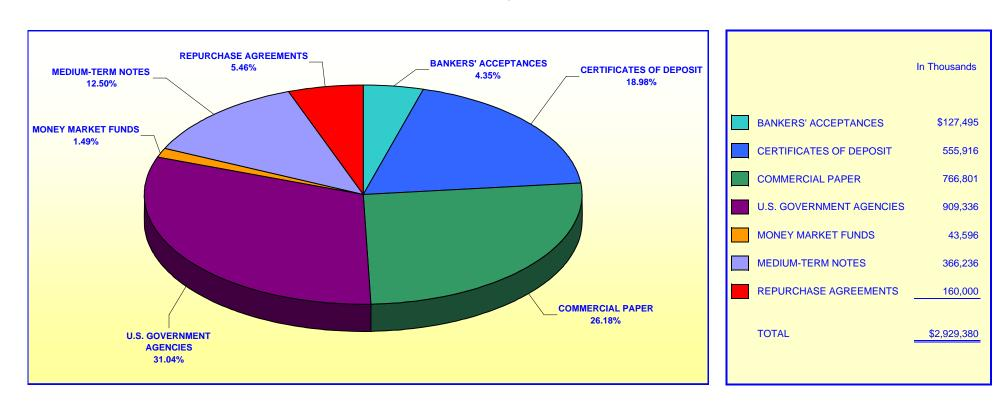
## ORANGE COUNTY TREASURER - TAX COLLECTOR ORANGE COUNTY INVESTMENT POOL

**PORTFOLIO COMPOSITION - COMBINED \*\*** 

June 30, 2005

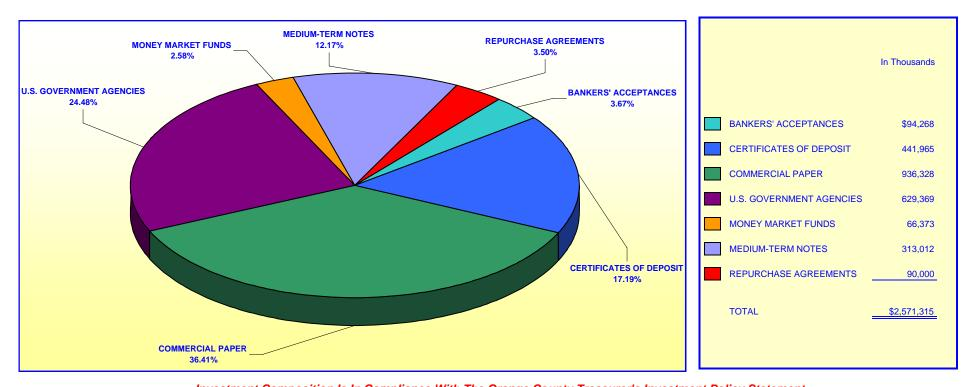


Investment Composition Is In Compliance With The Orange County Treasurer's Investment Policy Statement

\*\* Calculated Based Upon Market Value at 06/30/2005

## ORANGE COUNTY TREASURER - TAX COLLECTOR ORANGE COUNTY EDUCATIONAL INVESTMENT POOL PORTFOLIO COMPOSITION - COMBINED \*\*

June 30, 2005

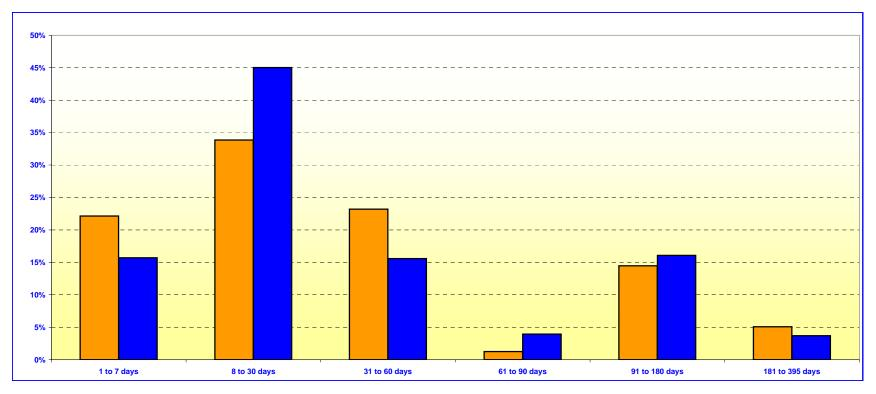


Investment Composition Is In Compliance With The Orange County Treasurer's Investment Policy Statement

\*\* Calculated Based Upon Market Value at 06/30/2005

### ORANGE COUNTY TREASURER - TAX COLLECTOR ORANGE COUNTY MONEY MARKET FUND AND EDUCATIONAL MONEY MARKET FUND MATURITIES DISTRIBUTION

June 30, 2005

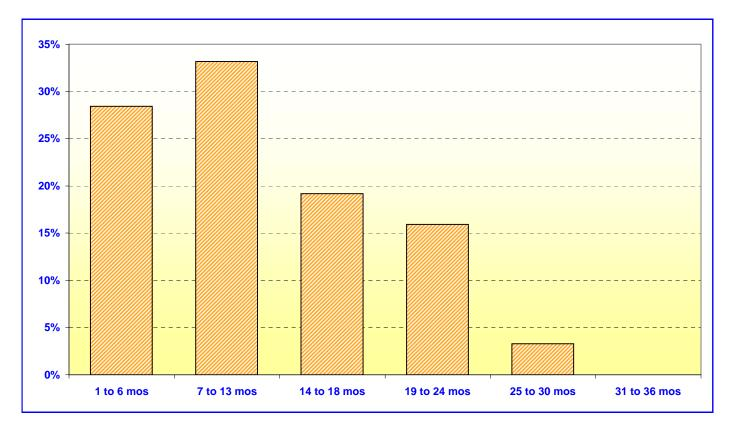


O.C. INVESTMENT POOL MONEY MARKET FUND			
	In Thousands	%	
1 TO 7 DAYS	\$436,298	22.15%	
8 TO 30 DAYS	666,645	33.84%	
31 TO 60 DAYS	457,000	23.20%	
61 TO 90 DAYS	25,000	1.27%	
91 TO 180 DAYS	285,042	14.47%	
181 TO 395 DAYS	100,000	5.07%	
TOTAL	\$1,969,985	100.00%	

O.C. EDUCATIONAL MONEY MARKET FUND		
	In Thousands	%
1 TO 7 DAYS	\$318,427	15.70%
8 TO 30 DAYS	913,181	45.02%
31 TO 60 DAYS	315,922	15.57%
61 TO 90 DAYS	80,000	3.94%
91 TO 180 DAYS	325,874	16.07%
181 TO 395 DAYS	75,000	3.70%
TOTAL	\$2,028,404	100.00%

# ORANGE COUNTY TREASURER - TAX COLLECTOR ORANGE COUNTY INVESTMENT POOL - EXTENDED FUND MATURITIES DISTRIBUTION

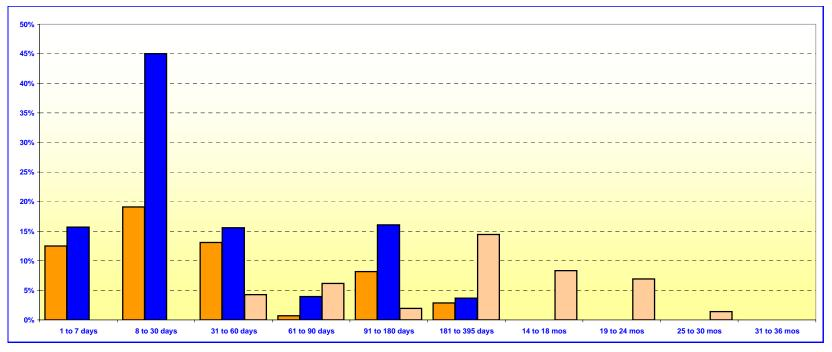
June 30, 2005



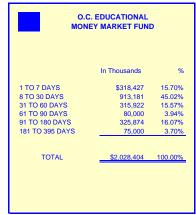
0.00	/ESTMENT POO ENDED FUND	DL
	In Thousands	%
1 TO 6 MOS	\$432,293	28.43%
7 TO 13 MOS	504,330	33.17%
14 TO 18 MOS	291,650	19.18%
19 TO 24 MOS	242,102	15.93%
25 TO 30 MOS	50,000	3.29%
31 TO 36 MOS	0	0.00%
TOTAL	\$1,520,375	100.00%

### ORANGE COUNTY TREASURER - TAX COLLECTOR ORANGE COUNTY AND EDUCATIONAL INVESTMENT POOLS MATURITIES DISTRIBUTION

June 30, 2005



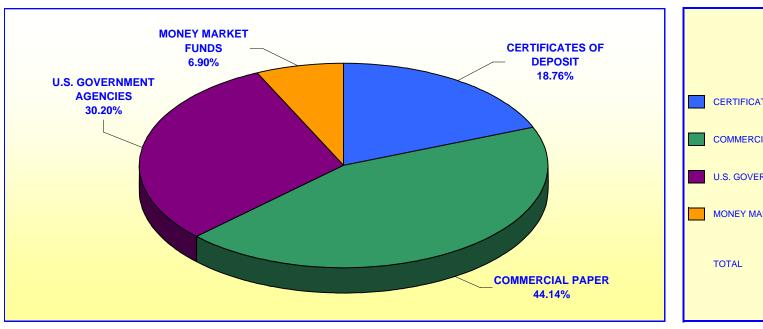
		In Thousands	9/
Money Market Fund	1 TO 7 DAYS	\$436,298	12.50%
Money Market Fund	8 TO 30 DAYS	666,645	19.10%
Money Market Fund	31 TO 60 DAYS	457,000	13.09%
Money Market Fund	61 TO 90 DAYS	25,000	0.71%
Money Market Fund	91 TO 180 DAYS	285,042	8.17%
Money Market Fund	181 TO 395 DAYS	100,000	2.86%
Extended Fund	1 TO 7 DAYS	0	0.00%
Extended Fund	8 TO 30 DAYS	0	0.00%
Extended Fund	31 TO 60 DAYS	149,328	4.28%
Extended Fund	61 TO 90 DAYS	215,700	6.18%
Extended Fund	91 TO 180 DAYS	67,265	1.93%
Extended Fund	181 TO 395 DAYS	504,330	14.45%
Extended Fund	14 TO 18 MONTHS	291,650	8.36%
Extended Fund	19 TO 24 MONTHS	242,102	6.94%
Extended Fund	25 TO 30 MONTHS	50,000	1.43%
Extended Fund	31 TO 36 MONTHS	0	0.00%

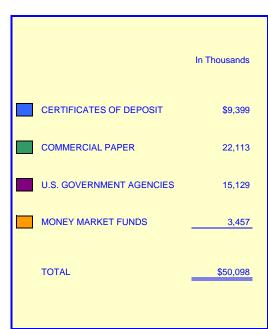


### ORANGE COUNTY TREASURER - TAX COLLECTOR JOHN WAYNE AIRPORT INVESTMENT POOL

#### **PORTFOLIO COMPOSITION \*\***

June 30, 2005



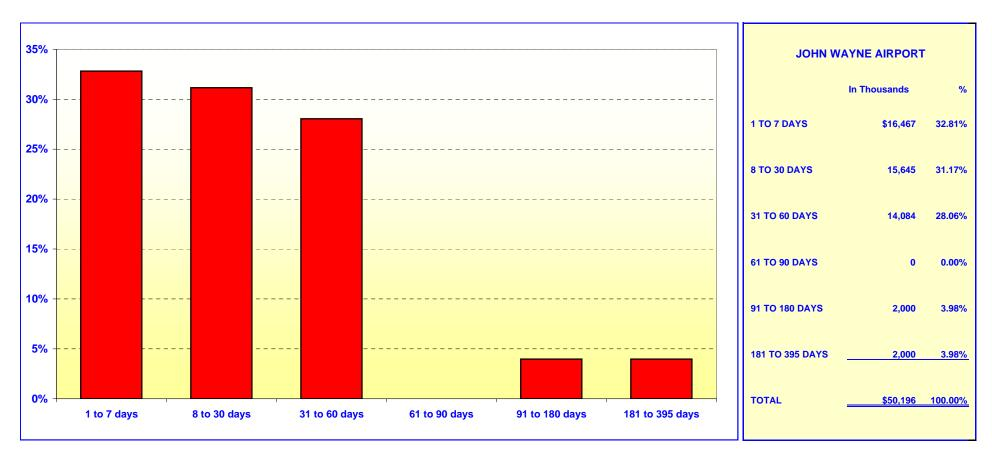


Investment Composition Is In Compliance With The Orange County Treasurer's Investment Policy Statement

\*\* Calculated Based Upon Market Value at 06/30/2005

## ORANGE COUNTY TREASURER - TAX COLLECTOR JOHN WAYNE AIRPORT INVESTMENT POOL MATURITIES DISTRIBUTION

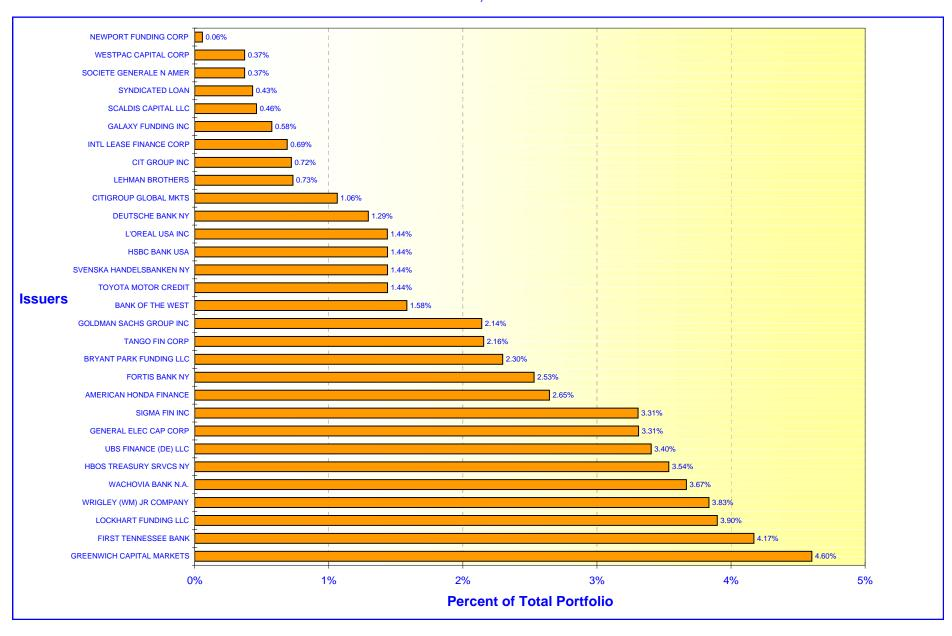
June 30, 2005



#### **ORANGE COUNTY TREASURER - TAX COLLECTOR**

#### ORANGE COUNTY INVESTMENT POOL - ISSUER CONCENTRATION

June 30, 2005



#### **ORANGE COUNTY TREASURER - TAX COLLECTOR**

#### **EDUCATIONAL INVESTMENT POOL - ISSUER CONCENTRATION**

June 30, 2005

