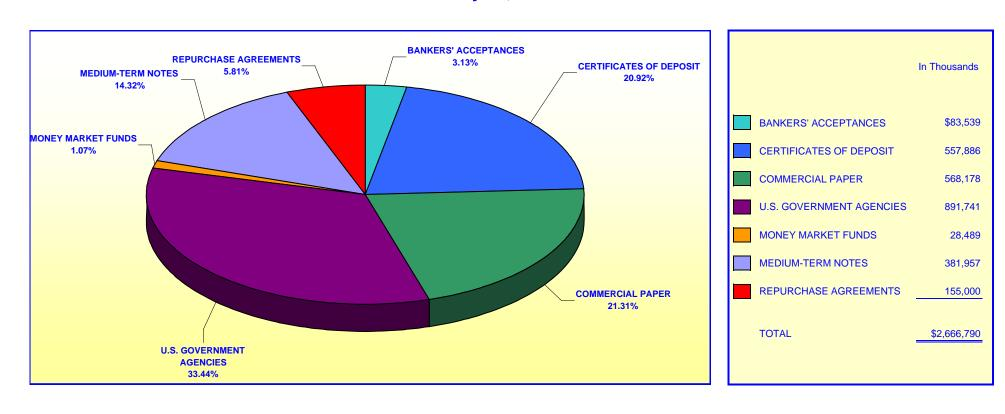
ORANGE COUNTY TREASURER - TAX COLLECTOR ORANGE COUNTY INVESTMENT POOL PORTFOLIO COMPOSITION - COMBINED **

July 31, 2005

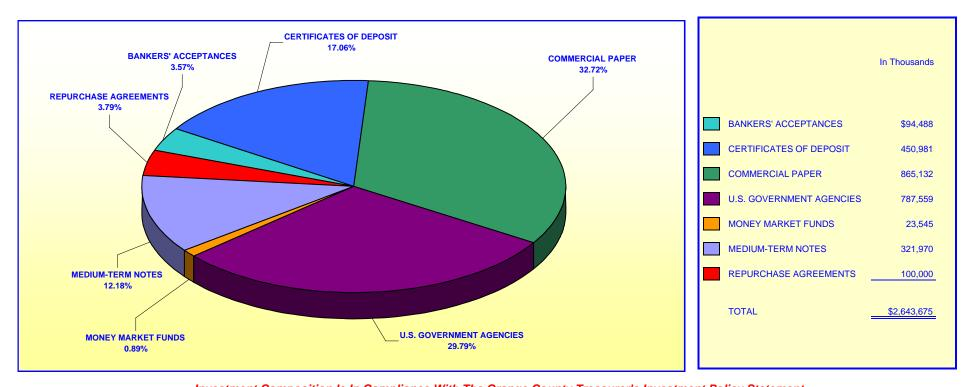


Investment Composition Is In Compliance With The Orange County Treasurer's Investment Policy Statement

** Calculated Based Upon Market Value at 07/31/2005

ORANGE COUNTY TREASURER - TAX COLLECTOR ORANGE COUNTY EDUCATIONAL INVESTMENT POOL PORTFOLIO COMPOSITION - COMBINED **

July 31, 2005

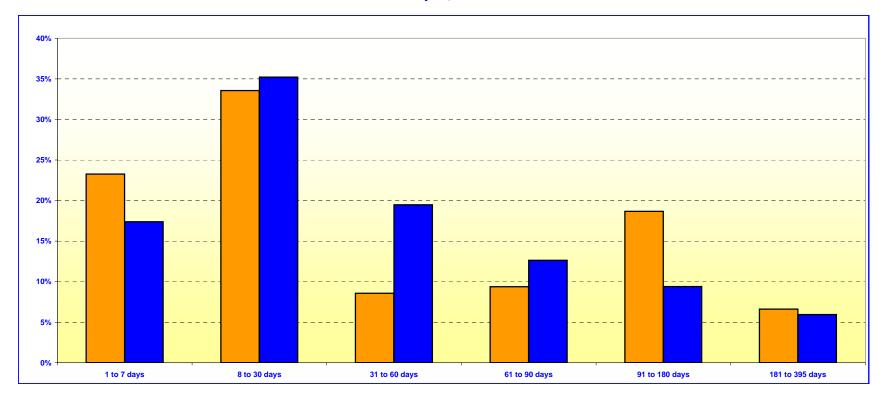


Investment Composition Is In Compliance With The Orange County Treasurer's Investment Policy Statement

** Calculated Based Upon Market Value at 07/31/2005

ORANGE COUNTY TREASURER - TAX COLLECTOR ORANGE COUNTY MONEY MARKET FUND AND EDUCATIONAL MONEY MARKET FUND MATURITIES DISTRIBUTION

July 31, 2005

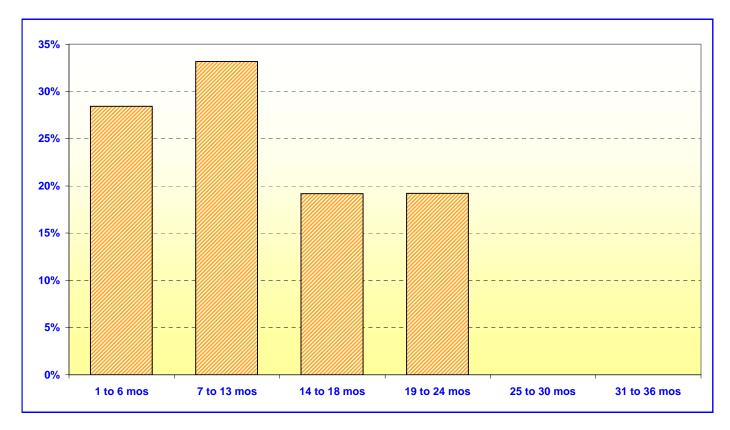


O.C. INVESTMENT POOL MONEY MARKET FUND				
	In Thousands	%		
1 TO 7 DAYS	\$397,489	23.25%		
8 TO 30 DAYS	573,500	33.55%		
31 TO 60 DAYS	146,500	8.57%		
61 TO 90 DAYS	160,000	9.36%		
91 TO 180 DAYS	319,042	18.66%		
181 TO 395 DAYS	113,000	6.61%		
TOTAL	\$1,709,531	100.00%		

O.C. EDUCATIONAL MONEY MARKET FUND				
	In Thousands	%		
1 TO 7 DAYS	\$365,483	17.38%		
8 TO 30 DAYS	740,466	35.20%		
31 TO 60 DAYS	409,302	19.46%		
61 TO 90 DAYS	265,349	12.62%		
91 TO 180 DAYS	197,670	9.40%		
181 TO 395 DAYS	125,000	5.94%		
TOTAL	\$2,103,270	100.00%		

ORANGE COUNTY TREASURER - TAX COLLECTOR ORANGE COUNTY INVESTMENT POOL - EXTENDED FUND MATURITIES DISTRIBUTION

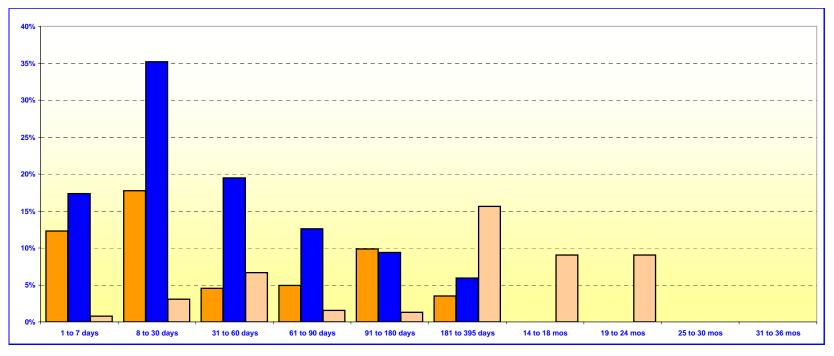
July 31, 2005



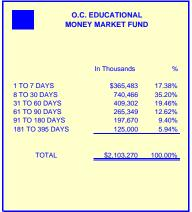
O.C. INVESTMENT POOL EXTENDED FUND				
	In Thousands	%		
1 TO 6 MOS	\$432,293	28.43%		
7 TO 13 MOS	504,330	33.17%		
14 TO 18 MOS	291,650	19.19%		
19 TO 24 MOS	292,102	19.21%		
25 TO 30 MOS	0	0.00%		
31 TO 36 MOS	0	0.00%		
TOTAL	\$1,520,375	100.00%		

ORANGE COUNTY TREASURER - TAX COLLECTOR ORANGE COUNTY AND EDUCATIONAL INVESTMENT POOLS MATURITIES DISTRIBUTION

July 31, 2005



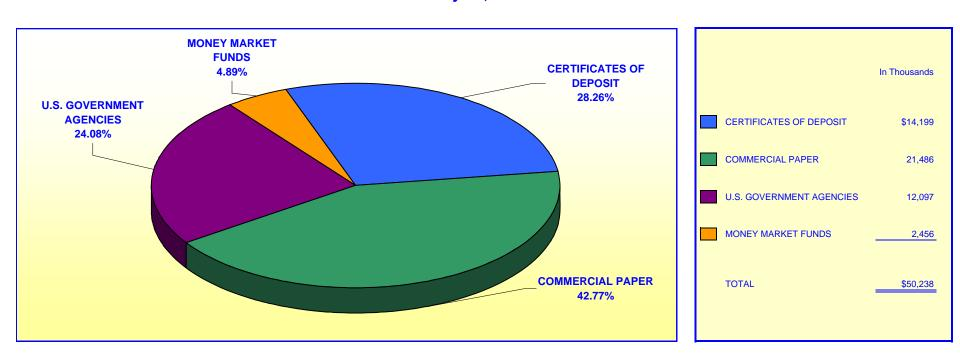
		In Thousands	9/
Money Market Fund	1 TO 7 DAYS	\$397,489	12.31%
Money Market Fund	8 TO 30 DAYS	573,500	17.76%
Money Market Fund	31 TO 60 DAYS	146,500	4.54%
Money Market Fund	61 TO 90 DAYS	160,000	4.95%
Money Market Fund	91 TO 180 DAYS	319,042	9.88%
Money Market Fund	181 TO 395 DAYS	113,000	3.50%
Extended Fund	1 TO 7 DAYS	25,000	0.77%
Extended Fund	8 TO 30 DAYS	99,328	3.07%
Extended Fund	31 TO 60 DAYS	215,700	6.68%
Extended Fund	61 TO 90 DAYS	50,000	1.55%
Extended Fund	91 TO 180 DAYS	42,265	1.31%
Extended Fund	181 TO 395 DAYS	504,330	15.61%
Extended Fund	14 TO 18 MONTHS	291,650	9.03%
Extended Fund	19 TO 24 MONTHS	292,102	9.04%
Extended Fund	25 TO 30 MONTHS	0	0.00%
Extended Fund	31 TO 36 MONTHS	0	0.00%



ORANGE COUNTY TREASURER - TAX COLLECTOR JOHN WAYNE AIRPORT INVESTMENT POOL

PORTFOLIO COMPOSITION **

July 31, 2005

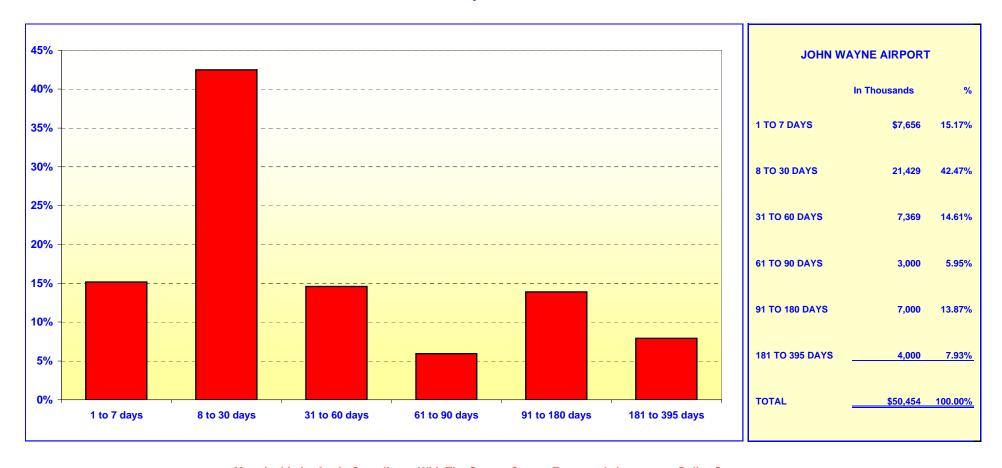


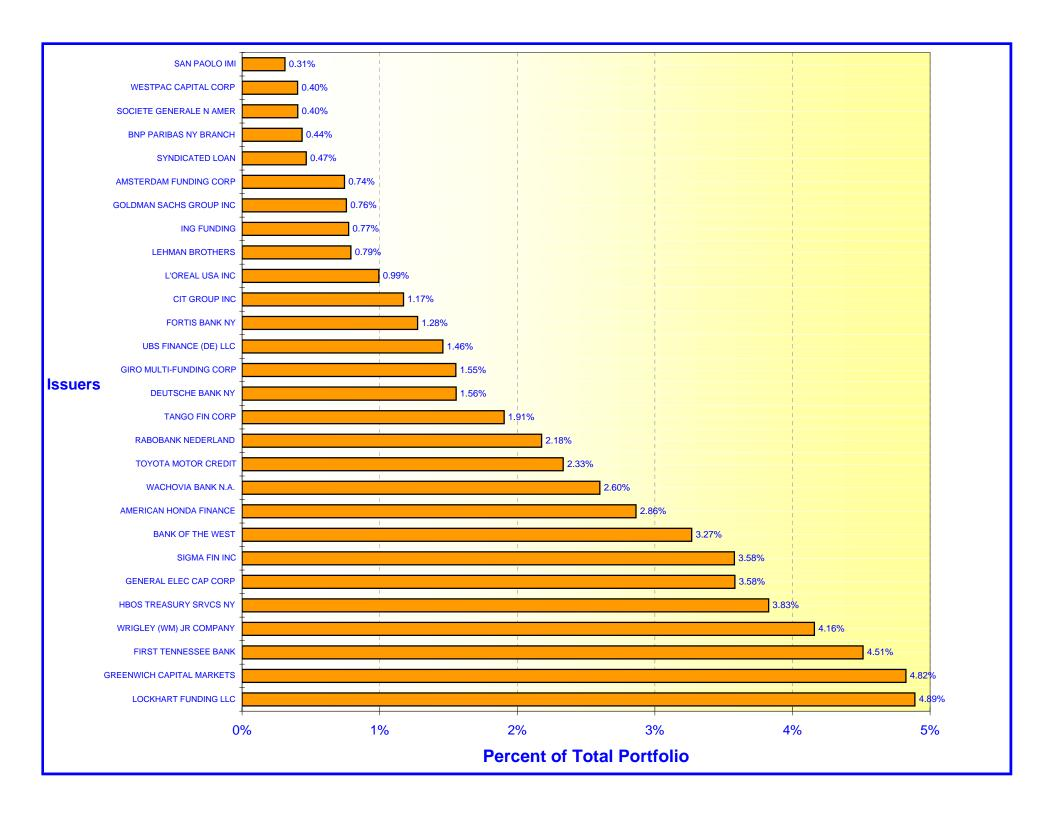
Investment Composition Is In Compliance With The Orange County Treasurer's Investment Policy Statement

** Calculated Based Upon Market Value at 07/31/2005

ORANGE COUNTY TREASURER - TAX COLLECTOR JOHN WAYNE AIRPORT INVESTMENT POOL MATURITIES DISTRIBUTION

July 31, 2005





ORANGE COUNTY TREASURER - TAX COLLECTOR

EDUCATIONAL INVESTMENT POOL - ISSUER CONCENTRATION

July 31, 2005

