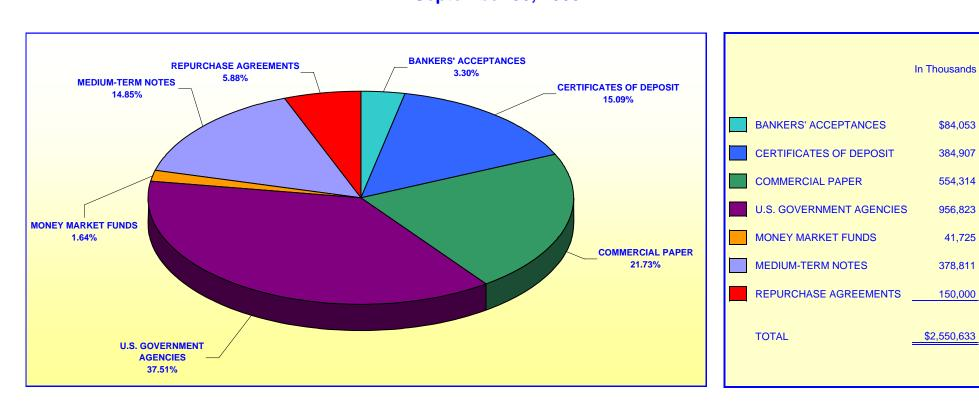
ORANGE COUNTY TREASURER - TAX COLLECTOR ORANGE COUNTY INVESTMENT POOL PORTFOLIO COMPOSITION - COMBINED **

September 30, 2005

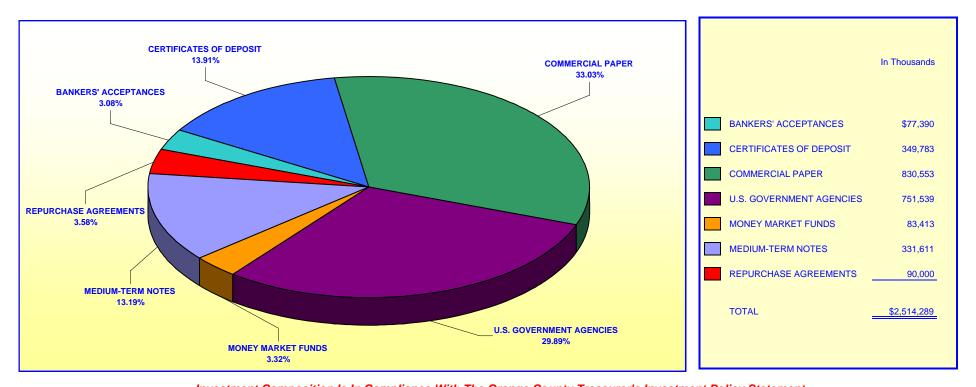


Investment Composition Is In Compliance With The Orange County Treasurer's Investment Policy Statement

** Calculated Using Market Value at 09/30/2005

ORANGE COUNTY TREASURER - TAX COLLECTOR ORANGE COUNTY EDUCATIONAL INVESTMENT POOL PORTFOLIO COMPOSITION - COMBINED **

September 30, 2005

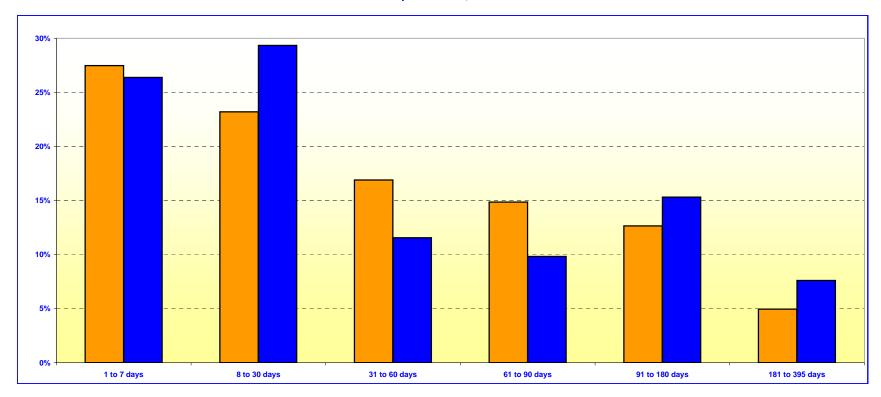


Investment Composition Is In Compliance With The Orange County Treasurer's Investment Policy Statement

** Calculated Using Market Value at 09/30/2005

ORANGE COUNTY TREASURER - TAX COLLECTOR ORANGE COUNTY MONEY MARKET FUND AND EDUCATIONAL MONEY MARKET FUND MATURITIES DISTRIBUTION

September 30, 2005



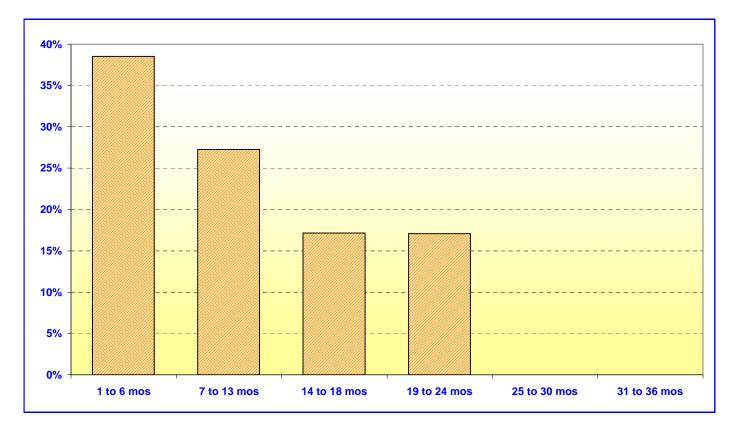
O.C. INVESTMENT POOL MONEY MARKET FUND				
	In Thousands	%		
1 TO 7 DAYS	\$416,229	27.47%		
8 TO 30 DAYS	351,440	23.19%		
31 TO 60 DAYS	256,000	16.89%		
61 TO 90 DAYS	225,042	14.85%		
91 TO 180 DAYS	191,756	12.65%		
181 TO 395 DAYS	75,000	4.95%		
TOTAL	\$1,515,467	100.00%		

O.C. EDUCATIONAL MONEY MARKET FUND			
	In Thousands	%	
1 TO 7 DAYS	\$520,213	26.37%	
8 TO 30 DAYS	578,549	29.33%	
31 TO 60 DAYS	228,000	11.56%	
61 TO 90 DAYS	193,700	9.82%	
91 TO 180 DAYS	301,970	15.31%	
181 TO 395 DAYS	150,000	7.61%	
TOTAL	\$1,972,432	100.00%	

Maturity Limits Are In Compliance With The Orange County Treasurer's Investment Policy Statement

ORANGE COUNTY TREASURER - TAX COLLECTOR ORANGE COUNTY INVESTMENT POOL - EXTENDED FUND MATURITIES DISTRIBUTION

September 30, 2005



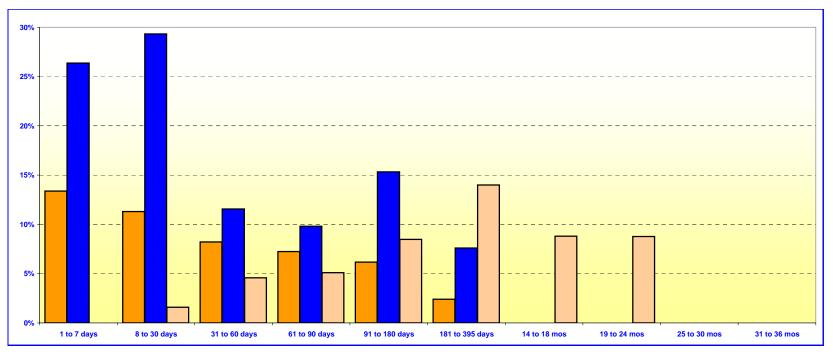
	/ESTMENT POO ENDED FUND	DL
	In Thousands	%
1 TO 6 MOS	\$615,345	38.53%
7 TO 13 MOS	435,250	27.25%
14 TO 18 MOS	273,752	17.14%
19 TO 24 MOS	272,850	17.08%
25 TO 30 MOS	0	0.00%
31 TO 36 MOS	0	0.00%
TOTAL	\$1,597,197	100.00%

Maturity Limits Are In Compliance With The Orange County Treasurer's Investment Policy Statement

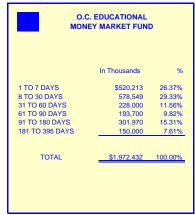
Floating Rate Notes are deemed to have a maturity date equal to their next interest reset date. At September 30, 2005, Floating Rate Notes comprise 16.59% of the O.C. Extended Fund.

ORANGE COUNTY TREASURER - TAX COLLECTOR ORANGE COUNTY AND EDUCATIONAL INVESTMENT POOLS MATURITIES DISTRIBUTION

September 30, 2005



			In Thousands	%
Money Market	Fund 1	TO 7 DAYS	\$416,229	13.37%
Money Market	Fund 8	TO 30 DAYS	351,440	11.29%
Money Market	Fund 3	1 TO 60 DAYS	256,000	8.22%
Money Market	Fund 6	1 TO 90 DAYS	225,042	7.23%
Money Market	Fund 9	1 TO 180 DAYS	191,756	6.16%
Money Market	Fund 1	81 TO 395 DAYS	75,000	2.41%
Extended Fund	1 1	TO 7 DAYS	0	0.00%
Extended Fund	8 t	TO 30 DAYS	50,000	1.61%
Extended Fund	1 3	1 TO 60 DAYS	142,265	4.57%
Extended Fund	1 6	1 TO 90 DAYS	159,000	5.11%
Extended Fund	9	1 TO 180 DAYS	264,080	8.48%
Extended Fund	1 1	81 TO 395 DAYS	435,250	13.98%
Extended Fund	1 1	4 TO 18 MONTHS	273,752	8.79%
Extended Fund	1 1	9 TO 24 MONTHS	272,850	8.78%
Extended Fund	1 2	5 TO 30 MONTHS	0	0.00%
Extended Fund	1 3	1 TO 36 MONTHS	0	0.00%

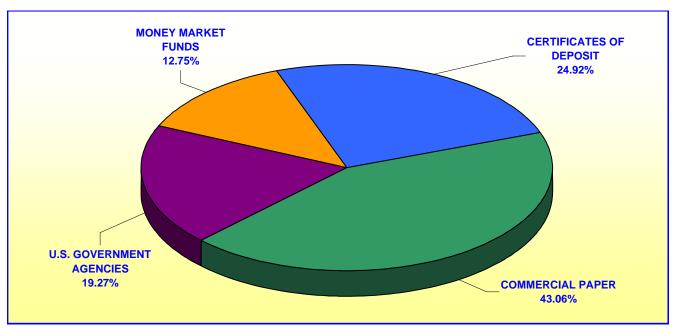



Maturity Limits Are In Compliance With The Orange County Treasurer's Investment Policy Statement

ORANGE COUNTY TREASURER - TAX COLLECTOR JOHN WAYNE AIRPORT INVESTMENT POOL

PORTFOLIO COMPOSITION **

September 30, 2005



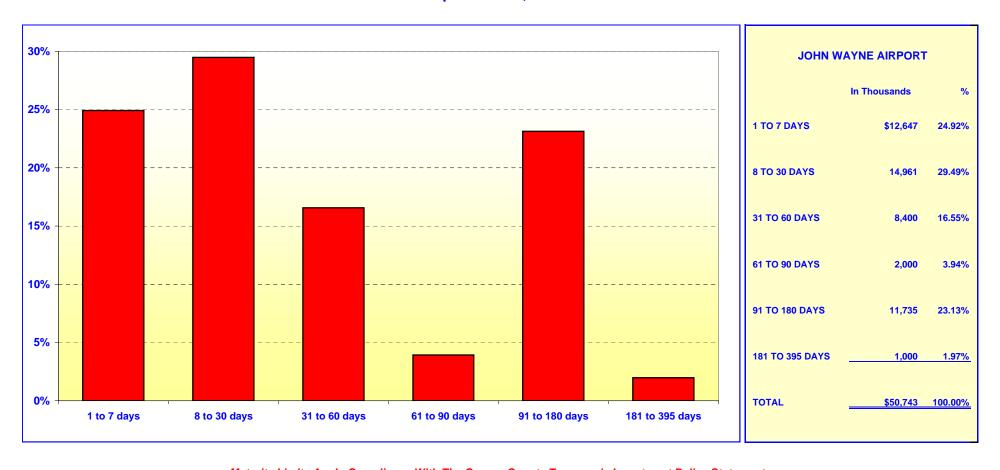


Investment Composition Is In Compliance With The Orange County Treasurer's Investment Policy Statement

** Calculated Using Market Value at 09/30/2005

ORANGE COUNTY TREASURER - TAX COLLECTOR JOHN WAYNE AIRPORT INVESTMENT POOL MATURITIES DISTRIBUTION

September 30, 2005

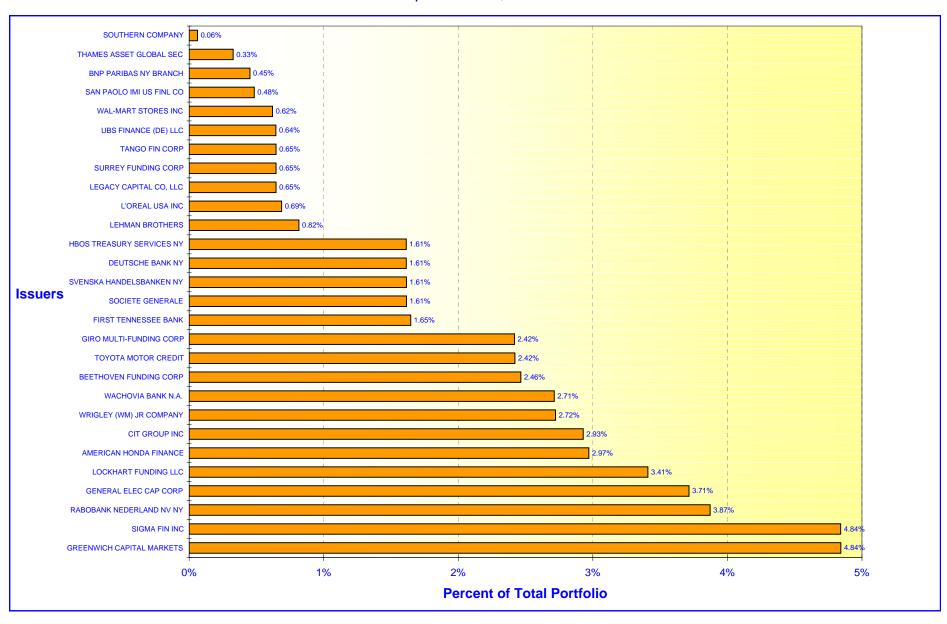


Maturity Limits Are In Compliance With The Orange County Treasurer's Investment Policy Statement

ORANGE COUNTY TREASURER - TAX COLLECTOR

ORANGE COUNTY INVESTMENT POOL - ISSUER CONCENTRATION

September 30, 2005



ORANGE COUNTY TREASURER - TAX COLLECTOR

EDUCATIONAL INVESTMENT POOL - ISSUER CONCENTRATION

September 30, 2005

