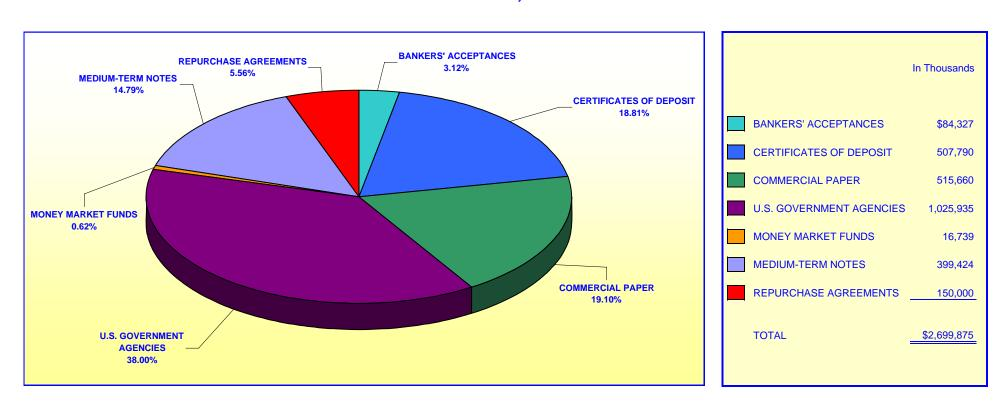
ORANGE COUNTY TREASURER - TAX COLLECTOR ORANGE COUNTY INVESTMENT POOL

PORTFOLIO COMPOSITION - COMBINED **

October 31, 2005

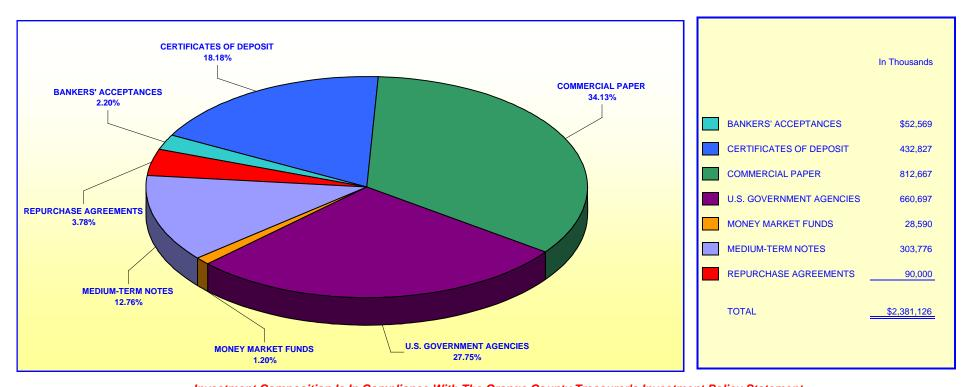


Investment Composition Is In Compliance With The Orange County Treasurer's Investment Policy Statement

** Calculated Using Market Value at 10/31/05

ORANGE COUNTY TREASURER - TAX COLLECTOR ORANGE COUNTY EDUCATIONAL INVESTMENT POOL PORTFOLIO COMPOSITION - COMBINED **

October 31, 2005

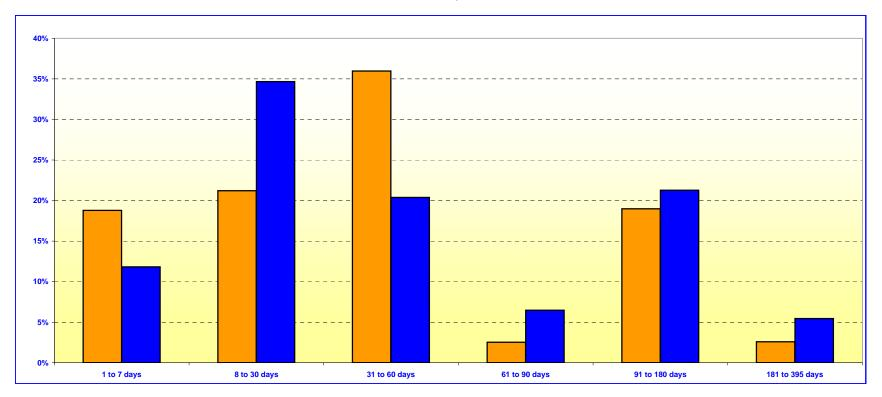


Investment Composition Is In Compliance With The Orange County Treasurer's Investment Policy Statement

** Calculated Using Market Value at 10/31/05

ORANGE COUNTY TREASURER - TAX COLLECTOR ORANGE COUNTY MONEY MARKET FUND AND EDUCATIONAL MONEY MARKET FUND MATURITIES DISTRIBUTION

October 31, 2005

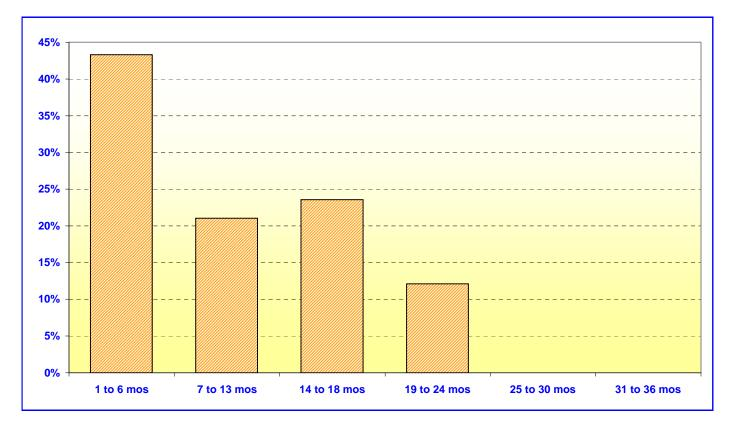


O.C. INVESTMENT POOL MONEY MARKET FUND				
	In Thousands	%		
1 TO 7 DAYS	\$298,739	18.78%		
8 TO 30 DAYS	337,130	21.19%		
31 TO 60 DAYS	572,042	35.96%		
61 TO 90 DAYS	40,000	2.52%		
91 TO 180 DAYS	301,756	18.97%		
181 TO 395 DAYS	41,000	2.58%		
TOTAL	\$1,590,667	100.00%		

O.C. EDUCATIONAL MONEY MARKET FUND		
	In Thousands	%
1 TO 7 DAYS	\$217,190	11.81%
8 TO 30 DAYS	637,246	34.65%
31 TO 60 DAYS	374,700	20.37%
61 TO 90 DAYS	118,970	6.47%
91 TO 180 DAYS	391,000	21.26%
181 TO 395 DAYS	100,000	5.44%
TOTAL	\$1,839,106	100.00%

ORANGE COUNTY TREASURER - TAX COLLECTOR ORANGE COUNTY INVESTMENT POOL - EXTENDED FUND MATURITIES DISTRIBUTION

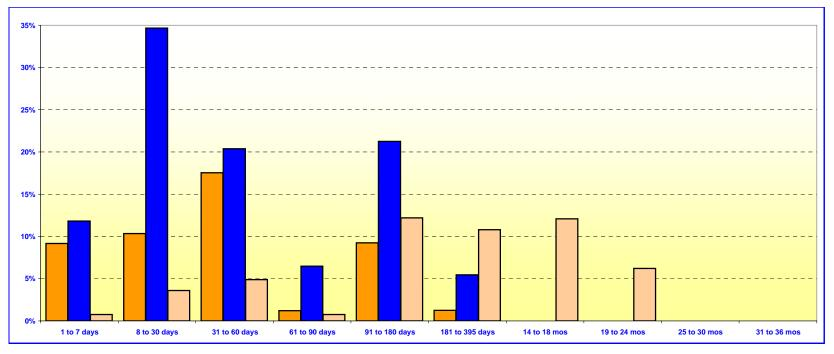
October 31, 2005



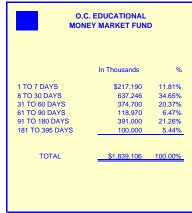
	/ESTMENT POO ENDED FUND	DL
	In Thousands	%
1 TO 6 MOS	\$723,945	43.29%
7 TO 13 MOS	351,650	21.03%
14 TO 18 MOS	393,752	23.55%
19 TO 24 MOS	202,850	12.13%
25 TO 30 MOS	0	0.00%
31 TO 36 MOS	0	0.00%
TOTAL	\$1,672,197	100.00%

ORANGE COUNTY TREASURER - TAX COLLECTOR ORANGE COUNTY AND EDUCATIONAL INVESTMENT POOLS MATURITIES DISTRIBUTION

October 31, 2005



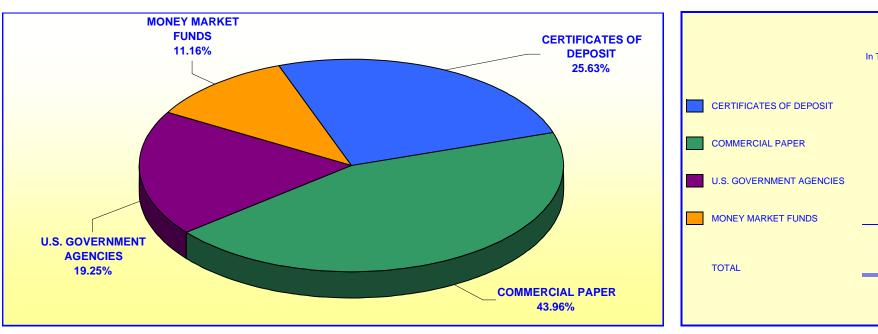
		In Thousands	9/
Money Market Fund	1 TO 7 DAYS	\$298,738	9.15%
Money Market Fund	8 TO 30 DAYS	337,130	10.33%
Money Market Fund	31 TO 60 DAYS	572,042	17.53%
Money Market Fund	61 TO 90 DAYS	40,000	1.23%
Money Market Fund	91 TO 180 DAYS	301,756	9.25%
Money Market Fund	181 TO 395 DAYS	41,000	1.25%
Extended Fund	1 TO 7 DAYS	25,000	0.77%
Extended Fund	8 TO 30 DAYS	117,265	3.59%
Extended Fund	31 TO 60 DAYS	159,000	4.87%
Extended Fund	61 TO 90 DAYS	25,000	0.77%
Extended Fund	91 TO 180 DAYS	397,680	12.19%
Extended Fund	181 TO 395 DAYS	351,650	10.78%
Extended Fund	14 TO 18 MONTHS	393,752	12.07%
Extended Fund	19 TO 24 MONTHS	202,850	6.22%
Extended Fund	25 TO 30 MONTHS	0	0.00%
Extended Fund	31 TO 36 MONTHS	0	0.00%




ORANGE COUNTY TREASURER - TAX COLLECTOR JOHN WAYNE AIRPORT INVESTMENT POOL

PORTFOLIO COMPOSITION **

October 31, 2005



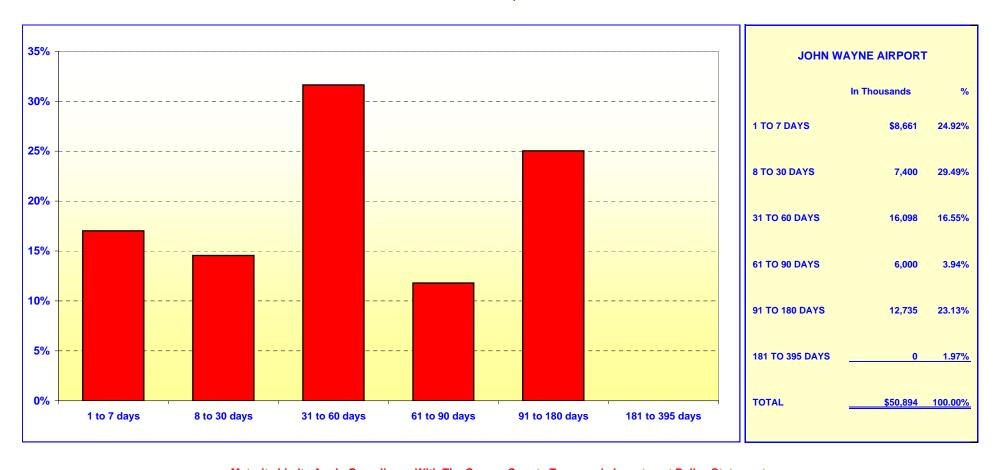


Investment Composition Is In Compliance With The Orange County Treasurer's Investment Policy Statement

** Calculated Using Market Value at 10/31/05

ORANGE COUNTY TREASURER - TAX COLLECTOR JOHN WAYNE AIRPORT INVESTMENT POOL MATURITIES DISTRIBUTION

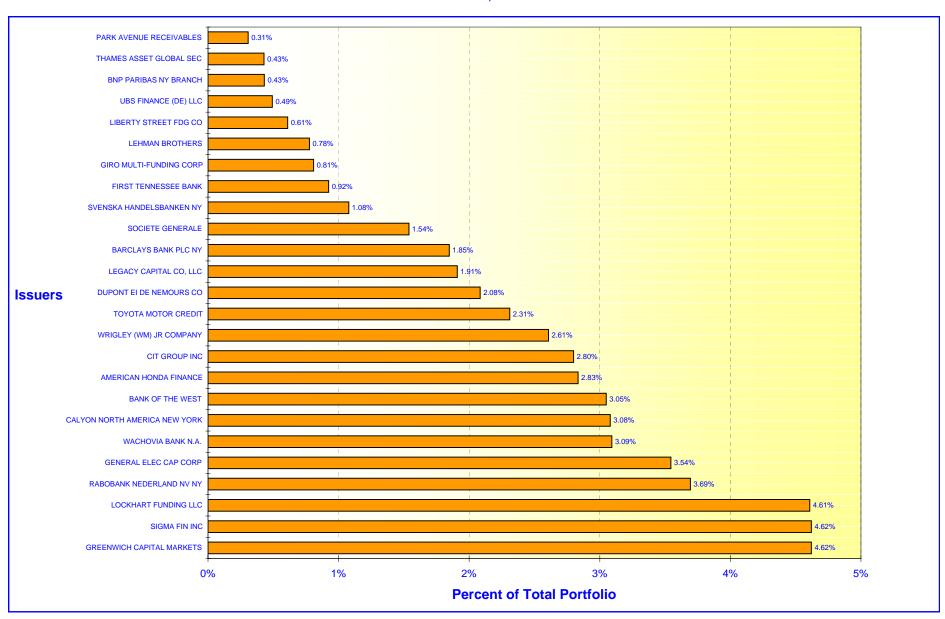
October 31, 2005



ORANGE COUNTY TREASURER - TAX COLLECTOR

ORANGE COUNTY INVESTMENT POOL - ISSUER CONCENTRATION

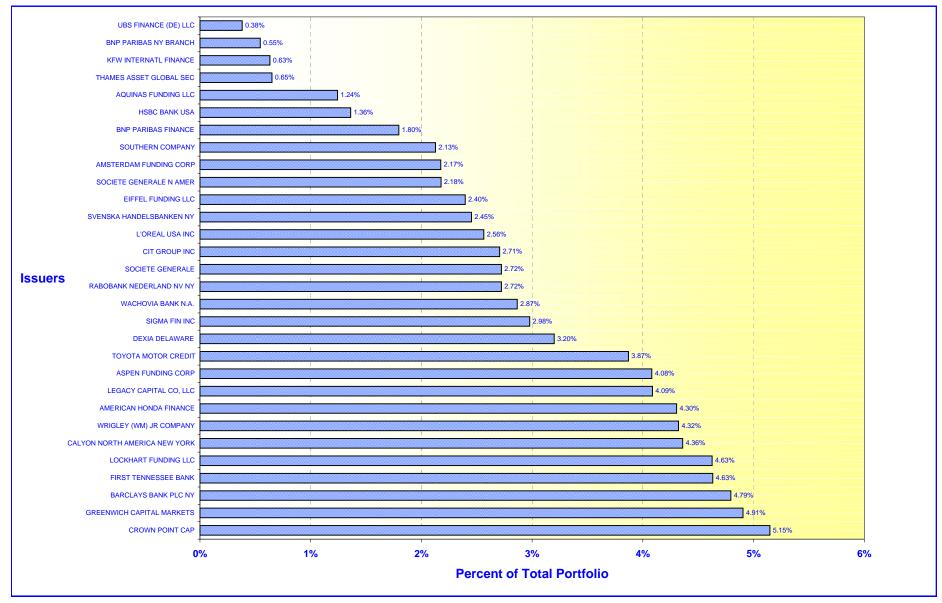
October 31, 2005



ORANGE COUNTY TREASURER - TAX COLLECTOR

EDUCATIONAL INVESTMENT POOL - ISSUER CONCENTRATION

October 31, 2005



NOTE: See noncompliance report summary for issuers over 5%