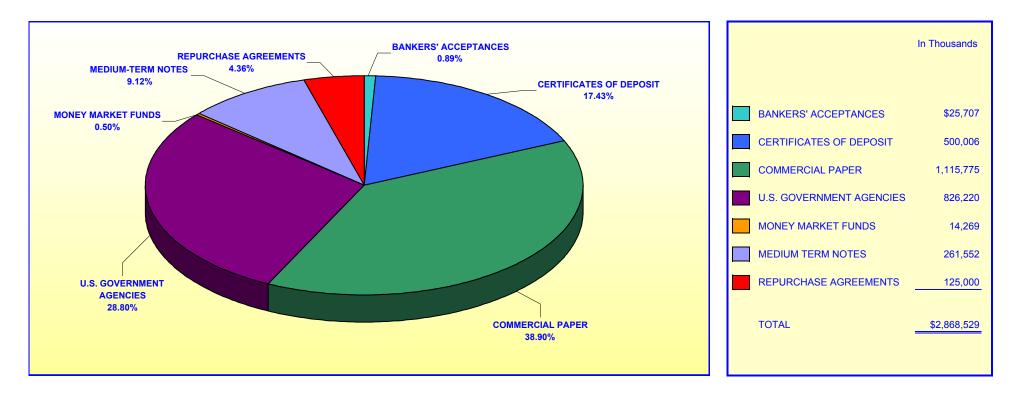
ORANGE COUNTY TREASURER - TAX COLLECTOR ORANGE COUNTY INVESTMENT POOL PORTFOLIO COMPOSITION - COMBINED **

January 31, 2004

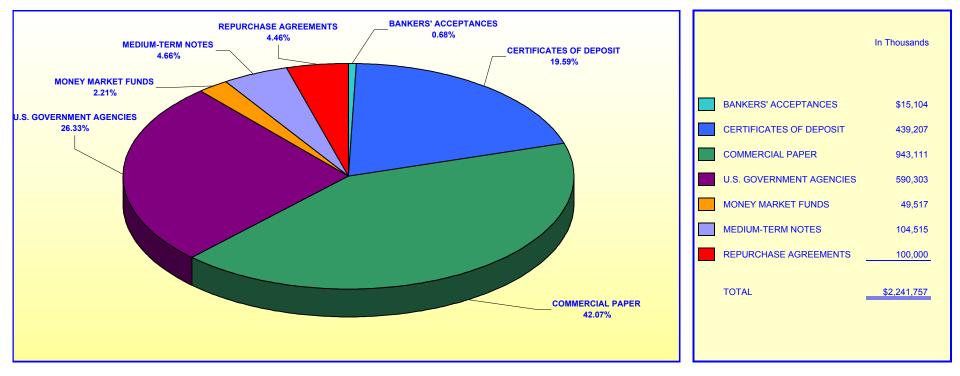


Investment Composition Is In Compliance With The Orange County Treasurer's Investment Policy Statement

** Calculated Based Upon Market Value at 1/31/04

ORANGE COUNTY TREASURER - TAX COLLECTOR ORANGE COUNTY EDUCATIONAL INVESTMENT POOL PORTFOLIO COMPOSITION **

January 31, 2004



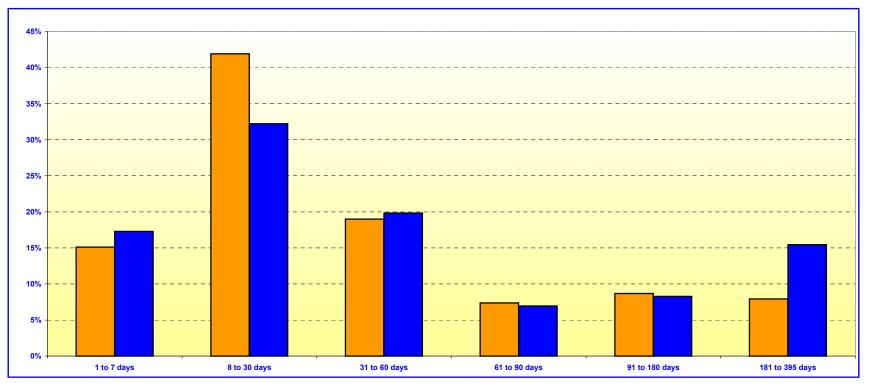
Investment Composition Is In Compliance With The Orange County Treasurer's Investment Policy Statement

** Calculated Based Upon Market Value at 1/31/04

ORANGE COUNTY MONEY MARKET FUND AND EDUCATIONAL INVESTMENT POOL

MATURITIES DISTRIBUTION

January 31, 2004



	INVESTMENT PO			_	.C. EDUCATIONAL	
	In Thousands	%			In Thousands	9
1 TO 7 DAYS	\$328,003	15.12%	1 T	O 7 DAYS	\$387,556	17.289
8 TO 30 DAYS	909,118	41.91%	8 T	O 30 DAYS	722,572	32.219
31 TO 60 DAYS	411,900	18.99%	31	TO 60 DAYS	445,071	19.849
61 TO 90 DAYS	159,860	7.37%	61	TO 90 DAYS	156,000	6.959
91 TO 180 DAYS	188,303	8.68%	91	TO 180 DAYS	185,670	8.289
181 TO 395 DAYS	172,000	7.93%	181	1 TO 395 DAYS	346,275	15.449
TOTAL	\$2,169,184	100.00%		TOTAL	\$2,243,144	100.00%

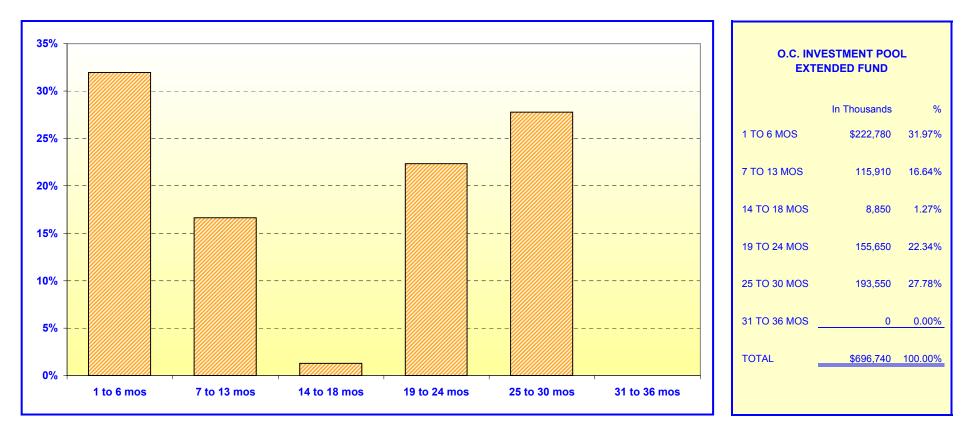
Maturity Limits Are In Compliance With The Orange County Treasurer's Investment Policy Statement

Floating Rate Notes are deemed to have a maturity date equal to their next interest reset date. At January 31, 2004, Floating Rate Notes comprise 6.47% and 6.91% of the O.C. Money Market Fund and Educational Investment Pool, respectively.

ORANGE COUNTY INVESTMENT POOL - EXTENDED FUND

MATURITIES DISTRIBUTION

January 31, 2004

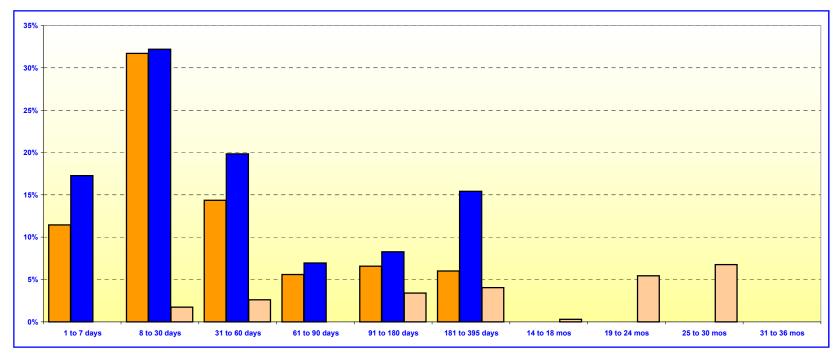


Maturity Limits Are In Compliance With The Orange County Treasurer's Investment Policy Statement

Floating Rate Notes are deemed to have a maturity date equal to their next interest reset date. At January 31, 2004, Floating Rate Notes comprise 25.12% of the O.C. Extended Fund

ORANGE COUNTY TREASURER - TAX COLLECTOR ORANGE COUNTY AND EDUCATIONAL INVESTMENT POOLS MATURITIES DISTRIBUTION

January 31, 2004



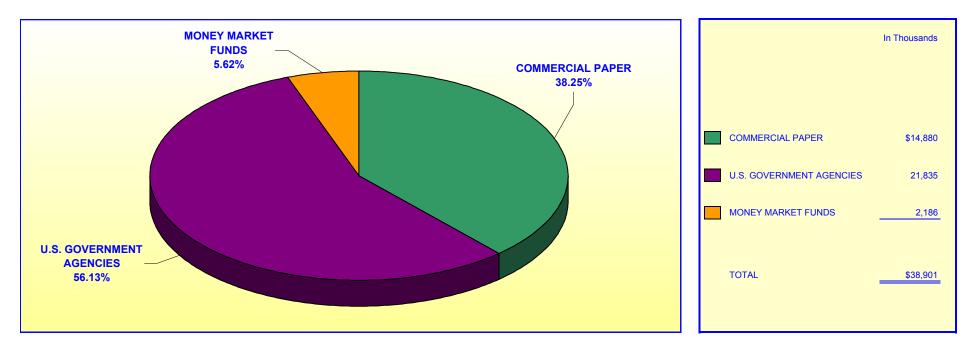
O.C. INVESTMENT POOL					
			In Thousands	%	
	Money Market Fund Money Market Fund Money Market Fund Money Market Fund Money Market Fund Extended Fund	1 TO 7 DAYS 8 TO 30 DAYS 31 TO 60 DAYS 61 TO 90 DAYS 91 TO 180 DAYS 181 TO 395 DAYS 1 TO 7 DAYS	\$328,003 909,118 411,900 159,860 188,303 172,000 0	11.45% 31.72% 14.37% 5.58% 6.57% 6.00% 0.00%	
	Extended Fund Extended Fund Extended Fund Extended Fund Extended Fund Extended Fund	8 TO 30 DAYS 31 TO 60 DAYS 61 TO 90 DAYS 91 TO 180 DAYS 181 TO 395 DAYS 14 TO 18 MONTHS	50,000 75,000 0 97,780 115,910 8,850	1.75% 2.62% 0.00% 3.41% 4.04% 0.31%	
	Extended Fund Extended Fund Extended Fund	19 TO 24 MONTHS 25 TO 30 MONTHS 31 TO 36 MONTHS TOTAL	155,650 193,550 0 \$2,865,924	5.43% 6.75% 0.00%	

Maturity Limits Are In Compliance With The Orange County Treasurer's Investment Policy Statement

JOHN WAYNE AIRPORT INVESTMENT POOL

PORTFOLIO COMPOSITION **

January 31, 2004



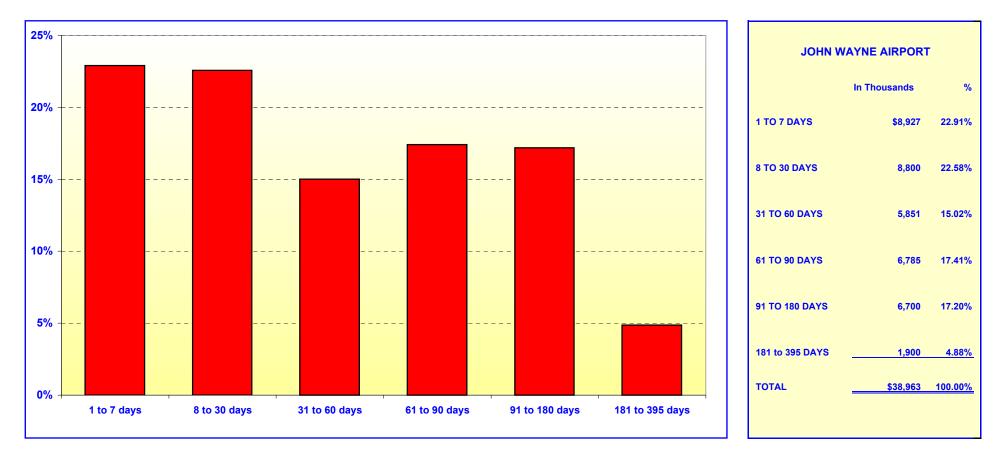
Investment Composition Is In Compliance With The Orange County Treasurer's Investment Policy Statement

** Calculated Based Upon Market Value at 1/31/04

JOHN WAYNE AIRPORT INVESTMENT POOL

MATURITIES DISTRIBUTION

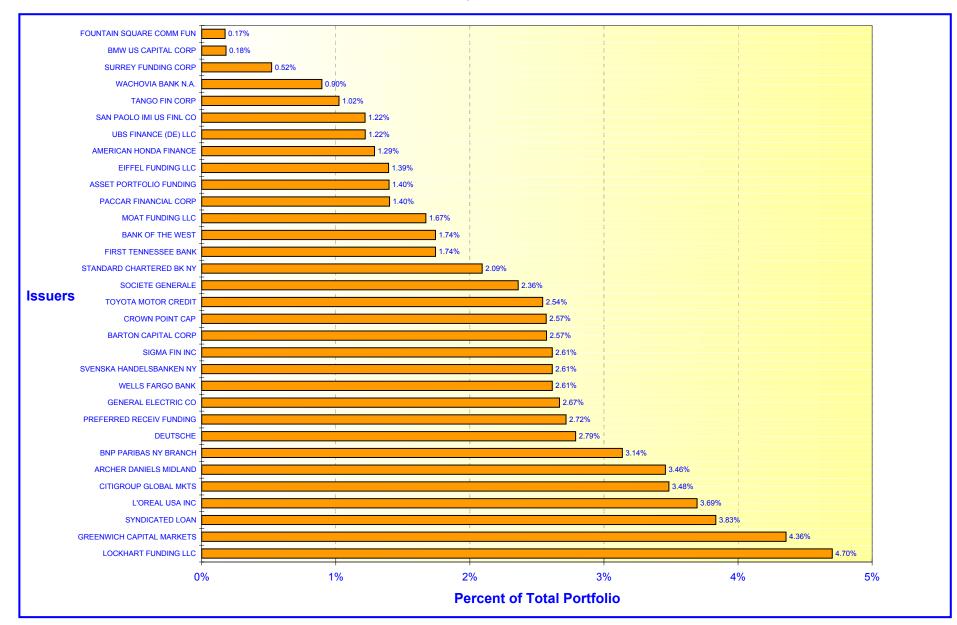
January 31, 2004



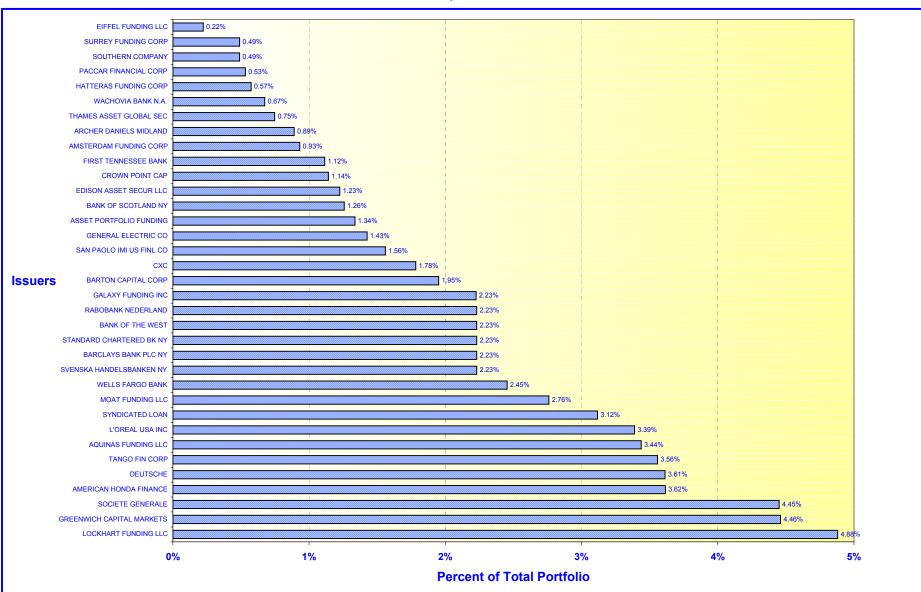
Maturity Limits Are In Compliance With The Orange County Treasurer's Investment Policy Statement

ORANGE COUNTY INVESTMENT POOL - ISSUER CONCENTRATION

January 31, 2004



EDUCATIONAL INVESTMENT POOL - ISSUER CONCENTRATION



January 31, 2004