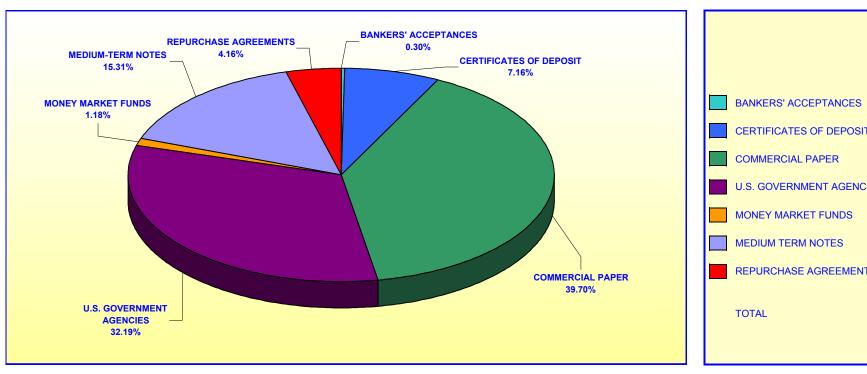
### **ORANGE COUNTY TREASURER - TAX COLLECTOR ORANGE COUNTY INVESTMENT POOL**

**PORTFOLIO COMPOSITION - COMBINED \*\*** 

March 31, 2004



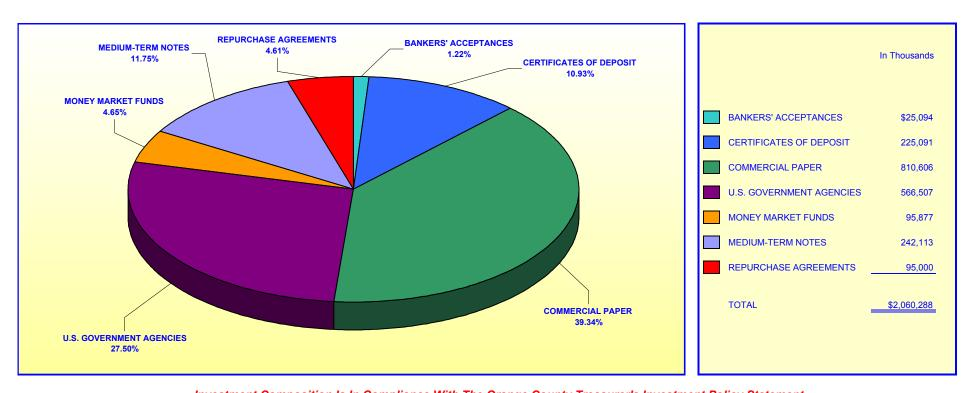
In Thousands \$8,956 **CERTIFICATES OF DEPOSIT** 215,087 1,193,371 U.S. GOVERNMENT AGENCIES 967,641 35,517 460,214 REPURCHASE AGREEMENTS 125,000 \$3,005,786

Investment Composition Is In Compliance With The Orange County Treasurer's Investment Policy Statement

\*\* Calculated Based Upon Market Value at 3/31/04

### ORANGE COUNTY TREASURER - TAX COLLECTOR ORANGE COUNTY EDUCATIONAL INVESTMENT POOL PORTFOLIO COMPOSITION \*\*

March 31, 2004



Investment Composition Is In Compliance With The Orange County Treasurer's Investment Policy Statement

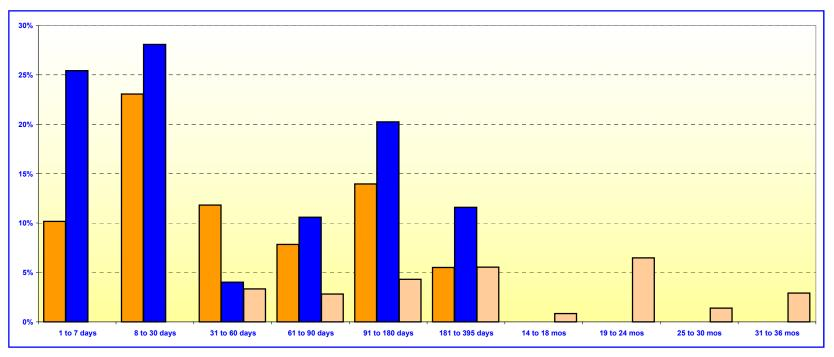
\*\* Calculated Based Upon Market Value at 3/31/04

#### ORANGE COUNTY TREASURER - TAX COLLECTOR


#### ORANGE COUNTY AND EDUCATIONAL INVESTMENT POOLS

#### **MATURITIES DISTRIBUTION**

March 31, 2004

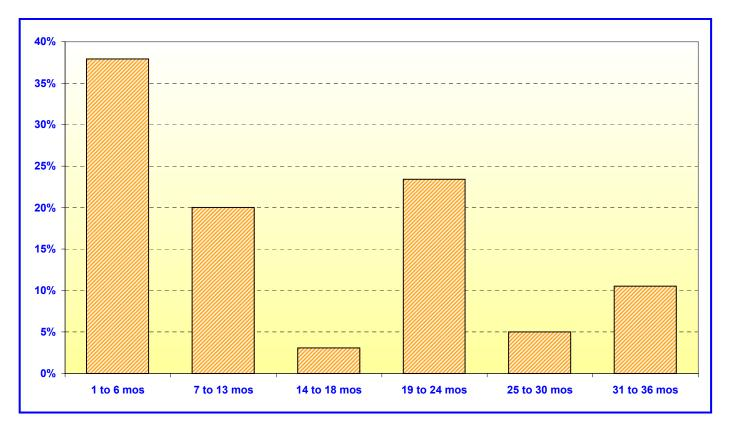


		In Thousands	9
Money Market Fund	1 TO 7 DAYS	\$305,466	10.18%
Money Market Fund	8 TO 30 DAYS	692,025	23.07%
Money Market Fund	31 TO 60 DAYS	354,339	11.81%
Money Market Fund	61 TO 90 DAYS	235,288	7.84%
Money Market Fund	91 TO 180 DAYS	419,183	13.97%
Money Market Fund	181 TO 395 DAYS	165,297	5.51%
Extended Fund	1 TO 7 DAYS	0	0.00%
Extended Fund	8 TO 30 DAYS	0	0.00%
Extended Fund	31 TO 60 DAYS	100,000	3.33%
Extended Fund	61 TO 90 DAYS	85,000	2.83%
Extended Fund	91 TO 180 DAYS	129,126	4.30%
Extended Fund	181 TO 395 DAYS	165,910	5.53%
Extended Fund	14 TO 18 MONTHS	25,700	0.86%
Extended Fund	19 TO 24 MONTHS	194,165	6.47%
Extended Fund	25 TO 30 MONTHS	41,650	1.39%
Extended Fund	31 TO 36 MONTHS	87,180	2.919
	TOTAL	\$3,000,329	100.00%



## ORANGE COUNTY TREASURER - TAX COLLECTOR ORANGE COUNTY INVESTMENT POOL - EXTENDED FUND MATURITIES DISTRIBUTION

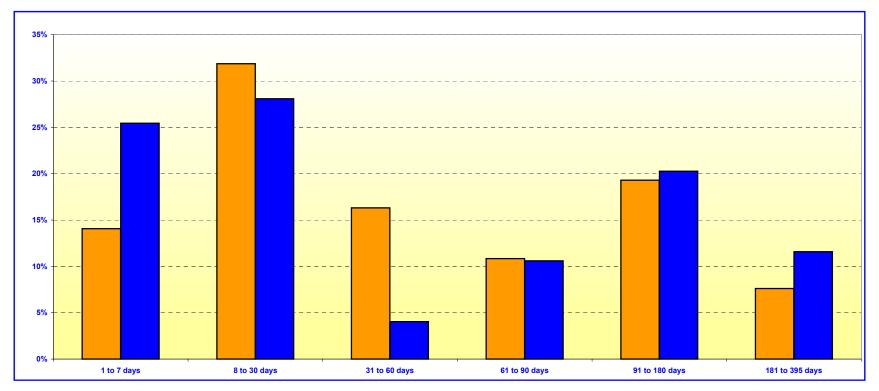
March 31, 2004



O.C. INVESTMENT POOL EXTENDED FUND				
	In Thousands	%		
1 TO 6 MOS	\$314,126	37.90%		
7 TO 13 MOS	165,910	20.02%		
14 TO 18 MOS	25,700	3.10%		
19 TO 24 MOS	194,165	23.43%		
25 TO 30 MOS	41,650	5.03%		
31 TO 36 MOS	87,180	10.52%		
TOTAL	\$828,731	100.00%		

### ORANGE COUNTY TREASURER - TAX COLLECTOR ORANGE COUNTY MONEY MARKET FUND AND EDUCATIONAL INVESTMENT POOL MATURITIES DISTRIBUTION

March 31, 2004

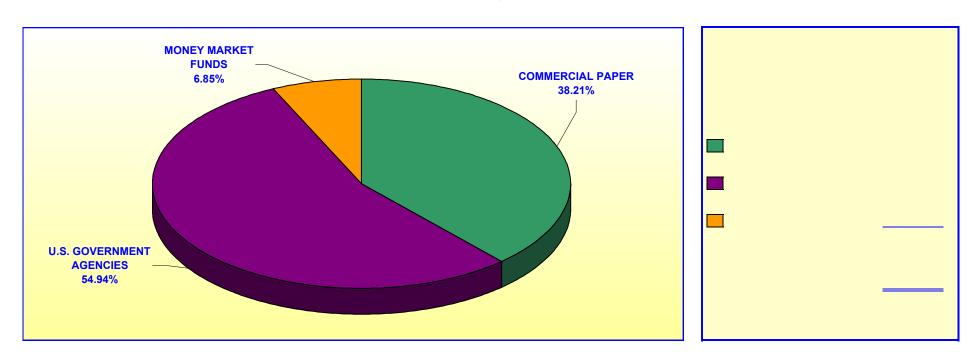


O.C. INVESTMENT POOL MONEY MARKET FUND			
	In Thousands	%	
1 TO 7 DAYS	\$305,466	14.07%	
8 TO 30 DAYS	692,025	31.87%	
31 TO 60 DAYS	354,339	16.32%	
61 TO 90 DAYS	235,288	10.83%	
91 TO 180 DAYS	419,183	19.30%	
181 TO 395 DAYS	165,297	7.61%	
TOTAL	\$2,171,598	100.00%	

O.C. EDUCATIONAL INVESTMENT POOL			
	In Thousands	%	
1 TO 7 DAYS	\$523,562	25.44%	
8 TO 30 DAYS	577,996	28.08%	
31 TO 60 DAYS	83,000	4.03%	
61 TO 90 DAYS	218,220	10.60%	
91 TO 180 DAYS	417,063	20.26%	
181 TO 395 DAYS	238,446	11.59%	
TOTAL	\$2,058,287	100.00%	

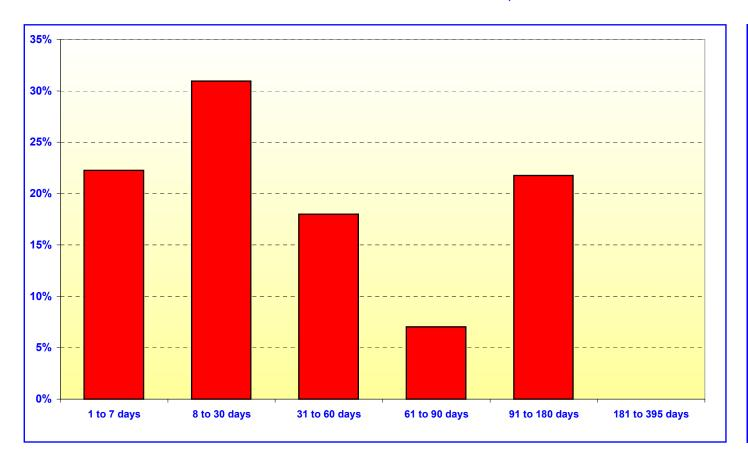
# ORANGE COUNTY TREASURER - TAX COLLECTOR JOHN WAYNE AIRPORT INVESTMENT POOL PORTFOLIO COMPOSITION \*\*

March 31, 2004



## ORANGE COUNTY TREASURER - TAX COLLECTOR JOHN WAYNE AIRPORT INVESTMENT POOL MATURITIES DISTRIBUTION

March 31, 2004

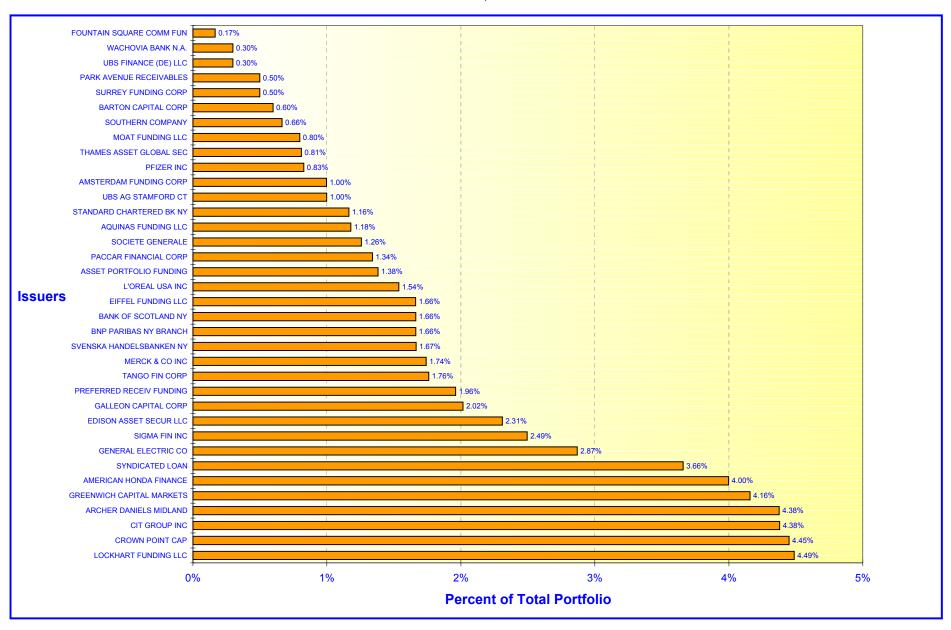


JOHN WAYNE AIRPORT			
	In Thousands	%	
1 TO 7 DAYS	\$9,818	22.26%	
8 TO 30 DAYS	13,646	30.94%	
31 TO 60 DAYS	7,938	18.00%	
61 TO 90 DAYS	3,100	7.03%	
91 TO 180 DAYS	9,600	21.77%	
181 to 395 DAYS	0	0.00%	
TOTAL	\$44,102	100.00%	

### **ORANGE COUNTY TREASURER - TAX COLLECTOR**

### ORANGE COUNTY INVESTMENT POOL - ISSUER CONCENTRATION

March 31, 2004



### **ORANGE COUNTY TREASURER - TAX COLLECTOR**

### **EDUCATIONAL INVESTMENT POOL - ISSUER CONCENTRATION**

March 31, 2004

