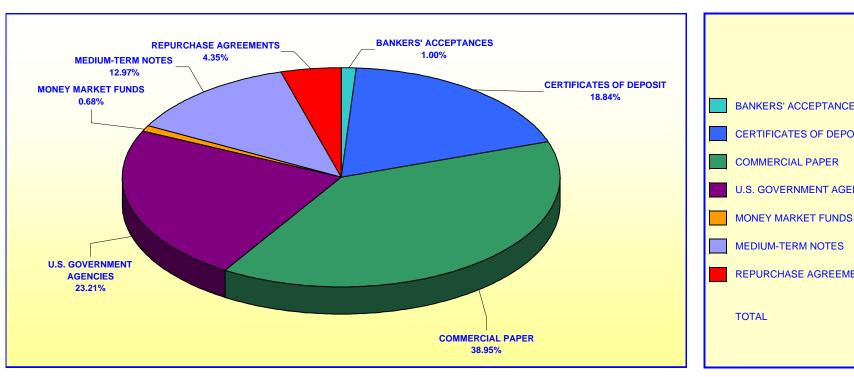

ORANGE COUNTY TREASURER - TAX COLLECTOR ORANGE COUNTY INVESTMENT POOL PORTFOLIO COMPOSITION - COMBINED **

April 30, 2004



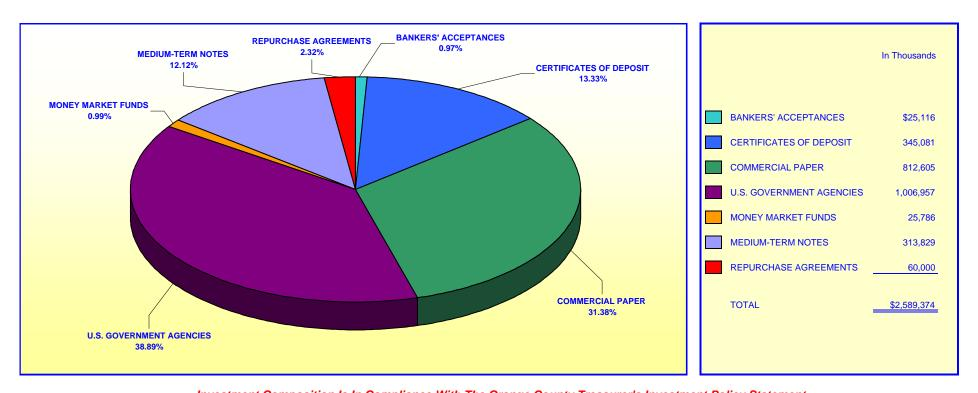


Investment Composition Is In Compliance With The Orange County Treasurer's Investment Policy Statement

** Calculated Based Upon Market Value at 04/30/04

ORANGE COUNTY TREASURER - TAX COLLECTOR ORANGE COUNTY EDUCATIONAL INVESTMENT POOL PORTFOLIO COMPOSITION - COMBINED **

April 30, 2004

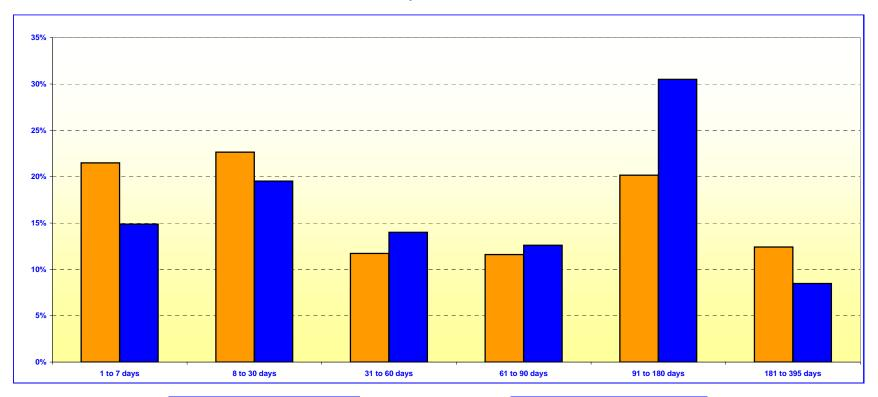


Investment Composition Is In Compliance With The Orange County Treasurer's Investment Policy Statement

** Calculated Based Upon Market Value at 04/30/04

ORANGE COUNTY TREASURER - TAX COLLECTOR ORANGE COUNTY MONEY MARKET FUND AND EDUCATIONAL MONEY MARKET FUND MATURITIES DISTRIBUTION

April 30, 2004

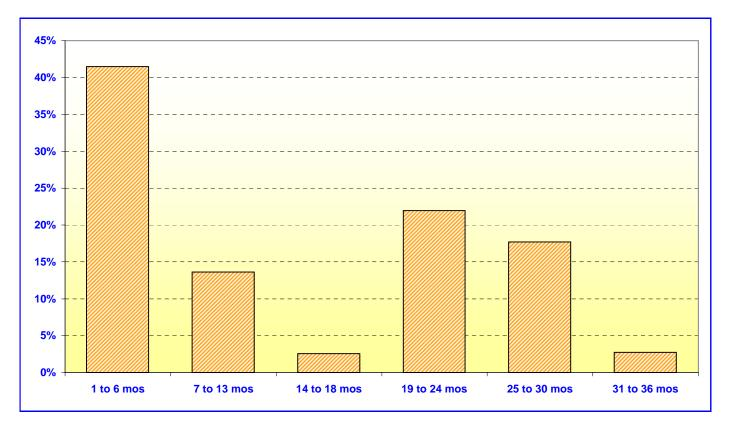


O.C. INVESTMENT POOL MONEY MARKET FUND			
	In Thousands	%	
1 TO 7 DAYS	\$523,193	21.48%	
8 TO 30 DAYS	551,292	22.64%	
31 TO 60 DAYS	285,288	11.72%	
61 TO 90 DAYS	282,603	11.60%	
91 TO 180 DAYS	490,867	20.15%	
181 TO 395 DAYS	302,297	12.41%	
TOTAL	\$2,435,540	100.00%	

O.C. EDUCATIONAL MONEY MARKET FUND			
	In Thousands	%	
1 TO 7 DAYS	\$318,786	14.88%	
8 TO 30 DAYS	418,205	19.53%	
31 TO 60 DAYS	299,820	14.00%	
61 TO 90 DAYS	270,000	12.61%	
91 TO 180 DAYS	653,285	30.50%	
181 TO 395 DAYS	181,575	8.48%	
TOTAL	\$2,141,671	100.00%	

ORANGE COUNTY TREASURER - TAX COLLECTOR ORANGE COUNTY INVESTMENT POOL - EXTENDED FUND MATURITIES DISTRIBUTION

April 30, 2004

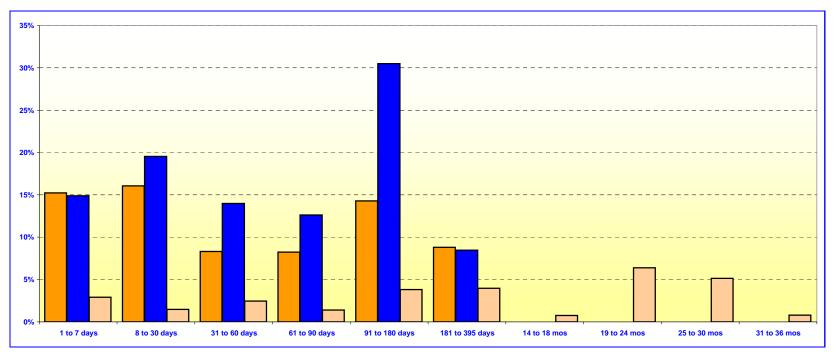


O.C. INVESTMENT POOL EXTENDED FUND			
	In Thousands	%	
1 TO 6 MOS	\$414,126	41.47%	
7 TO 13 MOS	135,910	13.61%	
14 TO 18 MOS	25,700	2.57%	
19 TO 24 MOS	219,165	21.94%	
25 TO 30 MOS	176,650	17.69%	
31 TO 36 MOS	27,180	2.72%	
TOTAL	\$998,731	100.00%	

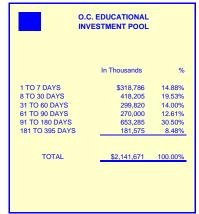
ORANGE COUNTY TREASURER - TAX COLLECTOR ORANGE COUNTY AND EDUCATIONAL INVESTMENT POOLS

MATURITIES DISTRIBUTION

April 30, 2004



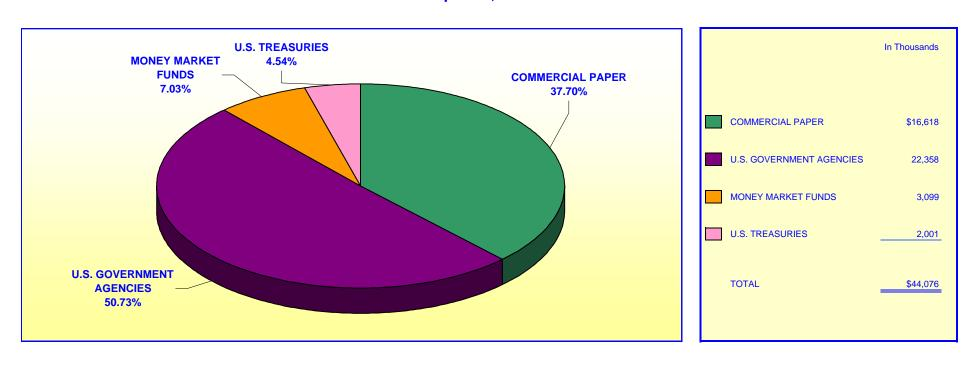
		In Thousands	9/
Money Market Fund	1 TO 7 DAYS	\$523,193	15.23%
Money Market Fund	8 TO 30 DAYS	551,292	16.05%
Money Market Fund	31 TO 60 DAYS	285,288	8.31%
Money Market Fund	61 TO 90 DAYS	282,603	8.23%
Money Market Fund	91 TO 180 DAYS	490,867	14.29%
Money Market Fund	181 TO 395 DAYS	302,297	8.80%
Extended Fund	1 TO 7 DAYS	100,000	2.91%
Extended Fund	8 TO 30 DAYS	50,000	1.46%
Extended Fund	31 TO 60 DAYS	85,000	2.48%
Extended Fund	61 TO 90 DAYS	47,780	1.39%
Extended Fund	91 TO 180 DAYS	131,346	3.82%
Extended Fund	181 TO 395 DAYS	135,910	3.96%
Extended Fund	14 TO 18 MONTHS	25,700	0.75%
Extended Fund	19 TO 24 MONTHS	219,165	6.38%
Extended Fund	25 TO 30 MONTHS	176,650	5.15%
Extended Fund	31 TO 36 MONTHS	27,180	0.79%



ORANGE COUNTY TREASURER - TAX COLLECTOR JOHN WAYNE AIRPORT INVESTMENT POOL

PORTFOLIO COMPOSITION **

April 30, 2004

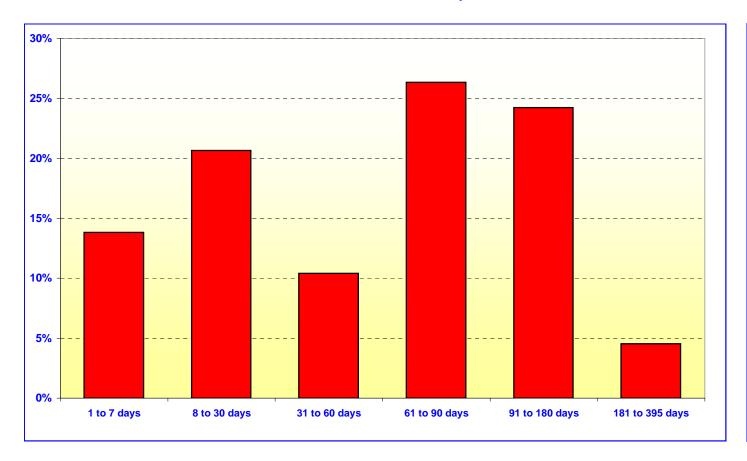


Investment Composition Is In Compliance With The Orange County Treasurer's Investment Policy Statement

** Calculated Based Upon Market Value at 04/30/04

ORANGE COUNTY TREASURER - TAX COLLECTOR JOHN WAYNE AIRPORT INVESTMENT POOL MATURITIES DISTRIBUTION

April 30, 2004

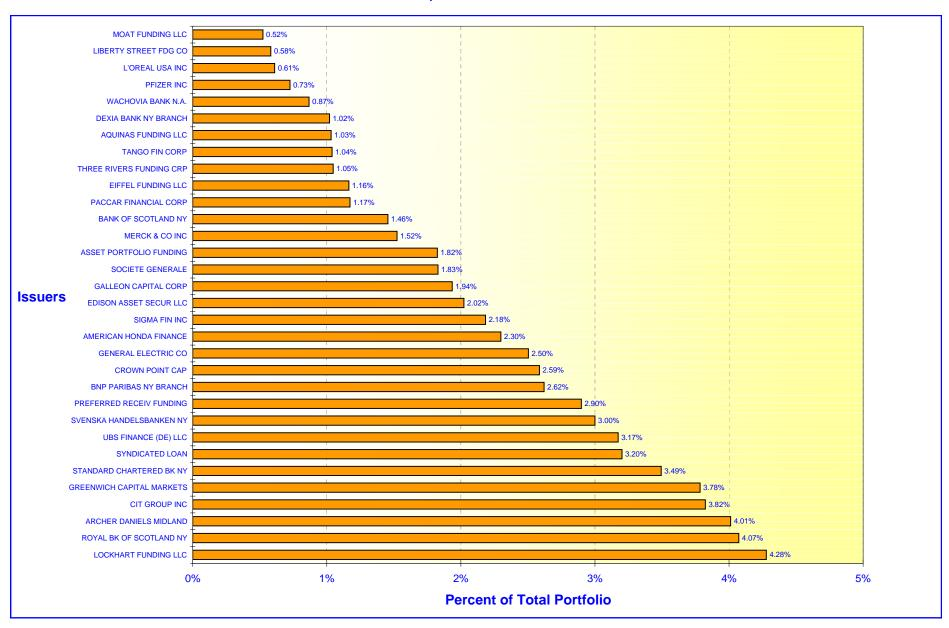


JOHN WAYNE AIRPORT			
	In Thousands	%	
1 TO 7 DAYS	\$6,099	13.81%	
8 TO 30 DAYS	9,119	20.66%	
31 TO 60 DAYS	4,600	10.42%	
61 TO 90 DAYS	11,635	26.35%	
91 TO 180 DAYS	10,700	24.23%	
181 to 395 DAYS	2,000	4.53%	
TOTAL	\$44,153	100.00%	

ORANGE COUNTY TREASURER - TAX COLLECTOR

ORANGE COUNTY INVESTMENT POOL - ISSUER CONCENTRATION

April 30, 2004



ORANGE COUNTY TREASURER - TAX COLLECTOR

EDUCATIONAL INVESTMENT POOL - ISSUER CONCENTRATION

April 30, 2004

