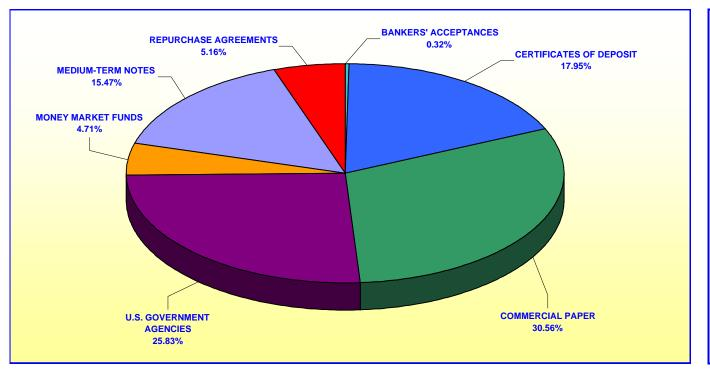
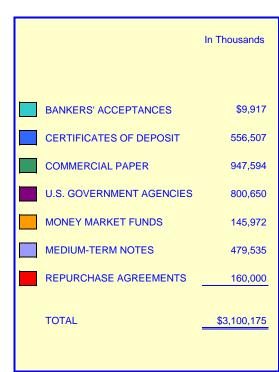
# ORANGE COUNTY TREASURER - TAX COLLECTOR ORANGE COUNTY INVESTMENT POOL PORTFOLIO COMPOSITION - COMBINED \*\*

**December 31, 2004** 



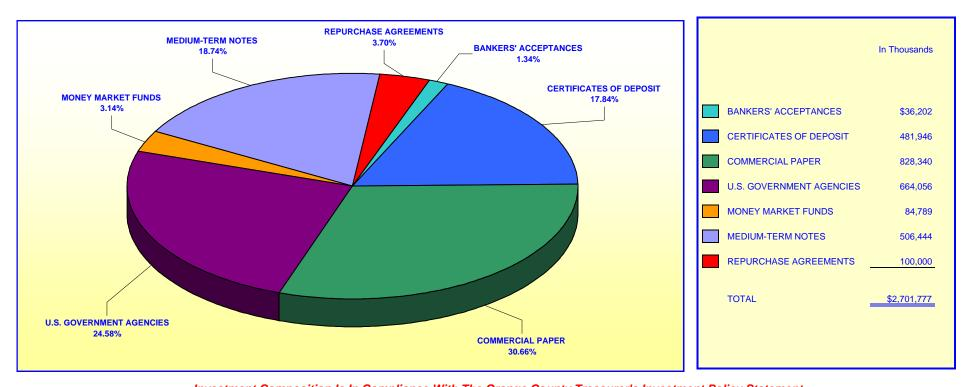


Investment Composition Is In Compliance With The Orange County Treasurer's Investment Policy Statement

\*\* Calculated Based Upon Market Value at 12/31/2004

### ORANGE COUNTY TREASURER - TAX COLLECTOR ORANGE COUNTY EDUCATIONAL INVESTMENT POOL PORTFOLIO COMPOSITION - COMBINED \*\*

**December 31, 2004** 

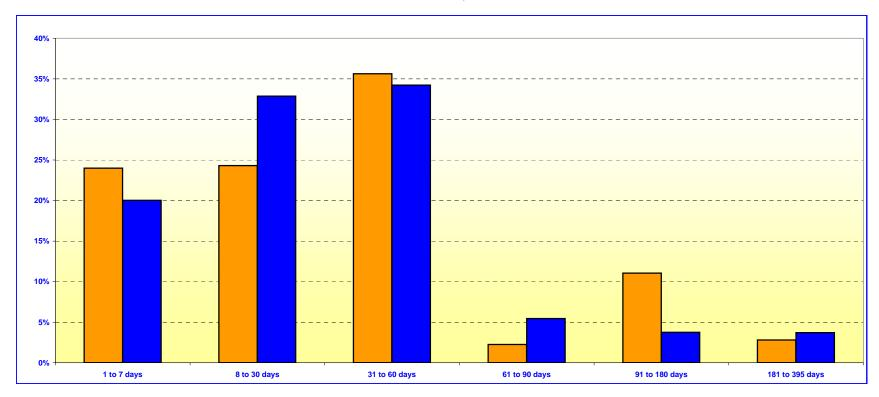


Investment Composition Is In Compliance With The Orange County Treasurer's Investment Policy Statement

\*\* Calculated Based Upon Market Value at 12/31/2004

### ORANGE COUNTY TREASURER - TAX COLLECTOR ORANGE COUNTY MONEY MARKET FUND AND EDUCATIONAL MONEY MARKET FUND MATURITIES DISTRIBUTION

**December 31, 2004** 

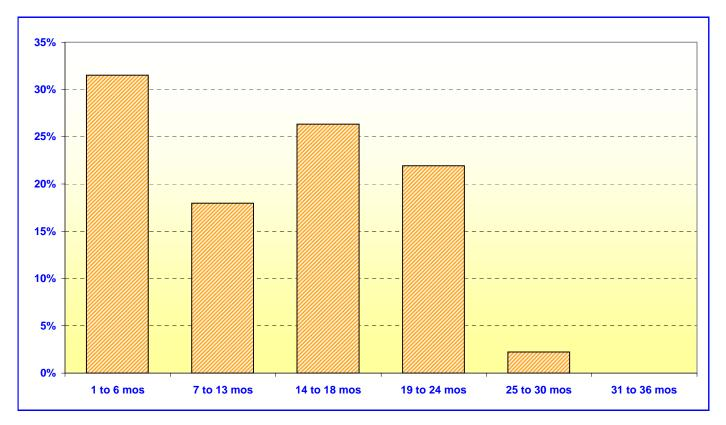


O.C. INVESTMENT POOL MONEY MARKET FUND				
	In Thousands	%		
1 TO 7 DAYS	\$562,805	23.98%		
8 TO 30 DAYS	570,368	24.30%		
31 TO 60 DAYS	836,077	35.62%		
61 TO 90 DAYS	53,000	2.26%		
91 TO 180 DAYS	259,250	11.05%		
181 TO 395 DAYS	65,542	2.79%		
TOTAL	\$2,347,042	100.00%		

O.C. EDUCATIONAL MONEY MARKET FUND		
	In Thousands	%
1 TO 7 DAYS	\$452,186	20.03%
8 TO 30 DAYS	741,990	32.86%
31 TO 60 DAYS	772,616	34.21%
61 TO 90 DAYS	123,100	5.45%
91 TO 180 DAYS	84,500	3.74%
181 TO 395 DAYS	83,700	3.71%
TOTAL	\$2,258,092	100.00%

## ORANGE COUNTY TREASURER - TAX COLLECTOR ORANGE COUNTY INVESTMENT POOL - EXTENDED FUND MATURITIES DISTRIBUTION

**December 31, 2004** 

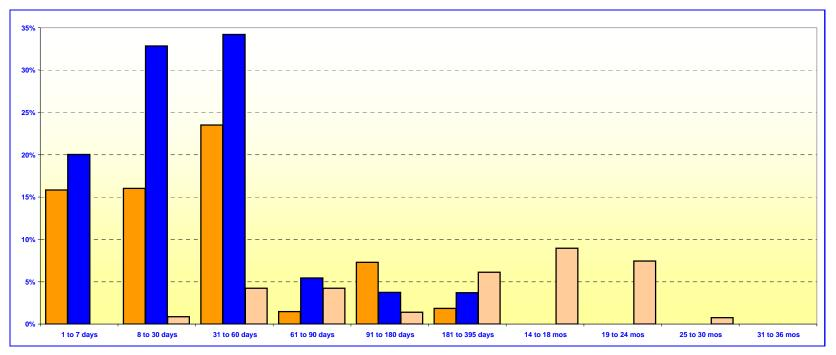


	/ESTMENT POO ENDED FUND	DL
	In Thousands	%
1 TO 6 MOS	\$381,000	31.51%
7 TO 13 MOS	217,293	17.97%
14 TO 18 MOS	318,550	26.35%
19 TO 24 MOS	265,000	21.92%
25 TO 30 MOS	27,180	2.25%
31 TO 36 MOS	0	0.00%
TOTAL	\$1,209,023	100.00%

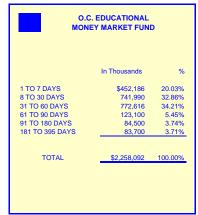
### ORANGE COUNTY AND EDUCATIONAL INVESTMENT POOLS

### **MATURITIES DISTRIBUTION**

**December 31, 2004** 



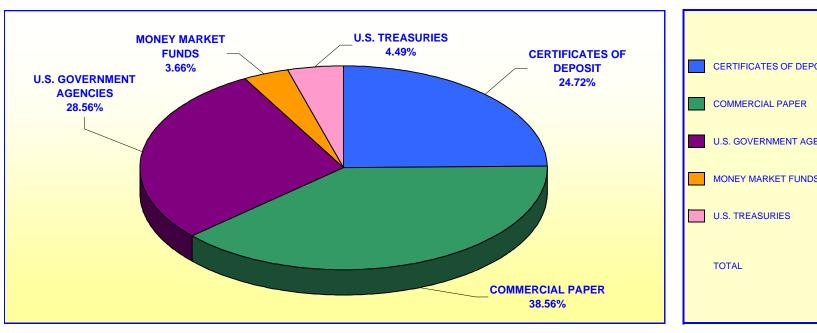
		In Thousands	%
Money Market Fund	1 TO 7 DAYS	\$562,805	15.83%
Money Market Fund	8 TO 30 DAYS	570,368	16.04%
Money Market Fund	31 TO 60 DAYS	836,077	23.51%
Money Market Fund	61 TO 90 DAYS	53,000	1.49%
Money Market Fund	91 TO 180 DAYS	259,250	7.29%
Money Market Fund	181 TO 395 DAYS	65,542	1.84%
Extended Fund	1 TO 7 DAYS	0	0.00%
Extended Fund	8 TO 30 DAYS	31,000	0.87%
Extended Fund	31 TO 60 DAYS	150,000	4.22%
Extended Fund	61 TO 90 DAYS	150,000	4.22%
Extended Fund	91 TO 180 DAYS	50,000	1.41%
Extended Fund	181 TO 395 DAYS	217,293	6.11%
Extended Fund	14 TO 18 MONTHS	318,550	8.96%
Extended Fund	19 TO 24 MONTHS	265,000	7.45%
Extended Fund	25 TO 30 MONTHS	27,180	0.76%
Extended Fund	31 TO 36 MONTHS	0	0.00%



### JOHN WAYNE AIRPORT INVESTMENT POOL

### **PORTFOLIO COMPOSITION \*\***

**December 31, 2004** 



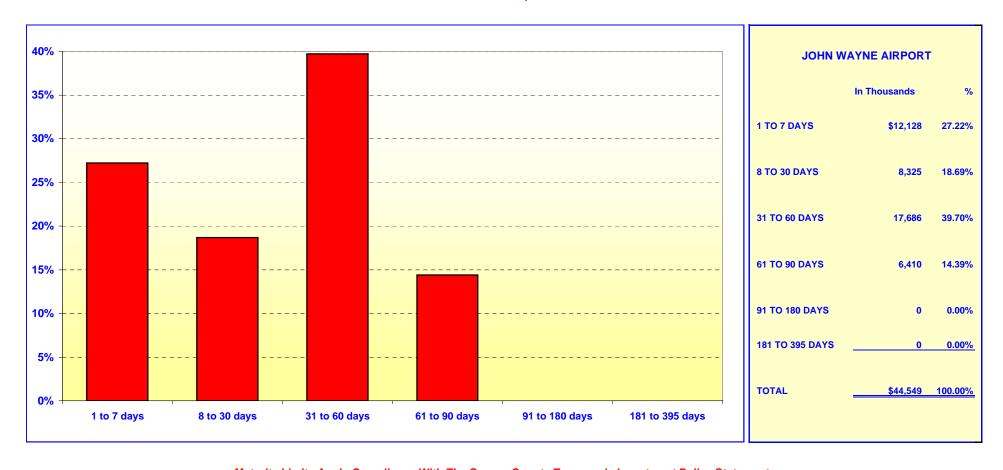


Investment Composition Is In Compliance With The Orange County Treasurer's Investment Policy Statement

\*\* Calculated Based Upon Market Value at 12/31/2004

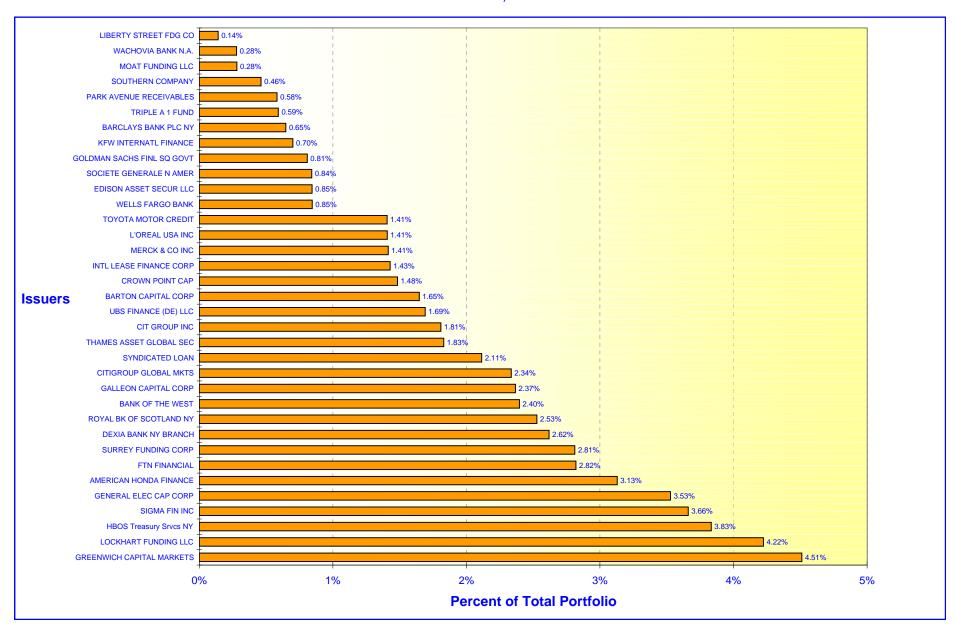
### ORANGE COUNTY TREASURER - TAX COLLECTOR JOHN WAYNE AIRPORT INVESTMENT POOL MATURITIES DISTRIBUTION

**December 31, 2004** 



### ORANGE COUNTY INVESTMENT POOL - ISSUER CONCENTRATION

December 31, 2004



### **EDUCATIONAL INVESTMENT POOL - ISSUER CONCENTRATION**

December 31, 2004

